

Replacement parts list 500cm³ models

B50T Victor 500 Trail
B50SS Gold Star 500 Street Scrambler
B50SS Gold Star 500 Street Scrambler
(Home and General Export)
B50MX Victor 500 Moto-Cross

Commencing JG.00101 B50T
Engine and JG.00101 B50SS
Frame numbers JG.00101 B50MX

This parts list also covers 1971 models and supersedes publication 00-5721

Issued by
B.S.A. Motor Cycles Limited
Spares Department,
Montgomery Street,
Birmingham B11 1DZ.
Telephone: 021 - 772 0559/0537
Telegrams: "Selmoto" Birmingham

B.S.A. Motor Cycles Limited
Registered Office and Works:
Armoury Road, Birmingham B11 2PX.
Telephone: 021 - 772 . 2381. Telex: 33315
Telegrams and Cables:
"Selmoto" Birmingham

1972 Publication Ref. 00-5732

Printed in England by B.S.A. Press











01527 454158 sales@classicbikeshop.co.uk www.classicbikeshop.co.uk

Classic Motorcycle Parts for BSA, Triumph, Norton, AMC, Matchless and More.

Spares include Exhausts, Silencers, British and Custom Seats, Brake and Wheel Components, Lucas Equipment, Cafe Racer Parts, Engine and Frame Parts and thousands more items.



Classic Bike Shop Ltd is a long established business with its roots dating back to the 1950's. Based in Redditch Worcestershire. We provide an online mail order service supplying classic motorcycle parts directly to customers both locally and worldwide. We have an extensive range of classic bike parts and spares for Triumph, BSA, Norton, AMC, Matchless models and other vintage bikes. We also have a section on the website for cafe racers, bobbers and custom bikes if you are looking for something a little different to get that unique look.



























PARTS INQUIRY FORM

If we do not have the parts you are looking for on our website please Email your inquiry form to sales@classicbikeshop.co.uk (Please note we will try our very best to get back to you as soon as we can, but some inquiries may take longer then others.)

	Customer Information
Name:	
Phone Number:	
Email:	

Part Number	Description	Qty

Please Note!

Replacement parts or accessories must be of B.S.A. origin or as approved by B.S.A. Motor Cycles Ltd.

In this respect your attention is drawn to the Terms and Conditions of B.S.A. Guarantee.

Lock No.	Key No.	Lock No.	Key No.	Lock No.	Key No
EJR 1	19-5151	EJR 18	19–5168	EJR 35	19-5185
EJR 2	19-5152	EJR 19	19–5169	EJR 36	19-5186
EJR 3	19-5153	EJR 20	19-5170	EJR 37	19-5187
EJR 4	19-5154	EJR 21	19-5171	EJR 38	19 -5188
EJR 5	19-5155	EJR 22	19–5172	EJR 39	19-5189
EJR 6	19–5156	EJR 23	19-5173	EJR 40	19-5190
EJR 7	19-5157	EJR 24	19-5174	EJR 41	19-5191
EJR 8	19-5158	EJR 25	19-5175	EJR 42	19-5192
EJR 9	19-5159	EJR 26	19–5176	EJR 43	19-5193
EJR 10	19-5160	EJR 27	19–5177	EJR 44	19-519-
EJR 11	19–5161	EJR 28	19-5178	EJR 45	19519:
EJR 12	19-5162	EJR 29	19-5179	EJR 46	19-5196
EJR 13	19-5163	EJR 30	19–5180	EJR 47	19–5197
EJR 14	19-5164	EJR 31	19-5181	EJR 48	19-5198
EJR 15	19-5165	EJR 32	19-5182	EJR 49	19-5199
EJR 16	19-5166	EJR 33	19-5183	EJR 50	19-5200
EJR 17	19-5167	EJR 34	19-5184	1 - 1 - 1 - 1 - 1 - 1 - 1 - 1 - 1 - 1 -	

MODEL ABBREVIATIONS

T = TRAIL

SS = STREET SCRAMBLER

H = STREET SCRAMBLER — HOME AND GENERAL EXPORT

MX = MOTO-CROSS

SUFFIX NUMBERS TO BE USED TO IDENTIFY VARYING FINISHES

When ordering components with varying finishes, please state finish required by adding the appropriate suffix to part number.

EXAMPLE:-

Fuel tank (B50MX) Polished aluminium, White centre stripe, Flambordeaux side stripes 83-2721/314

FUEL TANK

Polished a	ıluminium,	Whit	e centre	stripe,	Flam	bordeaux	side	stripes	 	 	/314
Hi-violet			53.00	2.2		* *	**		 00000	 ••	/315
CHARRE											

MUDGUARDS

Rear, Hi-vi	olet	*:*	(X)(X)	***	# W	 			 	 /315
Chrome		• •	* *	**		 	• •	19	 	/003

SIDECOVERS

White		 • •		• •	(*0*)		• •	 	 0.000	/305
Hi-violet	• •	 ***	202	50.00	***	*396	**	 	 	/315

FRONT BRAKE PLATE

Black instrument finish	 	 		 	 (12) (1)	/306

OTHER PARTS

Chrome .		 		 	 *****	***	 	 	/003
Diack .		 	••	 0.50.50	 	(*O*)	 	 	/007
Silver shee	n	 		 					

PRICES

No price code is given in this list. For prices please refer to the latest edition of the Master Price List.

Details of thread form and size are quoted after description of nuts, bolts, screws, studs and washers. Such as: 14-7006 Socket screw ($\frac{1}{4}$ " UN.C. $\times 1$ ") = $\frac{1}{4}$ " diameter unified coarse thread, 1" long under head.

Vital components, which are manufactured from a special material, are indicated by a sign and the British Standard symbol for the material is quoted at the foot of the page.

ABBREVIATIONS — SCREW THREADS

B.A. = British Association

B.S.C. = British Standard Cycle

B.S.F. = British Standard Fine

W.F. = Whitworth Form

UN.F. = Unified Fine

UN.C. = Unified Coarse

UN.S. = Unified Special

BRAKES (LOCKHEED)

AUTOMOTIVE PRODUCTS CO. LIMITED, P.O. BOX 14, SOUTHAM ROAD, BANBURY, OXFORDSHIRE.

CARBURETTERS

AMAL LIMITED, HOLDFORD ROAD, WITTON, BIRMINGHAM 6.

CHAINS

RENOLDS CHAINS LIMITED, WYTHENSHAWE, MANCHESTER.

ELECTRICAL EQUIPMENT

J. LUCAS LIMITED, GREAT HAMPTON STREET, BIRMINGHAM 18.

REAR SUSPENSION UNITS

GIRLING LIMITED, BIRMINGHAM ROAD, WEST BROMWICH, STAFFORDSHIRE.

SPARKING PLUGS

CHAMPION SPARKING PLUG CO. LIMITED, FELTHAM, MIDDLESEX.

SPEEDOMETERS

SMITH'S INDUSTRIES LIMITED. MOTOR ACCESSORY DIVISION, 50 OXGATE LANE, LONDON N.W.2.

TYRES

DUNLOP COMPANY LIMITED, FORT DUNLOP, BIRMINGHAM 24.

ASSEMBLIES COMPLETE

Spares No.	Description
00-7009	LOCTITE PLASTIC GASKET (10 bottle trade pack).
00-7007	B.S.A. LOCTITE (10 tube trade pack)
00-3174	GASKET SET — DECARBONISING.
00-3316	GASKET SET — FULL OVERHAUL.
71-1863	ENGINE UNIT, LESS CARBURETTER AND EXHAUST SYSTEM (Trail).
71-2237	ENGINE UNIT, LESS CARBURETTER AND EXHAUST SYSTEM (Moto-Cross).
71-2234	ENGINE UNIT, LESS CARBURETTER AND EXHAUST SYSTEM (Street Scrambler)
71-1870	CRANKCASE COMPLETE WITH FIXED FITTINGS.
71-3001	OIL PUMP COMPLETE.
71-1675	FLYWHEEL AND CONNECTING ROD ASSEMBLY.
71-2586	CONNECTING ROD AND BIG-END ASSEMBLY.
57-4302	CLUTCH ASSEMBLY COMPLETE.
83-3996	FRAME COMPLETE (Trail and Street Scrambler).
83-2984	FRAME COMPLETE (Moto-Cross).
97-4335	FRONT FORK COMPLETE (Trail and Street Scrambler).
97 4336	FRONT FORK COMPLETE (Moto-Cross).
37-3791	FRONT WHEEL LESS BRAKE (Trail and Moto-Cross) 6" brake.
37–3735	FRONT WHEEL LESS BRAKE (Street Scrambler) 8" brake.
37-3792	FRONT WHEEL WITH BRAKE (Trail and Moto-Cross) 6" brake.
37-3793	FRONT HUB WITH SPINDLE AND BEARINGS (Trail and Moto-Cross) 6" brake.
37 3848	FRONT HUB WITH SPINDLE AND BEARINGS (Street Scrambler) 8" brake.
37-3958	REAR WHEEL LESS BRAKE (Trail).
37 3959	REAR WHEEL LESS BRAKE (Moto-Cross).
37-3957	REAR WHEEL LESS BRAKE (Street Scrambler).
37-3780	REAR WHEEL WITH BRAKE (Trail).
37-3960	REAR WHEEL WITH BRAKE (Moto-Cross).
37-3991	REAR WHEEL WITH BRAKE (Street Scrambler).
373908	REAR HUB WITH SPINDLE AND BEARING (Moto-Cross).
37-3907	REAR HUB WITH SPINDLE AND BEARINGS (Trail and Street Scrambler).
00-5220	TACHOMETER KIT.
19-2429	CARBURETTER COMPLETE (Moto-Cross).
19-2430	CARBURETTER COMPLETE (Trail and Street Scrambler).

PISTON CHART

PISTON COMPLETE

Model	Compression Ratio	Standard	−½ mm.	1 mm.
T SS H MX	10 ; 1	71–2745	71–2749	71–2751

PISTON RINGS (STANDARD)

Model	COMPRESSION (2)	SCRAPER	SCRAPER
	Taper	Upper Segment	Lower Segment
T SS H MX	71–2152	71–2155	71–2167

PISTON RINGS $(+\frac{1}{2}$ mm.)

Model	COMPRESSION (2)	SCRAPER	SCRAPER
	Taper	Upper Segment	Lower Segment
T SS H MX	71–2153	71–2156	71–2168

PISTON RINGS (+1 mm.)

Model	COMPRESSION (2)	SCRAPER	SCRAPER
	Taper	Upper Segment	Lower Segment
T SS H MX	71–2154	71–2157	71–2169

CARBURETTER

Model	Spares No.	Makers No.	Main Jet	Throttle Slide	Needle Jet	Needle Position
T SS H	19–2430	R930/62	200	31/2	·106	1
MX	19-2429	R932/18	250	3	· 106	2

INDEX

			Page
	ASSEMBLIES COMPLETE		5
Plate 1	CYLINDER HEAD — EXHAUST PIPE	S PW	8 - 9
Plate 2	CYLINDER — CRANKSHAFT	• •	10 - 11
Plate 3	CRANKCASE	505	12 - 15
Plate 4	OIL PUMP — SUMP — GEARBOX SPROCKET	c ex	16 - 17
Plate 5	GEAR CLUSTER	27 ¥1.4	18 - 91
Plate 6	GEARCHANGE MECHANISM		20 - 21
Plate 7	KICKSTART — GEARCHANGE		22 - 25
Plate 8	CLUTCH — PRIMARY COVER	· • • •	26 - 27
Plate 9	FRAME — BATTERY CARRIER — TOOL TRAY — ENGINE SHIELI	D	28 - 31
Plate 10	SWINGING ARM — REAR SUSPENSION — CHAINGUARD	F 100	32 - 33
Plate 11	REAR BRAKE CONTROL — FOOTREST — SILENCER		34 - 37
Plate 12	AIR FILTER — SIDECOVERS — OIL PIPES		38 - 39
Plate 13	FRONT FORKS	. x.x	40 - 43
Plate 14	FRONT WHEEL (6" Brake)	e ex	44 - 45
Plate 15	FRONT WHEEL (8" Brake)		46 - 47
Plate 16	REAR WHEEL CHAIN GUIDE		48 - 51
Plate 17	MUDGUARDS — HANDRAIL		52 - 55
Plate 18	FUEL TANK — TWINSEAT — CONTROLS		56 - 61
Plate 19	ELECTRICAL EQUIPMENT	****	62 - 69
Plate 20	CARBURETTER	•()	70 - 71
Plate 21	TOOLS — ACCESSORIES		72 - 73

Plate 1

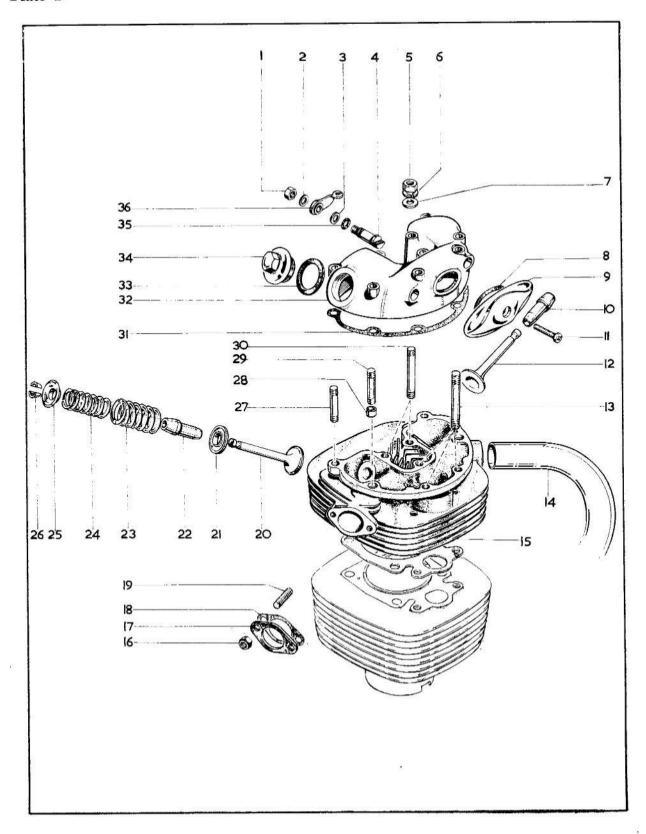
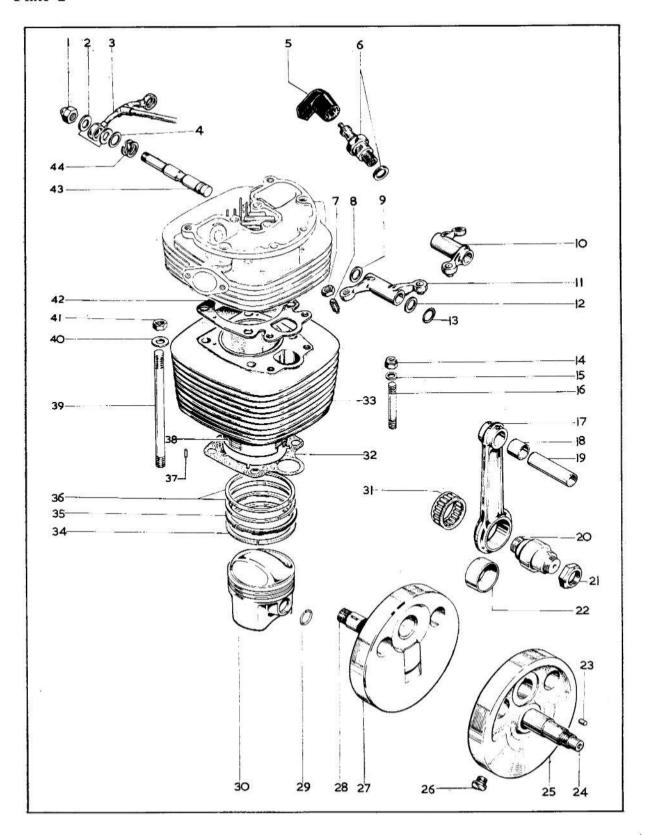


Plate 1

${\bf CYLINDER\ HEAD-EXHAUST\ PIPE}$

Model	Key No.	Spares No.	Description	Per Se
T SS H	1	02-0443	Nut — valve lifter (¼" B.S.C.)	1
T SS H	2	02-0525	Washer — valve lifter, inner $(.255'' \times .500'' \times .048'')$	1
T SS H	3	15-5155	Washer — valve lifter, outer $(.328'' \times .505'' \times .048'')$	1
T SS H	4	40-0417	Spindle — exhaust valve lifter	1
ΓSS H MX	5	14-0302	Nut — rocker box $(\frac{5}{16}"$ UN.F.)	7
ΓSS Η ΜΧ	5	14-0402	Nut — rocker box, beneath head steady bracket	2
SS H MX	6	60-2428	Spring washer rocker box nut	9
SS H MX	. 7	60-2330	Washer — rocker box nut $(.333'' \times .625'' \times .040'')$	9
SS H MX	8	71-1429	Gasket — rocker inspection cover	1
SS H MX	9	40-0208	Cover — push rod inspection	i
SS H MX		71 -1627	Valve guide — exhaust	1
SS H MX		40-0309	Screw — push rod inspection cover $(2B.A. \times 1\frac{3}{8})$	1
SS H MX		71-1736		1
SSHMX		21-2135	Exhaust valve Stud — cylinder head $(\frac{5}{16}" \text{ UN.c./UN.f.} \times 3\frac{1}{16}")$	3
SS	14	71-2177	Exhaust pipe complete	1
Н	14	71-3148	Exhaust pipe complete (low level)	1
MX		71-2899		i
SS H MX		71-1732		
SS H MX		14 -1302	Nut garburgetter fixing (5 " 131 5)	2
MX		71 2592	WT - f - 12 1 1 1	
SS H	17	70-7821	"Tufaal" washaa aashaastaa isiat	
SS H	18	71-1421	Cooleat	•
MX		71-2593	Contract to the first term of the contract term of	
SS H	19	14–1619	C 1 1/5 "	-
SS H MX		71-1735	Tita	
SS H MX		68-0931		I
SS H MX		71–1626		2
SS H MX		65-2494	Valve guide — inlet	1
SS H MX		65-2495	Valve spring — outer	2
SS H MX		71–1165	College value against to a	2
SS H MX		71-1166	Collar — valve spring, top	2
SSHMX		21-2133	5. 1 1. 1 1. 1. 5. "	4
SS H MX		71-1989		2
SS H MX			Dowel — cylinder head	2
SSHMX		21-2134	Stud — cylinder head $\binom{5}{16}$ " UN.C./UN.F. $\times 2\frac{13}{16}$ ")	2
SSHMX		21-2092 71-1623	Stud — rocker box $\binom{5}{16}$ " UN.C./UN.F. $\times 3\frac{1}{4}$ ")	2
SS H MX		71–1623	Gasket — rocker box	1
SS H MX			Rocker box	1
		40-0969	Washer — valve inspection cap	2
SSHMX		40-0968	Cap — valve insepection	2
SSH	35	68-0289	"O" ring — valve lifter spindle	1
SSH	36	71-2938	Lever — exhaust valve lifter	1

Plate 2



CYLINDER — CRANKSHAFT

Model	Key No.	Spares No.	Description	Per Set
T SS H M	X 1	40-0162	Nut — rocker spindle (domed § B.S.C.)	2
T SS H M	X 2	40-0159	Copper washer — oil feed union	. 2
T SS H M	X 3	41-0807	Rocker oil feed pipe	. 1
T SS H M	X 4	40-0159	Copper washer — oil feed union	. 2
T SS H M	X 5	19-7641	Spark plug cover — Champion WC200	. 1
T SS H	6	19-7616	Spark plug — Champion N4	. 1
M.	X 6	19-7606	Spark plug — Champion N3	. 1
T SS H M	Κ 7	24-0563	Nut — rocker adjusting screw (5 B.S.C.)	. 2
T SS H M	8	68-0155	Screw — rocker adjusting $(\frac{5}{16}"$ B.S.C.)	. 2
T SS H M	Κ 9	40-0157	Thrust washer — rocker spindle	. 2
T SS H M	K 10	40-0296	Rocker complete — exhaust	. 1
T SS H M	K 11	40-0292	Rocker complete — inlet	. 1
T SS H M	K 12	40-0158	Thrust washer — rocker spindle	2
T SS H M	K 13	40-0148	"O" ring rocker spindle	. 2
T SS H M	X 14	. 14-0302	Nut — cylinder barrel stud ($\frac{5}{16}$ " UN.F.)	•
T SS H M	X 15	76-0012	Washer — cylinder barrel stud ($\cdot 328'' \times \cdot 563'' \times \cdot 093''$)	. 2
T SS H M	X 16	21-2034	Stud — cylinder barrel $(\frac{5}{16}" \text{ UN.C./UN.F.} \times 3\frac{1}{8}")$. 2
T SS H M	X 17	71-1635	Connecting rod complete	. 1
T SS H M		66-0492	Bush — connecting rod small-end	
T SS H M		71-2747	Gudgeon pin	
T SS H M		71-1616	Crankpin	
T SS H M		41-0588	Nut — crankpin	2
T SS H M		71-1199	Bush — connecting rod big-end	
T SS H M		41-0551	Peg — crankpin location	
T SS H M		71-1681	Engine shaft — right	
T SS H M		71-1677	Flywheel complete — right	
T SS H M		71-1678	Flywheel plug	
T SS H M		71-1676	Flywheel complete — left	
T SS H M		71-1632	Engine shaft — left	•
T SS H M		71-2970	Circlip gudgeon pin locating	2
T SS H M		71-2745*	Piston complete (standard)	
T SS H M		70-7850	Needle roller — big-end bearing	Y .
T SS H M		71-1624	Gasket — cylinder liner	
SS H M		71-1219	Cylinder barrel complete	46
SS H M		71-2167*	Piston ring — scraper, lower segment (standard)	1
r ss H M		71-2155*	Distancian comment (standard)	
T SS H M		71-2152*	Distance in a constant of the design of the	2
T SS H M	37	71-2549	Pag gulindan linan	1
T SS H M	38	71-1218	Linas adjudas hamal	ុ
T SS H M		21-2033	Student Lindon band and bound Golina	1
T SS H M		41-0639	W1 120"	4
T SS H M		14-0304	N	4
T SS H M		71–1625		•
T SS H M		40-0294	Deales as in the false and automat	•
T SS H M		40-0294	Control of the contro	2
T SS H M		71–1675 71–2586	Flywheel and connecting rod assembly Connecting rod and crankpin assembly	

*See page 6 for piston details

Plate 3

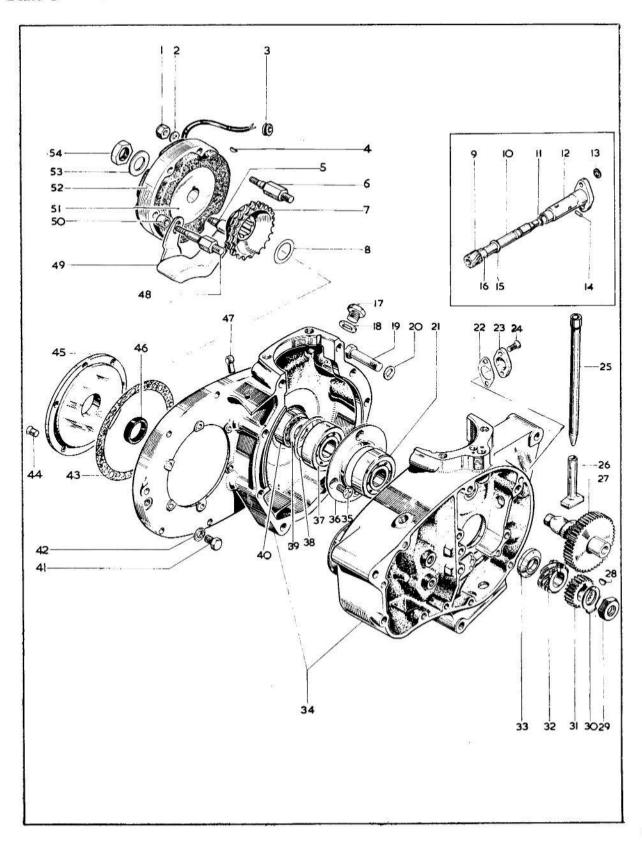


Plate 3

CRANKCASE

Model	Key No.	Spares No.	Descrip	otion					Per Set
T SS H N	1X 1	14-1901	Nut — stator fixing (‡" UN.F.)						3
T SS H N	1X 2	02-0525	Washer — stator fixing (· 255" × ·	500"×	.048")				3
T SS H M	1X 3	40-0705	Grommet — alternator lead	201		**	6 00		1
T SS H M	1X 4	41-0673	Key — alternator rotor			20.00	**		1
T SS H M	1X 5	21-1896	Stud — stator fixing, bottom				5.5		1
T SS H M	1X 6	21-1895	Stud - stator fixing, front						1
T SS H M	1X 7	71-1634	Engine sprocket - 28 teeth						1
T SS H M	1X 8	71~1630	Shim (·015") engine sprocket		range .				as reqd.
T SS H M	1X 8	71-1629	Shim (·030") — engine sprocket	***				٠,	
T SS H M	1X	71-5231*	Tachometer drive assembly comp	lete	200.000		334760		1
T SS H M	1X 9	70-9382	Gear — tachometer drive shaft						1
T SS H M	1X 10	71-3233	Tachometer drive shaft	1.21	190000	**	S(*S(*)		1
T SS H M	1X 11	70-9430	"O" ring — drive shaft					(X.)*	1
T SS H M	IX 12	71-3232	Housing — tachometer drive shaf			**	***		1
T SS H M	IX 13	24-0036	Sealing washer drive shaft						1
T SS H M	1X 14	70-9431	Pin drive shaft locating				••		t
T SS H M	IX 15	70-9383	Thrust washer — drive shaft	22	**************************************	262			1
T SS H M	IX 16	70-9429	Pin — drive gear retaining	10.00		202		10 G	1
T SS H M	IX 17	21-1872	Plug — timing aperture	£19£					1
T SS H M	IX 18	70-8896	Washer - timing aperture plug		**				1
T SS H M	IX 19	14-6219	Bolt - crankcase $(\frac{5}{16}"$ UN.C. $\times 1\frac{1}{2}"$	')	***				3
T SS H M	X 20	02 0923	Washer — crankcase bolt (-317")						3
T SS H M	IX 21	24 0724	Bearing - roller, right (Hoffmani	E			10.00	***	1
T SS H M	IX 22	71-1422	Gasket — tachometer drive						1
T SS H M	X 23	70-9384	Plate — tachometer drive cover						1
T SS H M	X 24	40-0242*	Screw — tachometer drive (2B.A.)	< 27/64					2
ГSS Н М	X 25	71-1620	Push rod inlet and exhaust	New York		272	12 1804		2
r ss н м	X 26	71-2513	Tappet - inlet and exhaust			3770040		2.2	2
r ss h	27	71-1680	Camshaft complete		x	10.00	1.1	600	1
M	X 27	71-2567	Camshaft complete	2000		2.6		**	i
r ss h m	X 28	41-0560	Key — crankshaft pinion	10.000 10.000	to to				1
r ss h m	X 29	21-2039	Nut — crankshaft, right (§" UN.F.				***		i
ΓSS H M	X 30	40-0455	Lockwasher — crankshaft nut						î
ΓSS H M		41-0569	Pinion — crankshaft						i
r ss h m		41-0567	Oil pump drive crankshaft			• •		•	î
r ss H M		41-0565	Distance piece — oil pump drive					• •	1

^{*}See page 5 for tachometer kit complete.

†Special material: 25—EN8R.

Plate 3—continued

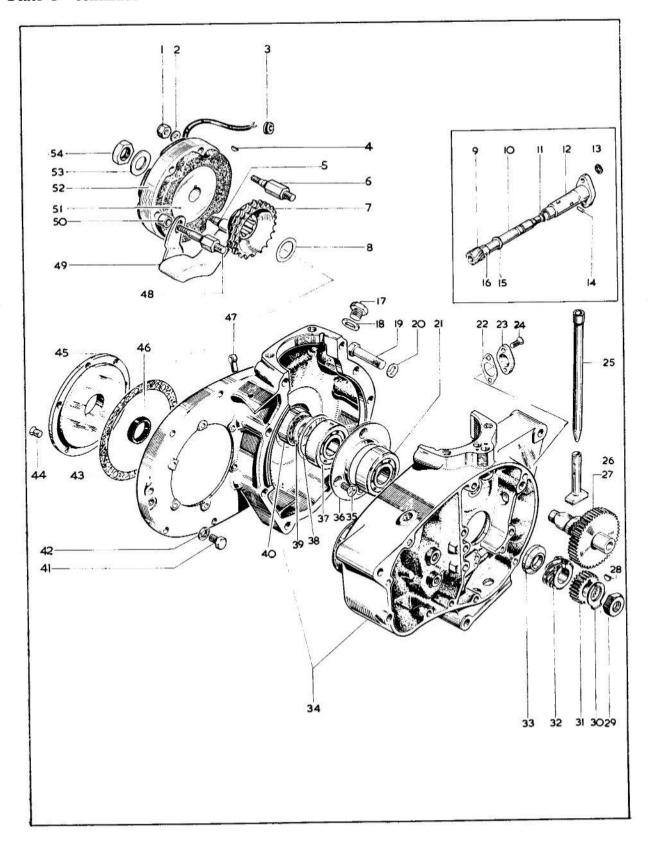


Plate 3—continued

CRANKCASE

Model	Key No.	Spares No.	Description				Per Se
SS H M	34	71–1870	Crankcase complete with fixed fittings			· · ·	1
T SS H M	X 35	14-6502	Screw — bearing retaining ring $(\frac{1}{4}" \text{ UN.C.} \times \frac{1}{2}")$				4
T SS H M	X 36	71-2649	Retaining ring - left, crankcase bearing				1
T SS H M	K 37	24-0724	Bearing - roller, left, inner (Hoffmann R325L)	ĺ			1
T SS H M	X 38	71-2650	Distance piece left, crankcase bearings, oute	r races			1
T SS H M	X 39	71-1631	Distance piece - left, crankcase bearings, inne	r races			1
T SS H M	X 40	65-5883	Bearing — ball, left, outer (Hoffmann LS9)				1
r ss H M	41	14-6102	Bolt — chain oiler blanking (¼" UN.C. × §")				1
r ss h m	42	66-7518	Fibre washer — chain oiler blanking				1
T SS H M	43	71-1419	Gasket primary chaincase backplate				1
T SS H M	44	40-0246	Screw primary chaincase backplate (2B.A. ×	5-")			6
r ss h my	45	70-3789	Backplate — primary chaincase		.,		1
r ss h my	46	40-0243	Oil seal — primary chaincase backplate				1
MX	47	40-9190	Clip — alternator lead	(90)007			1
r ss h my	48	21-1894	Stud — stator fixing, rear	**	**		1
r ss h my	49	41-0143	Primary chain tensioner	***	***		1
r ss h	50	41-0146	Distance piece — chain tensioner	***			1
MX	50	71 2923	Distance piece — chain tensioner				1
SS H MX	51	19-8019	Alternator rotor (Lucas 54213901)				1
r ss h	52	19-1262	Alternator stator (Lucas 47205)				l
MX	52	19-1259	Alternator stator (Lucas 47226)				1
SS H MX	53	71-1731	Lockwasher — rotor fixing	* *			1
SS H MX	54	21 2066	Nut rotor fixing (5" UN.F.)				1
		60-3921**	Bolt — Tachometer drive fixing		14/24/		2
		60-2426**	Spring Washer — Tachometer drive fixing bolt		* *		2

Plate 4

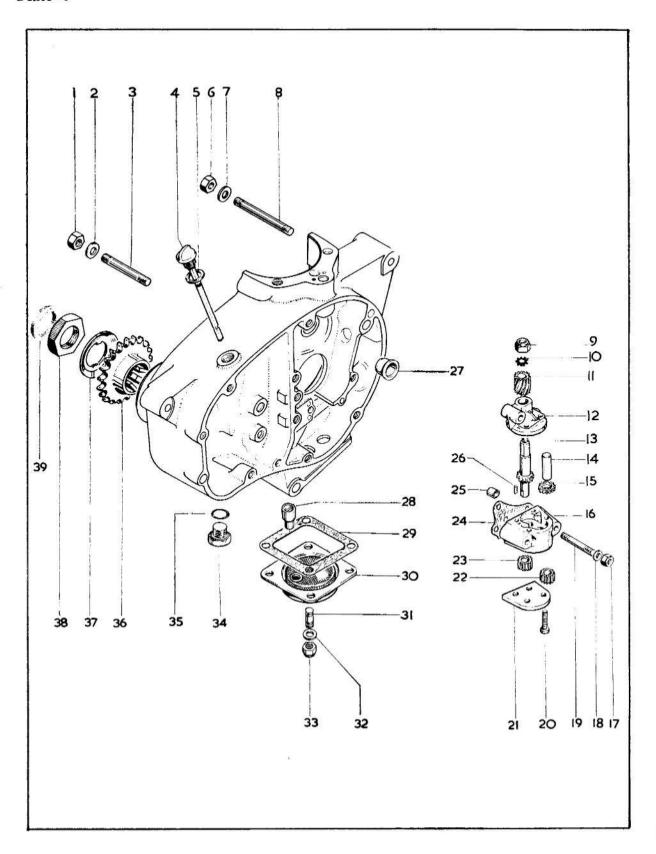


Plate 4
OIL PUMP — SUMP — GEARBOX SPROCKET

Model	Key No.	Spares No.	Description	Per Se
T SS H MX		14-0302	Nut — crankcase stud (5 "UN.F.)	
T SS H MX		02-0923	Washer — crankcase stud (.317" ~ .625" ~ .064")	
T SS H MX		21-1890	Stud — crankcase rear (5," IN F (IN C) 2 11")	
T SS H MX	4	40-1033	Gearbox dipstick	
T SS H MX	5	57-0948	W 1	
T SS H MX	6	14-0302	Nut — crankcase stud (5" UN E)	
T SS H MX	7	02-0923	Washer — crankcase stud (-317" > .625" > .064")	
T SS H MX	8	21-2042	Stud crankcase top	•
T SS H MX	9	14-1301	Nut — oil nump drive gear fixing	
T SS H MX	10	29-0541	Washer — oil pump drive gear fixing	
T SS H MX	11	41-0603	Driving gear — oil nump	
T SS H MX	12	71-2119	Spindle housing — oil nump	
T SS H MX	13	71-2123	Driving spindle — oil nump	
T SS H MX	14	71-1147	Spindle — oil nump driven gears	
ΓSS H MX	15	71-2121	Gear — oil nump feed, driven	
T SS H MX	16	71-3001	Oil pump complete	ı
ΓSS H MX	17	14-1901	Nut — oil nump fixing (1" ros to)	
SS H MX	18	68-0938	Washer — oil nump fixing (.266" × .625" × .056")	
SS H MX	19	21-0597	Stud oil numm fiving (1" 1	
SS H MX	19	14-1606	Mild — oil numn fiving (1" ros n lens - 12")	2
SS H MX	20	41-0609	Screw oil nump cover plote (3 " no a set 5 ")	1
SS H MX	21	67-1391	Cover plate — oil pump	4
SS H MX	22	71-2124	Scavenge year oil nump driven	1
SS H MX	23	71-2122	Scavenge gear - oil pump deiving	1
SS H MX		71 -2115	Gasket oil numm	1
SS H MX		41-0706	Dowel oil nump locating	1
SS H MX		71-1148	Dowel — oil pump locating	2
SS H MX		70-8315	Bush — camshaft, at crankcase	2
SS H MX		71-2771	Sacrana - I.	1
SS H MX		71-1424	Gasket scavenge cover	1
SS H MX		71-2933	Sump filter	1
SS H MX		14-1401		1
SS H MX		02-0525	Stud — scavenge cover fixing (\frac{1}{4}" UN.F./UN.C. \times 1")	4
SS H MX	1040-400	14-1901	Washer — scavenge cover fixing (·255"×·500"×·048")	4
SS H MX	Service Co.	21-2111	Nut — scavenge cover fixing (\frac{1}{2}" UN.F.)	4
SS H MX		60-3530	Drain plug — gearbox	1
		41-3094	"O" ring drain plug	1
SS H		41-3092	Gearbox sprocket — 15 teeth	1
MX		57-4306	Gearbox sprocket — 17 teeth	1
SS H MX		40-3121	Gearbox sprocket — 14 teeth	1
SS H MX		40-3121 40-3051	Lockwasher — gearbox sprocket	1
SS H MX		90–6074	Nut — gearbox sprocket $(1\frac{3}{10}" \times 20 \text{ t.p.i W.f.})$.	1
SS II MIA	37	0-0074	Felt washer gearbox sprocket	1

Plate 5

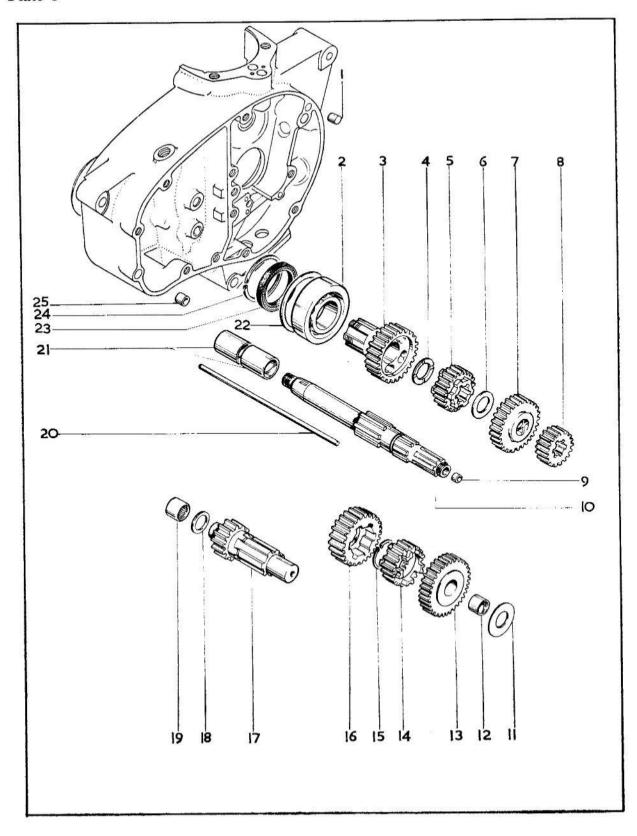


Plate 5

GEAR CLUSTER

Model	Key N	lo. Spares No	Description		17	Per Set
T SS H MX	1	40-0394	Dowel — inner cover locating, front			2
T SS H MX	2	29-3857	Bearing — Hoffmann 130			1
T SS H MX	2	29-3857	Bearing - gearbox mainshaft, left (Hoffmann 130)	303	. ,	1
ΓSS H MX	3	57-3872	Gear mainshaft top (22 teeth)			1
T SS H MX	4	40-3020	Thrust washer (·093—·094")	***	8	as reqd
T SS H MX	4	40-3126	Thrust washer (·098—·099")	203	8	as reqd
T SS H MX	4	40-3127	Thrust washer (·103 ·104")	**	8	as reqd
T SS H MX	5	57-3876	Gear — mainshaft second (21 teeth)			1
T SS H MX	6	40-3019	Thrust washer (.075—.076")		8	as reqd
T SS H MX	6	40-3119	Thrust washer (·070—·071")	٠.	8	as reqd
T SS H MX	6	40-3120	Thrust washer (.080—.081")		8	as reqd
T SS H MX	7	41-3063	Gear — mainshaft third (24 teeth)			1
T SS H	8	41-3089	Gear — mainshaft first (16 teeth)	444		1
MX	8	41-3065	Gear — mainshaft first (18 teeth)			1
T SS H MX	9	40-3007	Bush — mainshaft, clutch pushrod	100 x		1
T SS H MX	10	57-4344	Mainshaft complete	*61	200	1
T SS H MX	11	40-3258	Shim - layshaft first gear	***	**	1
T SS H MX	12	40-3262	Bush — layshaft first gear		0.6	I
T SS H	13	57-3874	Gear — layshaft first (27 teeth)			1
MX	13	41-3073	Gear — layshaft first (25 teeth)			1
ΓSS H MX	14	57-3877	Gear layshaft third (19 teeth)			1
r ss h mx	15	41-3078	Circlip — layshaft second gear			1
I SS H MX	16	41 3070	Gear — layshaft second (22 teeth)			1
гss н мх	17	41-3068	Layshaft with top gear (14 teeth)	**	**	1
гss н мх	18	41-3074	Thrust washer (.083—.085")	**	а	s reqd
r ss h mx	18	41-3072	Thrust washer (.078—.080")		0	is reqd
ΓSS H MX	19	40-3292	Bearing - needle roller, layshaft (Torrington B108)		2.2	1
r ss h mx	20	40-3265	Clutch push rod			1
ΓSS H MX	21	41-3045	Bush — mainshaft top gear			2
SS H MX	22	71-1271	Shield — left gearbox bearing			1
SS H MX	23	41-3054	Oil seal — gearbox			1
SS H MX	24	70-6026	Circlip — gearbox oil seal			1
SS H MX	25	71-2547	Dowel — inner cover locating, rear			1

Plate 6

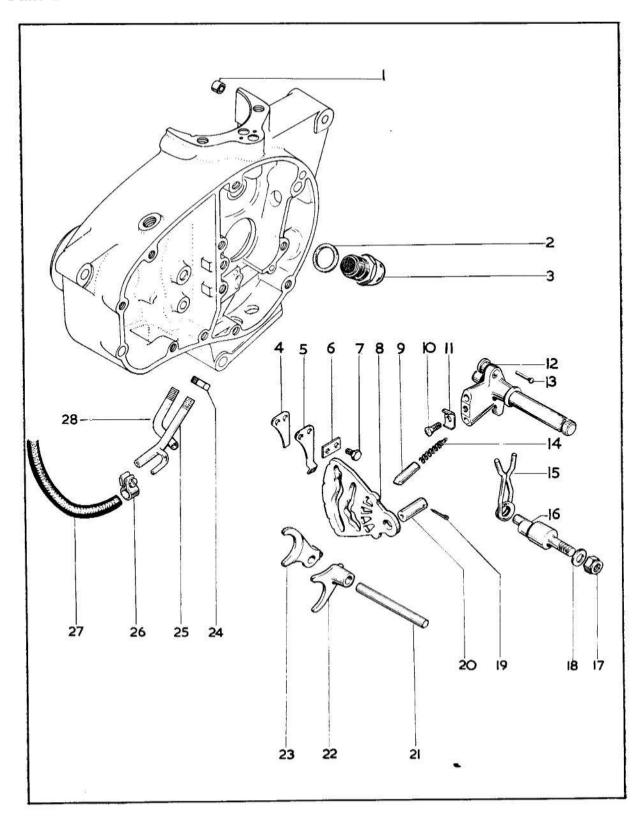


Plate 6

GEARCHANGE MECHANISM

Model	Key No.	Spares No.	Descripti	on					Per Set
T SS H MX	1	67–1236	Dowel crankcase locating .				••		1
T SS H MX	2	70-1670	Fibre washer — pressure release va	lve		* *	••	• •	1
T SS H MX	3	71-2370	Pressure release valve complete .		• •		• •	••	1
T SS H MX		40-3043	Spring plate	•	••	• •	••	**	1
T SS H MX	5	40-3042	Spring — camplate locating				00×	• •	1
T SS H MX	6	40-3045	Lockplate — camplate spring			945 <u>4</u>	***	**	1
T SS H MX	7	40-3044	Screw — camplate spring (2B.A. × §	")		\$ \(\)	* *	(* . * . ·	2
T SS H MX	8	57-3850	Camplate gearchange				• •	• •	1
T SS H MX	9	40-3193	Plunger — gearchange quadrant			3.00	5 0 ↑	••	2
T SS H MX	10	40-3323	Screw plunger retaining plate (5	B.A. X	$\frac{5}{16}''$)	(#.c#)	• •		1
T SS H MX	(11	40-3194	Retaining plate — quadrant plunge	ers			• •		1
T SS H MX	12	40-3321	Gearchange quadrant complete	• •		• •	• •		1
T SS H MX	13	40-3059	Rivet plunger spring			• •		K180	2
T SS H MX	(14	40-3155	Plunger spring		• •	• •		*:*	2
T SS H MX	15	40-3061	Gearchange return spring	• •	**	**	100	* *	1
T SS H MX	(16	57-4454	, then or be in	• •			• •	*3*	1
T SS H MX	(17	14-1302	Locknut - footchange return spri	ng an	chor (5 " UN	I.F.)	* *	1
T SS H MX	(18	60-2330	Washer - return spring anchor					• •	1
T SS H MX	(19	60-2724	Split pin — camplate spindle locat	ing ($\frac{3}{12}$ " $\times 1$	")			1
T SS H MX	C 20	40-3291	Spindle — camplate	• •		• •			22 6
T SS H M	K 21	40-3032	Spindle — selector forks	**		• •		**	1
T SS H M	X 22	40-3033	Selector fork — layshaft		• •			***	1
T SS H M	X 23	57-3854	Selector fork - mainshaft				200		1
T SS H M	X 24	21-2117	Nut - oil feed and return pipes				4.74	39.60	2
T SS H M	X 25	71-2656	Oil return pipe			(#/#X		9.6	1
T SS H M	X 26	62-0263	Clamp - rocker feed pipe	XX	es.	* *	80.5	25.25	1
T SS H M	X 27	40-1037	Rocker oil feed pipe	3.3	*:*	59-46	*0*		1
T SS H M		71-2658	Oil feed pipe	4.4	* *	0.5		• •	1

Plate 7

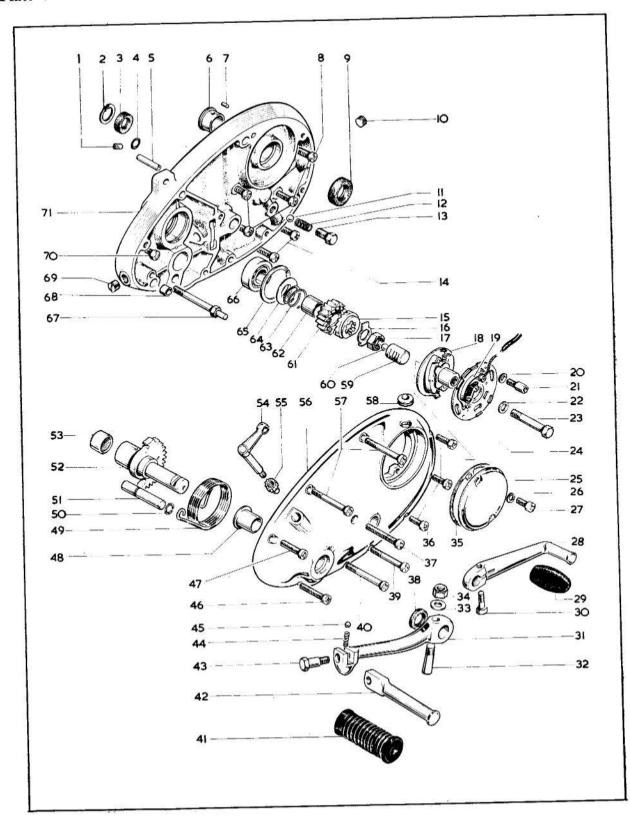


Plate 7

KICKSTART — GEARCHANGE

Model	Key No.	Spares No.	Description	Per Set
T SS H MX	1	53-3049	Plug — mainshaft oil feed	1
T SS H MX	2	40-0862	Circlip — crankshaft oil seal	1
T SS H MX	3	40-0977	Oil seal — crankshaft	1
T SS H MX	4	68-0289	"O" ring inner cover	1
T SS H MX	5	75-0257	Breather pipe inner cover	1
T SS H MX	6	40-0222	Bush — camshaft, at inner cover	1
T SS H MX	7	40-0028	Peg — camshaft bush locating	1
T SS H MX	8	14-6610	Screw — inner cover to crankcase $(\frac{1}{4}" \text{ UN.c.} \times 1\frac{1}{2}")$	4
T SS H MX	9	40-0679	Oil seal — camshaft	1
T SS H MX	10	70-9526	Sealing plug	1
T SS H MX	11	60-2364	Ball — non-return valve (1")	1
T SS H MX	. 12	40-0385	Spring — non-return valve	1
T SS H MX	13	21 2044	Plug — non-return valve	1
T SS H MX	14	14-6606	Screw — inner cover, bottom $(\frac{1}{4}" \text{ UN.C.} \times \frac{3}{4}")$	2
T SS H MX	15	57-4339	Kickstart ratchet	1
T SS H MX	16	57-4343	Lockwasher — kickstart ratchet nut	1
T SS H MX	17	76-0271	Nut — kickstart ratchet	1
T SS H	18	19-1922	Auto-advance unit — 15° range (Lucas 54419653)	1
MX	18	19-1906	Auto-advance unit — 5° range (Lucas 54419652)	1
T SS H MX	19	19-1849	Contact set (Lucas 54419827)	1
T SS H MX	20	40-0682	Washer contact breaker plate fixing (-182" < -375" < -064")	2
T SS H MX	21	40-0683	Pillar bolt — contact breaker plate fixing	2
T SS H MX	22	68-0331	Washer — auto-advance unit fixing	1
гss н мх	23	14-0208	Bolt — auto-advance unit fixing (\frac{1}{4}" UN.F. \times 2\frac{1}{4}")	1
T SS H MX	24	19-1852	Contact breaker plate complete (Lucas 54419645)	1
r ss h mx	25	70-8737	Cover — contact breaker complete	1
r ss h mx	26	54-0042	Fibre washer — contact breaker cover	2
r ss h mx	27	70-7354	Screw — contact breaker cover fixing (2B.A. × 1½")	2
r ss h mx	28	40-3073	Gearchange pedal	1
r ss h mx	29	89-3208	Rubber — gearchange pedal	1
r ss h mx	30	21-5403	Bolt — gearchange pedal $(\frac{1}{4}$ " B.S.C. $\times \frac{3}{4}$ ")	I
r ss h mx	31	57-2764	Kickstart lever complete	1
r ss h mx	31	57-2652	Crank only - kickstart lever	1
гss н мх	32	57-4357	Cotter kickstart lever	1
r ss h mx	33	60-2320	Washer — kickstart lever cotter ($\cdot 270'' \times \cdot 562'' \times \cdot 056''$)	1
r ss h mx	34	14-1301	Nut — kickstart lever cotter (\frac{1}{2}" UN.F.)	1
SS H MX	35	71-1423	Gasket — contact breaker cover	1

Plate 7—continued

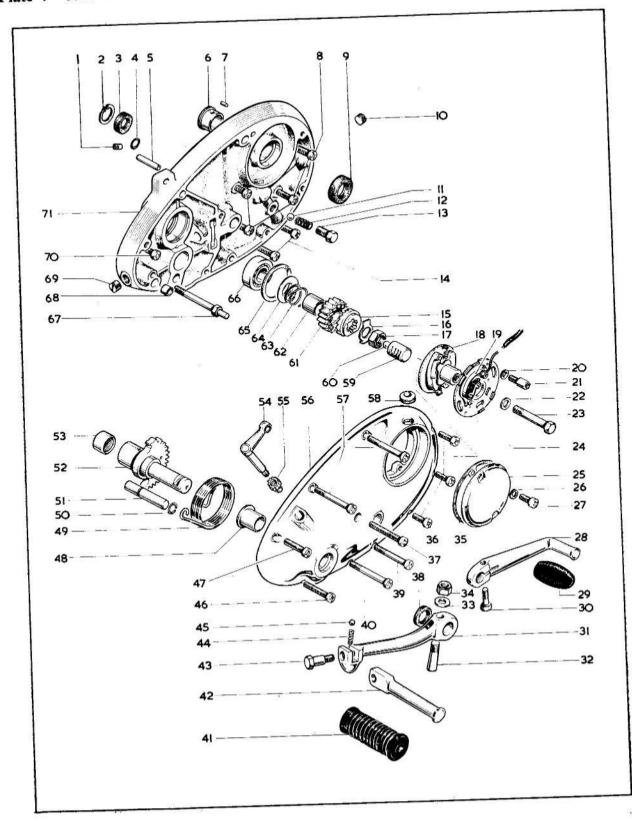


Plate 7—continued

KICKSTART - GEARCHANGE

Model	Key No.	Spares No.	Description	Per Set
T SS H MX	36	40-0236	Screw — outer cover $(2B.A. \times \frac{5}{8}")$	3
T SS H MX	37	14-6611	Screw — outer cover $(\frac{1}{4}'' \text{ UN.c.} \times 1\frac{3}{4}'')$	1
T SS H MX	38	57-2641	Oil seal — kickstart spindle	1
T SS H MX	39	14-6612	Screw — outer cover ($\frac{1}{4}$ " UN.C. \times 2")	1
T SS H MX	40	14-6614	Screw — outer cover $(\frac{1}{4}'' \text{ UN.C.} \times 2\frac{1}{2}'')$	1
T SS H MX	41	57-2759	Rubber — kickstart lever pedal	1
T SS H MX	42	57-2646	Folding pedal - kickstart lever	1
T SS H MX	43	40-3084	Bolt — kickstart folding pedal	1
T SS H MX	44	40-3085	Spring kickstart folding pedal	1
T SS H MX	45	60-2364	Ball kickstart folding pedal (1")	I
T SS H MX	46	14-6610	Screw — outer cover $\binom{1}{4}$ " UN.C. $\times 1\frac{1}{2}$ ")	1
T SS H MX	47	14-6606	Screw — outer cover $(\frac{1}{4}" \text{ UN.C.} \times \frac{3}{4}")$	1
r ss h mx	48	57-2642	Bush kickstart spindle	1
r ss h mx	49	57-4338	Spring — kickstart lever return	1
T SS H MX	50	40-3277	Circlip - kickstart quadrant stop locating	1
T SS H MX	51	57-4342	Stop — kickstart quadrant	1
T SS H MX	52	57-4341	Kickstart spindle and quadrant assembly	l
r ss h mx	53	40-3292	Bearing — layshaft, kickstart spindle (Torrington B108)	1
ΓSS H MX	54	57-2750	Clutch lever	1
r ss h mx	55	40-3283	Pinion — clutch operating lever	1
r ss h mx	56	71-2946	Outer timing cover complete	1
r ss h mx	57	14-6612	Screw — outer cover $\binom{1}{4}$ " UN.C. \times 2")	2
r ss h mx	58	60-3755	Grommet — contact breaker lead	1
r ss h mx	59	40-3282	Rack — clutch operating	1
ΓSS H MX	60	60-2363	Ball — clutch push rod $\binom{3}{32}$	1
SS H MX	61	57-4336	Kickstart ratchet pinion	1
SS H MX		40-3272	Bush — kickstart ratchet pinion	ı
SS H MX	63	40-3273	Spring — kickstart ratchet	1
SS H MX	64	57-4452	Washer — kickstart ratchet spring	1
SS H MX	65	76-0528	Circlip gearbox mainshaft bearing	1
SS H MX	66	90-0011	Bearing — gearbox mainshaft, at inner cover (Hoffmann LS7)	1
SS H MX	67	57-3764	Anchor - kickstart return spring	1
SS H MX	68	66-3074	Dowel — outer to inner cover	2
SS H MX	69	21-1899	Screwed plug — inner cover	Ī
SS H MX	70	14-6608	Screw — inner cover ($\frac{1}{4}$ " UN.C.×1")	1
SS H MX	71	71-2652	Inner cover complete	1

Plate 8

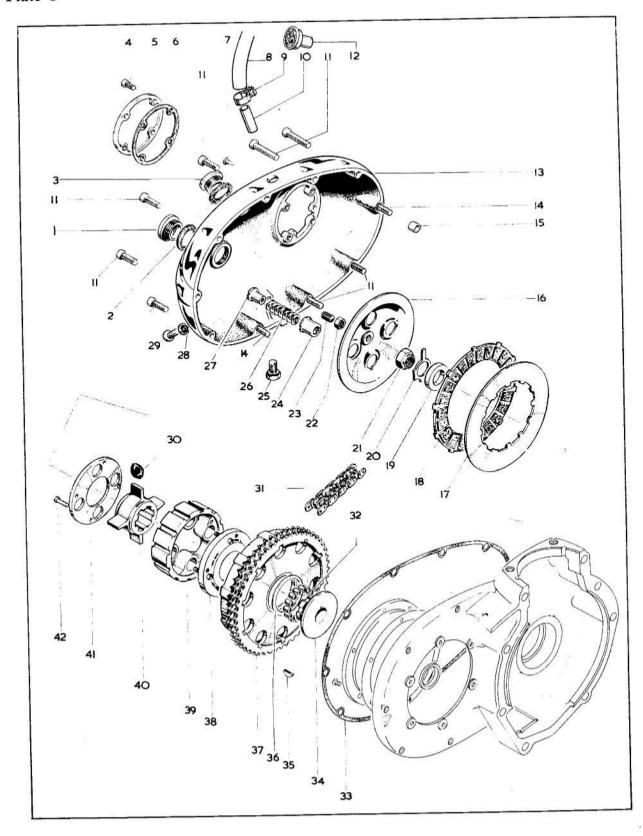


Plate 8

CLUTCH — PRIMARY COVER

Model	Key No.	Spares No.	Descriptio	n				Per Se
T SS H MX		57-4302	Clutch assembly complete					1
T SS H MX	1	57-2166	Inspection plug — primary cover			530		1
T SS H MX	2	70-8782	Washer — inspection plugs	24.6		0.00	****	2
T SS H MX	3	70-9800	Inspection plug - primary cover, ve		* *	V. V. V.		1
TSS H MX	4	76-4116	Screw — inspection cover (2B.A. $\langle \frac{1}{2}" \rangle$		* *	3 Y 3 W	36038	4
T SS H MX	5	68-0839	Cover — timing inspection		**		909	1
T SS H MX	6	71-1420	Gasket — inspection cover		100			1
T SS H MX	7	71-1619	Ignition timing pointer			20.0		1
T SS H MX	8	83-4122	Breather pipe					1
ГSS H MX	9	60-2252	Clip breather pipe					1
T SS H MX	10	71-2927	Stub — breather outlet					1
T SS H MX	11	14-6610	Screw — primary cover (4" UN.C 1				* *	8
T SS H MX	12	60-3745	Filter — breather pipe			(*c.*)	×10*	1
T SS H MX	13	71-2932	Primary cover complete					1
T SS H MX	14	21-2153	Screw - primary cover, at dowel ho					2
T SS H MX	15	66-3074	Dowel - primary cover locating					2
T SS H MX		57-4019	Pressure plate					1
T SS H MX		40 -3220	Driven plate					5
I SS H MX		40 3233	Driving plate					5
r ss h mx		40 - 3234	Distance piece clutch retaining nu			9 T	303	Ť
T SS H MX		40-3221	Lockwasher - clutch retaining nut			• •		ì
ΓSS H MX		40-3227	Nut — clutch centre retaining (½" B.S					ì
T SS H MX		14-0401	Nut — clutch push rod adjusting scre				***	i
ΓSS H MX		57-4189	Screw — clutch push rod adjuster					1
T SS H MX		57-4121	Cup — pressure plate spring			(\$0.0)		4
T SS H MX		21-1943	Drain plug — primary case					1
SS H MX		41-3091	Spring — pressure plate			15 to		4
r ss H MX		41-3215	Nut — pressure plate spring adjuster			27.43	٠.	4
r ss H MX		71-1065	Washer — oil level screw			• •	• •	1
ΓSS H MX		14-7804	Screw — oil level			• •		1
SS H MX		41-3212				0.50	* *	8
SS H MX		19-8683	Rubber — shock absorber Primary chain — endless (72 pitches)			***	* *	1
SS H MX	33	40 3206					* 1	2.5
ΓSS H MX	34	71-1418	Roller $(\frac{3}{16}" \times \frac{3}{16}")$ Gasket — primary cover					1
SS H MX	35	57-4200						313
SS H MX		40-3150	Clutch hub			• •		1
SS H MX	36 37		Key — clutch hub	• •	• •			
		57-3931	Thrust washer		• •		• •	
LSS H WX	38	57-4303	Clutch chainwheel	202	* *	**	505	i
SS H MX	39	57-4508	Retaining plate inner		3.5	* *	*25	ļ
SS H MX	40	57-4511	Clutch centre	***	0.6(4)		* *	l .
SS H MX	41	41-3209	Clutch spider	* *		* *	* *	I
r ss H MX	42	57-4510	Retaining plate — outer			• •		1
r ss h mx	43	57-4507	Rivet — inner and outer retaining pla	ites				4

Plate 9

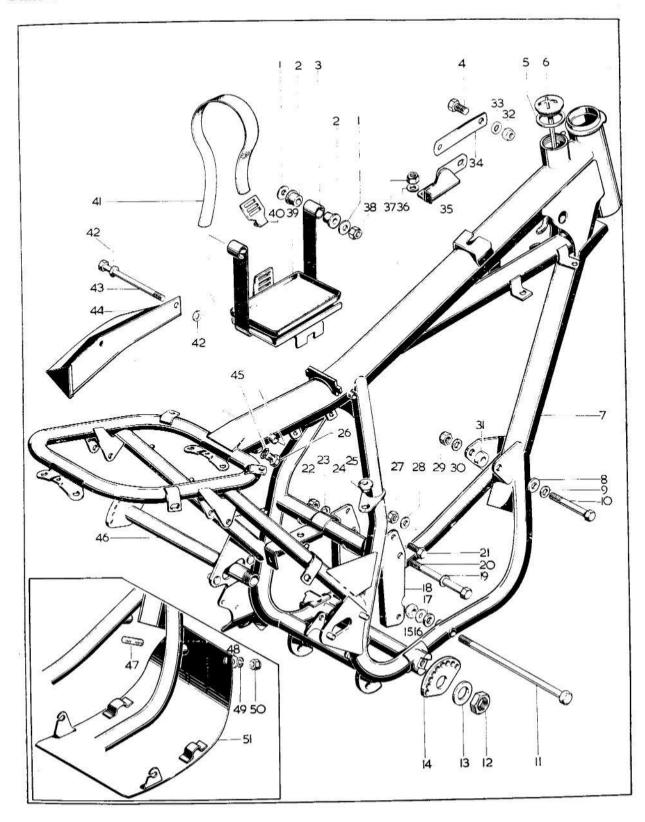


Plate 9
FRAME — BATTERY CARRIER — TOOL TRAY — ENGINE SHIELD

Model	Key No.	Spares No.	Description	Per Set
T SS H	1	76-0101	Washer — battery carrier mounting ($\cdot 266'' \times \cdot 750'' \times \cdot 080''$)	4
T SS H	2	83-2204	Bush battery carrier mounting	4
T SS H	3	83-2018	Battery carrier	1
T SS H MX	4	14-0126	Bolt — engine steady stay fixing $\binom{3''}{8}$ UN.F. $\times \frac{3}{4}$ ")	2
T SS H MX	5	70-3751	Washer — oil filler cap	ì
T SS H MX	6	83-3046	Oil filler cap and dipstick	1
MX	7	83-2984	Frame complete	1
T SS H	7	83-3996	Frame complete	1
T SS H MX	8	68-4925	Distance piece — exhaust pipe mounting	1
T SS H MX	9	60-2332	Washer — engine mounting, front $(.458'' \times .875'' \times .048'')$	1
T SS H MX	10	14-0252	Bolt — engine mounting, front $\binom{7}{16}$ " UN.F. \times 3")	1
T SS H MX	11	21-2160	Bolt — engine mounting, bottom $\binom{3''}{8}$ UN.F. $\times 8\frac{3''}{8}$	1
T SS H MX	12	21-0755	Nut — swinging arm pivot $(\frac{13}{16}"$ UN.C.)	1
T SS H MX	13	37-2085	Washer — swinging arm pivot	ı
T SS H MX	14	83-3556	Adjuster — swinging arm pivot, right	1
T SS H MX	15	21-2160	Bolt — engine mounting, bottom $(\frac{3}{8}" \times 8")$	2
T SS H MX	16	70-8770	Washer — engine mounting, bottom	2
T SS H MX	17	83-2005	Distance piece — engine mounting, bottom	1
T SS MX	18	83-2015	Engine mounting plate rear, right	1
Н	18	83-3937	Engine plate and silencer bracket	1
T SS H MX	19	70-8770	Washer engine mounting, rear	2
T SS H MX	20	21-0671	Bolt — engine mounting, rear $(\frac{3}{8}" \text{ UN.F.} \times 3\frac{7}{8}")$	1
T SS H MX	21	14-0114	Bolt — engine plate mounting, rear $(\frac{5}{16}" \text{ UN.F.} \times \frac{3}{4}")$	4
T SS H MX	22	14-1303	Locknut — engine mounting, rear (3/8" UN.F.)	1
T SS H MX	23	70-8770	Washer — engine mounting, rear	2
T SS H MX	24	83-2014	Engine mounting plate — rear, left	1
T SS H	25	83-2006	Grommet — battery carrier mounting	1
T SS H MX	26	21-2015	Oil drain plug	1
T SS H MX	27	14-1302	Nut — engine mounting plate bolt, rear $(\frac{5}{16}"$ UN.F.)	4
T SS H MX	28	75-0176	Washer — engine mounting p ^I ate bolt, rear $(.328'' \times .531'' \times .048)$	3") 8
T SS H MX	29	14-1304	Nut — engine mounting, front $(\frac{7}{16}"$ UN.F.)	1
T SS H MX	30	60-2332	Washer — engine mounting, front $(.458'' \times .875'' \times .048'')$	1
T SS H MX	31	83-3998	Distance piece — engine mounting, front	1
T SS H MX	32	14-1303	Nut — engine steady (3 UN.F.)	2
T SS H MX	33	60-2331	Washer — engine steady $(\frac{3}{8}" \times \frac{3}{4}" \times 5/64")$	2
T SS H MX	34	83-3840	Engine steady stay	1
T SS H MX	35	83-3838	Engine steady bracket	1

31-17 2/11 2, 2

Plate 9—continued

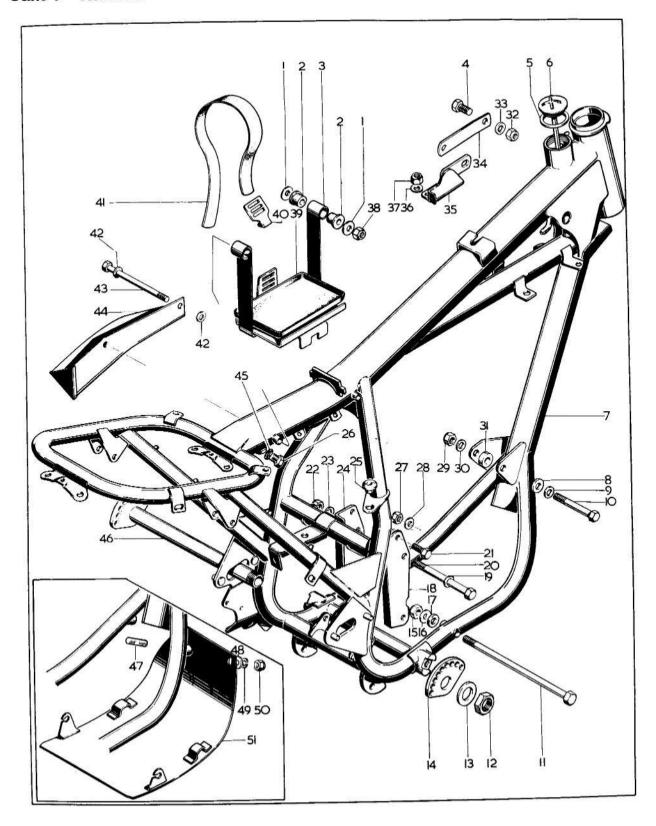


Plate 9—continued FRAME — BATTERY CARRIER — TOOL TRAY — ENGINE SHIELD

Model	Key No.	Spares No.	Description	Per Set
T SS H MX	36	60–2330	Washer — engine steady fixing $(.333'' \times .625'' \times .040'')$	2
T SS H MX	37	14-1302	Nut — engine steady fixing (5 " UN.F.)	2
T SS H	38	14-1301	Nut — battery carrier mounting (¼" UN.F.)	2
T SS H	39	68-4597	Battery tray	1
T SS H	40	82-9004	Hook — battery strap	1
T SS H	41	68-4577	Battery strap	1
T SS H	42	60-2347	Washer — tool tray mounting $(\cdot 270'' \times \cdot 625'' \times \cdot 040'')$	4
T SS H	43	21-2060	Bolt — tool tray and battery carrier mounting $(\frac{1}{4}" \text{ UN.F.} \times 4\frac{3}{4}")$	2
T SS H	44	83-2671	Tool tray	1
T SS H MX	45	54-8006	Washer — drain plug	1
T SS H MX	46	83-3554	Spindle assembly — swinging arm	1
T SS H	47	212137	Stud — engine shield fixing $(\frac{1}{4}" \text{ UN.F.} \times 57/64")$	2
T SS H	48	60-2329	Washer — engine shield fixing $(\cdot 270'' \times \cdot 562'' \times \cdot 036'')$	2
T SS H	49	60-2427	Spring washer — engine shield fixing ($\cdot 281'' \times \cdot 465'' \times \cdot 092''$)	2
T SS H	50	14-1301	Nut — engine shield fixing (¼" UN.F.)	2
T SS H	51	83-2228	Engine shield	1

For colour finish codes refer to page 3

Plate 10

all mind falls

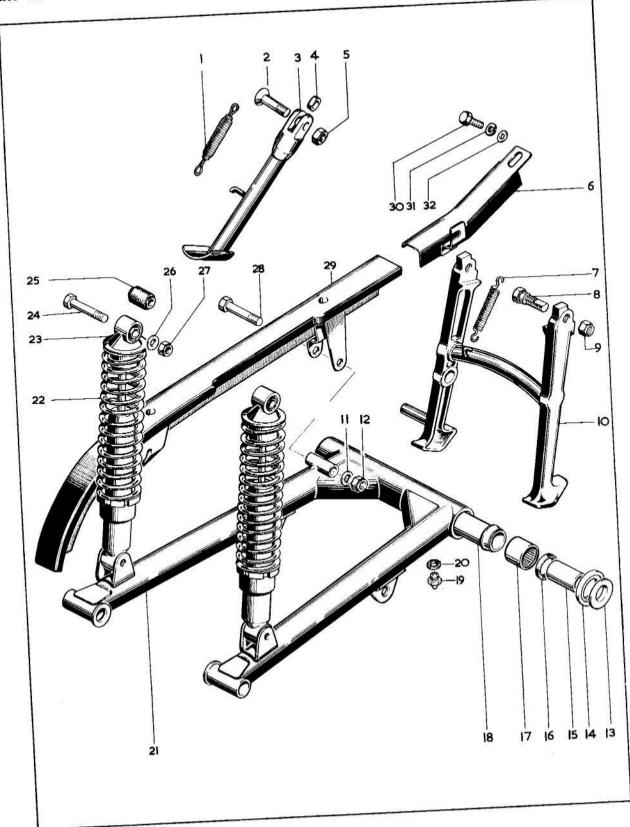


Plate 10 SWINGING ARM — REAR SUSPENSION — CHAIN GUARD

Model	Key No.	Spares No.	Description	Per Se
T SS H	1	68–4708	Spring — prop stand	1
T SS H		21-2105	Screw — prop stand	1
T SS H	3	83-4278	Prop stand	1
T SS H	4	83-3165	Distance piece — prop stand mounting	1
T SS H	5	14-1303	Locknut — prop stand screw (\frac{3}{8}" UN.F.)	1
T SS H	6	83-2674	Chainguard extension	1
н	7	83-3793	Spring — centre stand	1
Н	8	21-2077	Bolt — centre stand fixing	2
Н	9	14-1304	Locknut — centre stand fixing $(\frac{7}{16}"$ UN.F.)	2
Н	10	83-3170	Centre stand	1
T SS H	11	60-2339	Washer — chainguard to swinging arm $(\cdot 333'' \times \cdot 750'' \times \cdot 072'')$	1
T SS H	12	14-1302	Nut — chainguard to swinging arm $(\frac{5}{16}"$ UN.F.)	1
T SS H MX	13	83-2233	Thrust washer — swinging arm	2
T SS H MX	14	83-3014	Seal — thrust washer	2
T SS H MX	15	83-2012	Sleeve — inner	2
T SS H MX	16	83-2244	Oil seal — swinging arm	2
T SS H MX	17	83-2245	Needle toller bearing — swinging arm (Torrington B1616)	2
T SS H MX	18	83-1969	Distance tube — swinging arm bearing	1
T SS H MX	19	60-1841	Grease nipple — swinging arm	2
T SS H MX	20	24-1088	Fibre washer — grease nipple	2
T SS H MX	21	83-2212	Swinging arm complete	1
T SS H	22	19-7458	Suspension unit spring (Girling 64543708)	2
MX	22	19-7460	Suspension unit spring (Girling 64543626)	2
T SS H	23	19-7474	Suspension unit complete (Girling 64052453)	2
MX	23	19-7456	Suspension unit complete (Girling 64052487)	2
T SS H MX		14-0234	Bolt — suspension unit fixing, top and bottom ($\frac{3}{8}$ " UN.F. $\times 1\frac{3}{4}$ ")	4
T SS H MX		19-5305	Bush — suspension unit (Girling 64533645)	4
T SS H MX		60-2322	Washer — suspension unit fixing, top and bottom $(.395'' \times .750'' \times .072'')$	4
T CC II MY	27	14 1202	######################################	4
T SS H MX		14-1303	Nut — suspension unit fixing, top and bottom (\frac{8}{8}" UN.F.)	- 2
T SS H	28	14-0221	Bolt — chainguard to swinging arm $(\frac{5}{16}" \text{ UN.F.} \times 2")$	1
T SS H	29	83-2224	Chainguard	1
T SS H	30	14-6101	Screw — chainguard extension fixing $(\frac{1}{4}" \text{ UN.C.} \times \frac{1}{2}")$.1
T SS H	31	60–2417	Spring washer — chainguard extension fixing	1
T SS H	32	60–2329	Washer — chainguard extension fixing $(\cdot 270'' \times \cdot 562'' \times \cdot 036'')$	1
			For colour finish code refer to page 3	

Plate 11

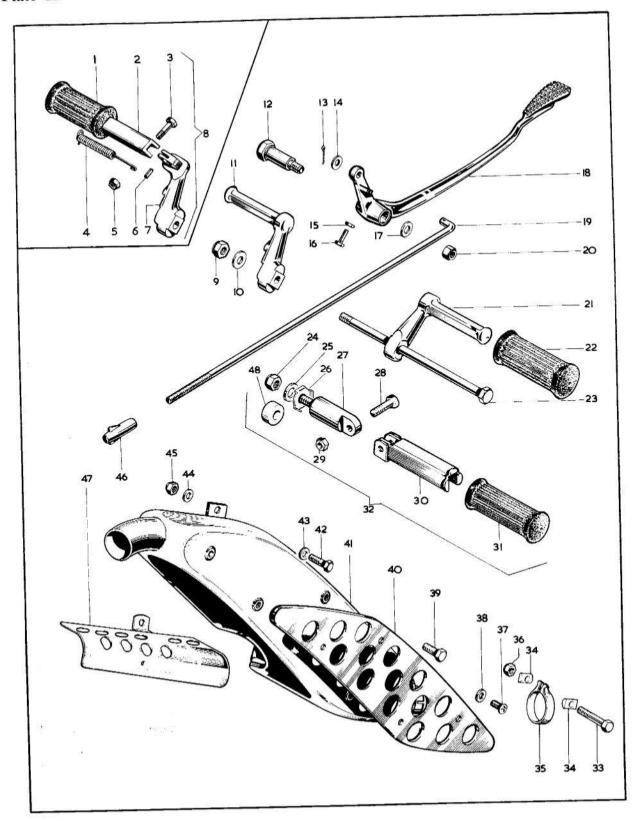


Plate 11

REAR BRAKE CONTROL — FOOTREST — SILENCER

Model		Key No.	Spares No.	Description		Per Set
T	MX	1	42-4925	Rubber — folding footrest		2
Т	MX	2	83-3092	Folding footrest	20.00	2
Т	MX	3	14-0216	Bolt — folding footrest pivot $(\frac{5}{16}"$ UN.F. $\times 1\frac{1}{8}")$	4.6	2
Т	MX	4	83-3095	Spring — folding footrest return		2
T	MX	5	14-1302	Nut — folding footrest pivot $(\frac{5}{10}" \text{ UN.F.})$	3.3	2
T	MX	6	83-3094	Peg — return spring anchor		2
T	MX	7	83-2218	Bracket — folding footrest, left	***	1
T	MX	7	83-2220	Bracket folding footrest, right		1
T	MX	8	83-2781	Folding footrest complete left		1
T	MX	8	83-3013	Folding footrest complete — right		1
T SS H	MX	9	14-1303	Nut — footrest bolt ($\frac{3}{8}$ " UN.F.)		1
T SS H	MX	10	02-2138	Washer — footrest bolt $(.380'' \times .750'' \times .064'')$		1
SS H		11	83-3015	Footrest left		1
T SS H	MX	12	21-2045	Pivot rear brake pedal		ı
T SS H	MX	13	60-2683	Split pin — brake rod $\binom{1}{16}'' \times \frac{3}{8}''$	***	1
T SS H	MX	14	83-4277	Washer — brake rod $(.256" \times .500" \times .040")$		1
T SS H	MX	15	14-1301	Locknut — brake pedal adjuster (¼" UN.F.)	***	1
T SS H	MX	16	14-0103	Screw — brake pedal adjuster $\binom{1}{4}''$ UN.F. $\times \frac{3}{4}''$		1
T SS H	MX	17	02-2138	Washer brake pedal pivot (·380"×·750"×·064")		1
T SS H	MX	18	83-2040	Brake pedal	474	1
T SS H	MX	19	83-2616	Brake rod		1
T SS H	MX	20	14-1303	Locknut — brake pedal pivot (\(\frac{3}{8}'' \text{ UN.F.}\)		1
SS H		21	83-3017	Footrest — right		1
SS H		22	40-4850	Footrest rubber		2
T SS H	MX	23	21-2094	Footrest bolt	***	1
T SS H		24	14-1303	Nut — rear footrest anchor bolt (\(^3\)'' UN.F.)		2
T SS H		25	40-0157	Washer — rear footrest anchor bolt $(.391'' \times .781'' \times .031'')$		2
T SS H		26	83-3638	Lockwasher — rear footrest, right		1
T SS H		27	83-4133	Anchor bolt — rear footrest		2
T SS H		28	14-0216	Bolt — rear footrest pivot $(\frac{5}{16}" \text{ UN.F.} \times 1\frac{1}{8}")$		2
T SS H		29	14-1302	Locknut — rear footrest pivot $(\frac{5}{10}" \text{ UN.F.})$		2
T SS H		30	68-4835	Rear footrest		2
T SS H		31	29-7583	Rubber — rear footrest		-2
T SS H		32	83-3032	Rear footrest complete — left and right		2
T SS H		33	14-0218	Bolt — silencer clamp		1
T SS	MX	34	71-2894	"D" washer — clamp bolt	• •	2
Н		34	75-2519	"D" washer — clamp bolt		2

Plate 11—continued

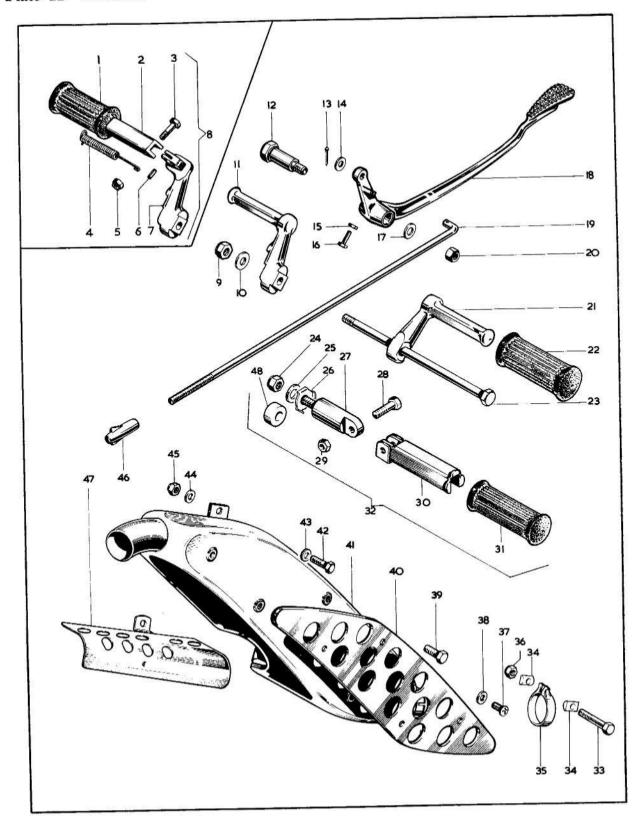
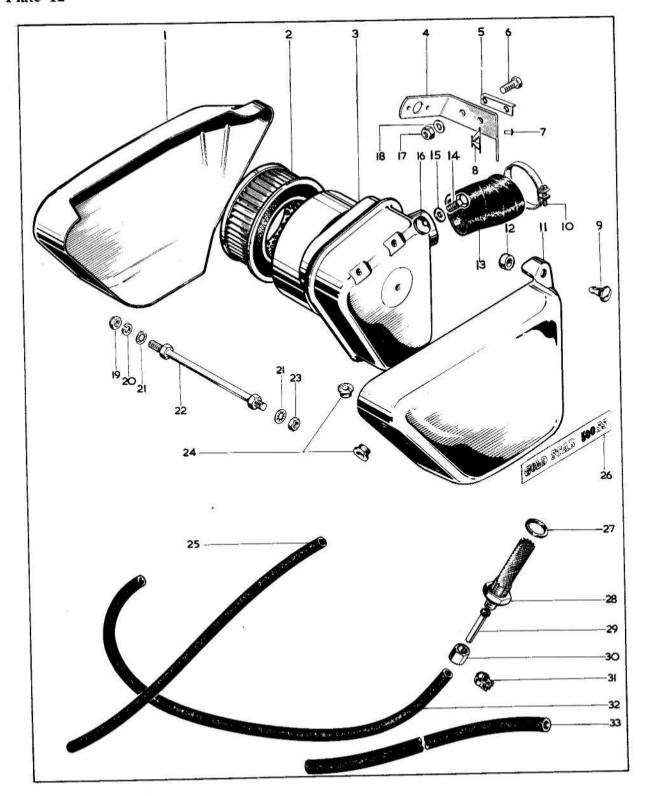


Plate 11—continued REAR BRAKE CONTROL — FOOTREST — SILENCER

Model		Key No.	Spares No.	Description		Per Ser
T SS	MX	35	71–2895	Clamp — silencer to exhaust pipe	•••	1
Н	[35	71-2725	Clamp — silence, to exhaust pipe		1
T SS	MX	36	21-1908	Nut — silencer clamp bolt		1
Н	Į.	36	14-1302	Nut silencer clamp bolt		1
T SS	MX		54-8003*	Washer — silencer clamp bolt		1
T SS		37	14-2203	Screw — heat shield fixing $(\frac{1}{4}" \text{ UN.F.} \times \frac{3}{8}")$		5
T SS		38	68-0331	Washer — heat shield fixing $(.265'' \times .500'' \times .064'')$		5
T SS H		39	14-0113	Bolt — silencer fixing, lower $(\frac{5}{16}" \text{ UN.F.} \times \frac{5}{8}")$		1
T SS		40	71-2114	Heat shield		1
Н		41	71-1710	Silencer		1
T SS		41	71 -2401	Silencer		1
	MX		71-2901*	Megaphone		1
	MX		14-0115*	Bolt — megaphone bracket to frame $\binom{5}{16}$ " UN.F. $\times \frac{7}{8}$ ")		1
	MX		02-0370*	Distance piece — megaphone bracket to frame		. 1
	MX		14-1302*	Nut maganhana fuina (5 ")		1
T SS		42	14-0116	Bolt silencer fixing, top $(\frac{5}{16}" \text{ UN.F.} \times 1")$		1
T SS		43	15-5155	Washer — silencer fixing $(.328'' \times .505'' \times .048'')$		4
ΓSS		44	83 4322	Distance piece - silencer top fixing		1
ΓSS		45	14-1302	Nut — silencer fiving (5 " un r)		2
Н			14-0101*	Bolt silencer to bracket		2
Н			14-1381*	Locknut silencer brecket holt		2
Г SS Н	MX	46	82-7387	Adjuster nut brake rod		192
r ss h		47	71-2402	Heat shield toil ains		1
гss н		48	40 4080	Distance piece rear footrest might		l l

*Not illustrated

Plate 12



${\bf AIR\ FILTER-SIDECOVERS-OIL\ PIPES}$

Model		Key No.	Spares No.	Description	Per Set
T SS H		1	83-2937	Sidecover — left	1
T SS H	MX	2	60-2601	Element — air cleaner	1
T SS H		3	83-3541	Air filter box	I
	MX	3	83-3299	Air filter box	1
	MX		83-3305*	Air filter fixing plate	1
	MX		40-2705*	Washer — air filter element fixing $(\cdot 266'' \times \cdot 469'' \times \cdot 064'')$	1
	MX		14-0101*	Bolt — air filter element fixing $(\frac{1}{4}" \text{ UN.F.} \times \frac{1}{2}")$	1
	MX		14-0102*	Bolt — air filter box top fixing $(\frac{1}{4}" \text{ UN.F.} \times \frac{5}{8}")$	2
	MX		60-2427*	Spring washer — top fixing bolt $(.281'' \times .465'' \times .064'')$	2
	MX		14-0102*	Bolt — bottom fixing ($\frac{1}{4}$ " UN.F. $\times \frac{5}{8}$ ")	1 .
	MX		14-1301*	Nut — bottom fixing bolt (¼" UN.F.)	1
	MX		76-0101*	Washer — bottom fixing bolt $(\cdot 266'' \times \cdot 750'' \times \cdot 080'')$	i
	MX		60-3483*	Connecting hose — air filter to carburetter	1
	MX		83-3035	Bracket sidecover fixing	1
T SS H	14174	4	83-3721	D - L - L - L - L - L - L - L - L - L -	1
T SS H		5	83-3632		1
T SS H		6	14-0102	D 1. C . C . 1 1 . (1//	2
T SS H		7	83-2785		4
T SS H		8	68 9115	"Oddia" alin sidagayar fiying	2
				10-10-10-10-10-10-10-10-10-10-10-10-10-1	2
T SS H		9	60-3159	"Oddie" fastener	
T SS H		10	60-3536	Clamp — carburetter hose	1
T SS H		11	83-2938	Sidecover — right	Ţ
T SS H		12	60-3160	Rubber washer — "Oddie" fastener	2
T SS H			83–2507	Connecting hose — air filter to carburetter	1
T SS H		14	14-0103	Bolt — air filter box mounting $(\frac{1}{4}" \text{ UN.F.} \times \frac{3}{4}")$	2
T SS H		15	40–2705	Washer — air filter box mounting $(\cdot 266'' \times \cdot 469'' \times \cdot 064'')$	4
T SS H		16	60-3161	Grommet — air filter box mounting, top	2
T SS H		17	14–1301	Nut — front fixing bracket (¼" UN.F.)	2
T SS H		18	27–8560	Washer — front fixing bracket $(\cdot 255'' \times \cdot 625'' \times \cdot 048'')$	2
T SS H		19	14-1901*	Nut — air filter element fixing $(\frac{1}{4}" \text{ UN.F.})$	1
T SS H		20	60-2427*	Spring washer — air filter element fixing $(\cdot 281'' \times \cdot 465'' \times \cdot 092'')$	1
T SS H		21	29-0541*	Serrated washer — stud and element fixing	2
T SS H		22	83-3605	Stud assembly — air filter element fixing	1
T SS H		23	14-0401*	Nut — air filter stud fixing $\binom{1}{4}$ UN.F.)	1
T SS H		24	83-2006	Grommet — air filter box mounting, lower	1
T SS H		24	83-2006	Grommet — sidecover mounting	4
T SS H		25	83-3077	Breather pipe — oil reservoir	1
T		26	60-3732	Transfer — sidecover	2
SS H		26	60-3734	Transfer — sidecover	2
T SS H	MX	27	40-8331	Fibre washer — frame oil filter	1
T SS H	MX	28	82-9430	Oil filter frame	1
T SS H			40-8322	Oil feed pipe	1
T SS H			40-8323	Nut — oil pipe union	4
T SS H			68-8343	Clamp - oil pipe	4
T SS H			83-3078	Oil feed pipe — frame to engine	1
T SS H			83-3076	Oil return pipe — engine to frame	1
	MX		83-3473*	Number plate left	î
	MX		83-3474*	Number plate wight	i
	MX	9	83-3475*†	Number alots 1-6	1 .
	MX		83-3476*†	NI describes dele	1
	141		33 3410	Number plate — right	1

Plate 13

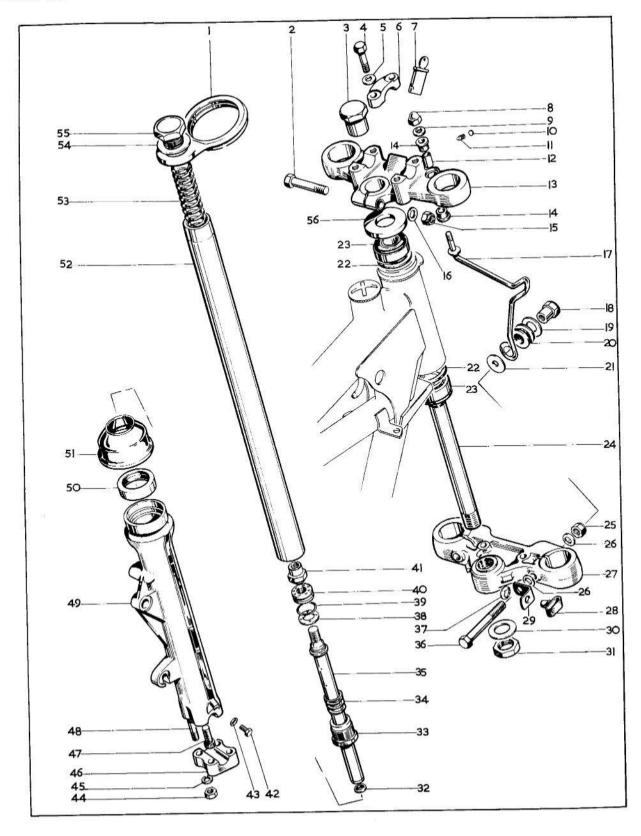


Plate 13

FRONT FORKS

Model	Key No.	Spares No.	Description	Per Set
T SS H		97–4335	Front fork complete	. 1
MX		97-4336	Front fork complete	1
T SS H	1	97-4026	Bracket — speedometer mounting	. 1
T SS H MX	2	14-0236	Pinch bolt — top yoke $\binom{3''}{8}$ UN.F. $\times 2\frac{1}{4}$ ")	1
T SS H MX	3	97-4317	Nut — steering stem adjuster	1
T SS H MX	4	14-6219	Bolt — handlebar clamp $(\frac{5}{16}"$ UN.C. $\times 1\frac{1}{2}")$	4
T SS H MX	. 5	42-0157	Washer — handlebar clamp $(\cdot 330'' \times \cdot 580'' \times \cdot 047'')$	4
T SS H MX	6	97-0722	Handlebar clamp	2
T SS H	7	68-5050*	Steering lock and key	1
T SS H	8	21-1809	Nut — headlamp mounting, top (domed ¼" UN.F.)	2
T SS H	9	60-2338	Washer — headlamp mounting, top $(\cdot 278'' \times \cdot 625'' \times \cdot 056'')$	2
T SS H	10	97-2266	Sealing washer — steering lock grub-screw	1
T SS H	11	21-0578	Grub screw — steering lock locating	1
T SS H	12	83-2211	Distance piece — headlamp mounting bushes	2
T SS H	13	97-4115	Top yoke complete with lock and key	1
MX	13	97-3985	Top yoke	1
T SS H	14	83-2209	Rubber bush — headlamp mounting	4
T SS H MX	15	14-1303	Nut — top yoke pinch bolt (3" UN.F.)	1
T \$S H MX	16	02-2138	Washer — top yoke pinch bolt ($\cdot 280'' \times \cdot 750'' \times \cdot 064''$)	1
T SS H	17	97-4048	Bracket — headlamp mounting, left	1
T SS H	17	97-4050	Bracket — headlamp mounting, right	1
T SS H	18	21-2062	Sleeve nut — headlamp mounting bracket	2
T SS H	19	60-2333	Washer sleeve nut $(.520'' \times 1.00'' \times .056'')$	2
T SS H	20	60-2630	Grommet — sleeve nut, headlamp mounting bracket	2
T SS H	21	82-9046	Washer — sleeve nut $(\cdot 375'' \times 1 \cdot 00'' \times \cdot 064'')$	2
T SS H MX	22	83-2007	Abutment ring — steering head bearing	2
T SS H MX	23	97-4031	Taper roller bearing — steering head (Timken LM11949L)	2
T SS H MX	24	97-4319	Steering stem	1
T SS H MX	25	14-1203	Nut — bottom yoke pinch bolt $(\frac{3}{8}"$ UN.F.)	2
T SS H MX	26	02-2138	Washer — bottom yoke pinch bolt ($\cdot 280'' \times \cdot 750'' \times \cdot 064''$)	4
T SS H MX	27	97-3987	Bottom yoke	1
T SS H MX	28	97-2270	Retainer — brake cable	1 or 2
T SS H MX	29	97-3682	Bracket brake cable retainer	1 or 2
SS H	30	60-2336	Washer — steering stem $(.781'' \times 1.50'' \times .072'')$	1
T SS H MX	31	14-7308	Locknut — steering stem (\frac{3}{4}" UN.C.)	1

*See page 2 for details of replacement keys

Plate 13—continued

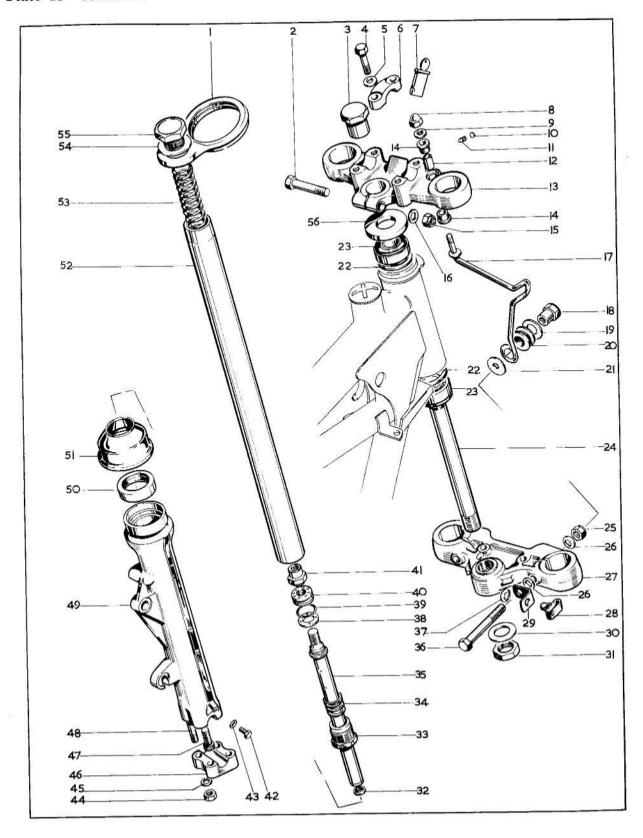


Plate 13—continued

FRONT FORKS

Model	Key No.	Spares No.	Description	Per Set
T SS H MX	32	97–4004	Washer — damper tube (Dowty)	2
T SS H MX	33	97-4076	Stanchion end plug complete	. 2
T SS H MX	34	97-4009	Recoil spring	. 2
T SS H MX	35	97-3996	Damper tube complete	. 2
T SS H	36	14-0240	Bolt — bottom yoke pinch bolt $(\frac{3}{8}" \text{ UN.F.} \times 3\frac{1}{4}")$. 2
MX	36	14-0239	Bolt — bottom yoke pinch bolt ($\frac{3}{8}$ " UN.F. $\times 3$ ")	. 2
T SS H	37	82-8245	Star lockwasher — brake cable retainer	. 1 or 2
T SS H MX	38	97-4010	Washer — damper	. 2
T SS H MX	39	97-4003	"O" ring — damper valve	. 2
T SS H MX	40	97-4020	Valve — damper	. 2
T SS H MX	41	97-4012	Nut — damper valve	. 2
T SS H MX	42	97-3894	Drain screw — outer member	. 2
T SS H MX	43	97-3893	Fibre washer — drain screw	. 2
T SS H MX	44	14-0302	Nut — fork end cap $(\frac{5}{16}"$ UN.F.)	. 8
T SS H MX	45	60-2428	Spring washer — fork end cap $(\cdot 344'' \times \cdot 600'' \times \cdot 064'')$. 8
T SS H MX	46	97-3947	Fork end cap	. 2
T SS H MX	47	14-1019	Allen screw — damper tube $\binom{5}{16}$ UN.F. $\times \frac{7}{8}$ "	. 2
T SS H MX	48	21-2102	Stud — fork end cap $(\frac{5}{16}"$ UN.F./UN.C. $\times 1\frac{7}{8}"$)	. 8
T SS H MX	49	97-4032	Outer member complete right	. 1
T SS H MX	49	97-4033	Outer member complete — left	. I
T SS H MX	50	97-4001	Oil seal — outer member	. 2
T SS H MX	51	97-4002	Scraper sleeve — outer member	. 2
T SS H MX	52	97-4007	Fork stanchion	. 2
T SS H MX	53	97-4011	Main spring	. 2
T SS H MX	54	97-4166	Washer — top cap nut	. 2
T SS H MX	55	97-4258	Nut — top cap	. 2
T SS H MX	56	97-4028	Dust cover — steering head	. 1

Plate 14

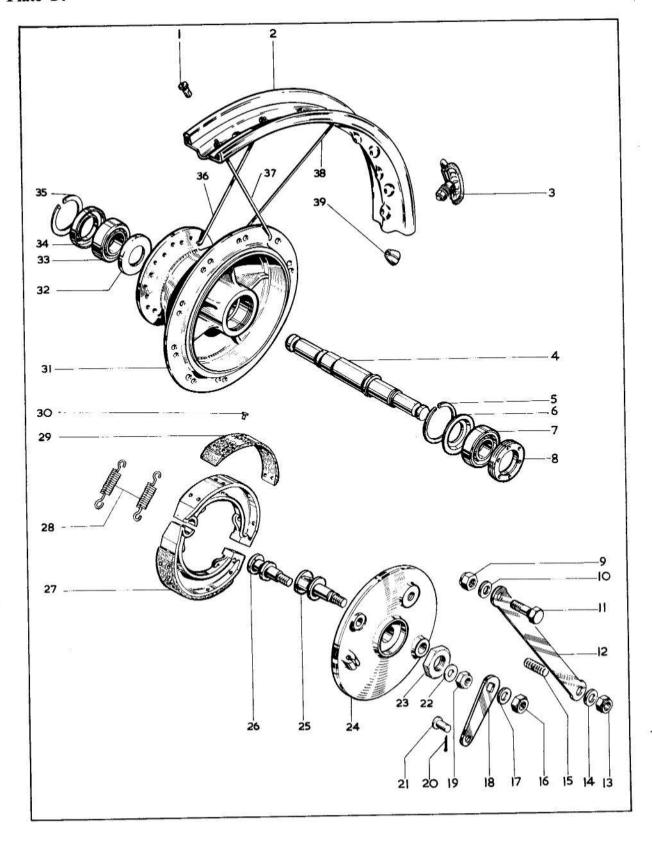


Plate 14

FRONT WHEEL (6" Brake)

Model		Key No.	Spares No.	Description	Per Se
Г	MX		37-3791	Front wheel, less brake	1
Г	MX		37-3792	Front wheel, with brake	1
Γ	MX	1	27-6810	Spoke nipple	40
Γ	MX		37-3795	Wheel rim (WM1 \times 20)	1
ŗ	MX		37-3584	Security bolt	1
Γ	MX	4	37-3796	Wheel spindle	1
Γ	MX	5	60-2632	Circlip — grease retainer, right	1
Γ	MX	6	37-3797	Grease retainer — right	1
Γ	MX	7	37-0653	Bearing (Hoffmann 120)	1
Γ	MX	8	37-3759	Lock ring — bearing, right	1
Γ	MX	9	14-1304	Locknut — anchor strap, at fork leg $(\frac{7}{16}"$ UN.F.)	1
Γ	MX	10	60-2332	Washer — anchor strap, at fork leg $(.458'' \times .875'' \times .048'')$	1
Γ	MX	11	14-0134	Bolt — anchor strap, at fork leg $\binom{7}{16}$ UN.F. $\times 1\frac{1}{4}$ ")	1
Γ	MX	12	83-2660	Anchor strap	1
٢	MX	13	14-1304	Locknut — anchor strap, at brake plate (7. UN.F.)	1
Γ	MX	14	60-2332	Washer - nut, anchor strap, at brake plate	
				$(\cdot 458'' \times \cdot 875'' \times \cdot 048'')$	1
Γ	MX	15	21-2063	Stud — anchor strap, at brake plate	1
•	MX	16	14-1303	Locknut — brake lever $\binom{3''}{8}$ UN.F.)	1
- 0.	MX	17	60-2331	Washer — nut, brake lever $(.395'' \times .750'' \times .048'')$	1
Γ	MX	18	37-3694	Brake lever	1
Γ	MX	19	14-1303	Locknut — fulcrum pin $\binom{3''}{8}$ UN.F.)	1
Γ	MX	20	60-2683	Split pin — brake cable pivot	1
Γ	MX	21	42-5836	Pivot pin — front brake cable	1
r	MX	22	60-2331	Washer — nut, fulcrum pin $(.395'' \times .750'' \times .048'')$	1
ľ	MX	23	372058	Locknut brake anchor plate	1
r	MX	24	37-3704	Brake anchor plate	1
Γ	MX	25	37-3799	Brake cam	1
Γ	MX	26	37-3798	Fulcrum pin	1
Γ	MX	27	37-3804	Brake shoe complete	2
Γ	MX	28	65-5904	Spring — brake shoe return	2
Γ	MX	29	19-7707	Lining — brake shoe	2
Γ	MX	30	29-5853	Rivet — brake shoe lining	16
Γ	MX	31	37-3793	Hub complete with spindle and bearings	1
Γ	MX	32	37-1481	Grease retainer — left, inner	1
Ţ.	MX	33	37-0653	Bearing (Hoffmann 120)	1
Γ	MX	34	37-1237	Grease retainer — left, outer	1
Γ	MX		57-0280	Circlip — grease retainer, left	1
Γ	MX		37-3697	Spoke left	20
۲	MX		37-3696	Spoke outer, right	10
r	MX		37-3695	Spoke — inner, right	10
Γ	MX		37-3969	Balance weight — short	as req
Γ	MX		37-3970	Balance weight — long	as req

Plate 15

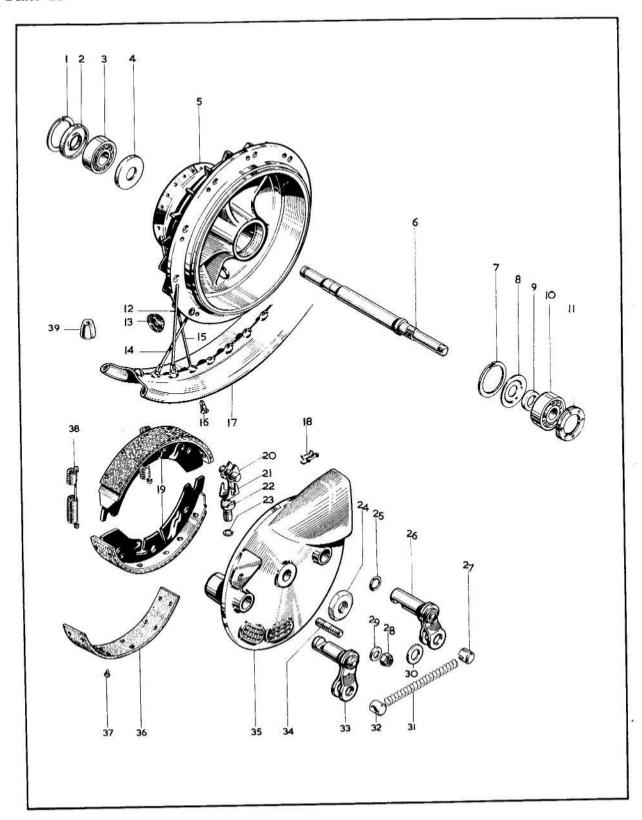
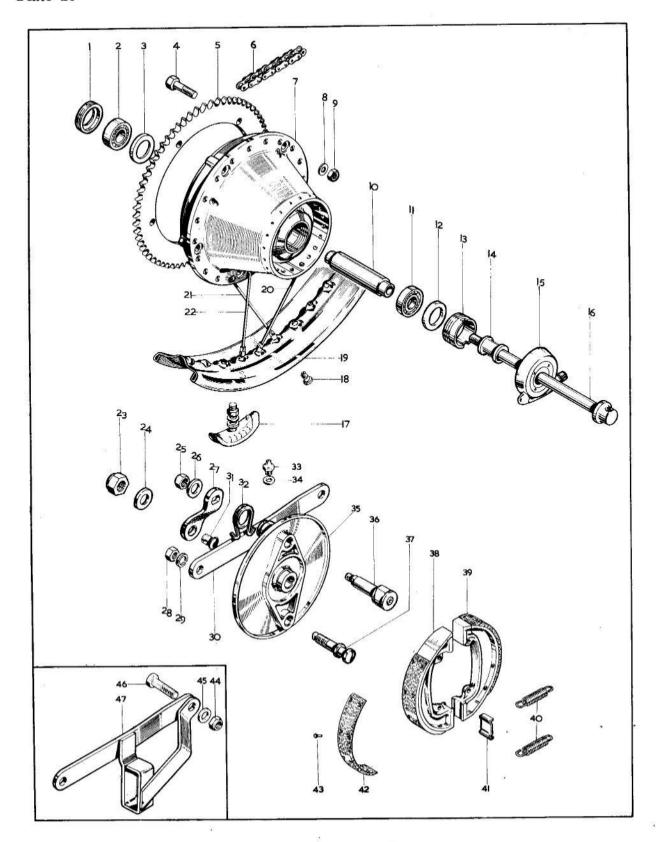


Plate 15

FRONT WHEEL (8" Brake)

ey No.	Spares No.	Description	Per Set
	37–3735	Front wheel, less brake	1
1	57-0280	Circlip grease retainer, left	ī
2	37-1237	Grease retainer — left, outer	1
3	37-0653	Bearing (Hoffmann 120)	i
4	37-1481	Grease retainer — left, inner	î
5	37-3848	Hub complete with spindle and bearings	i
6	37-3796	Wheel spindle	î
7	60-2632	Circlip — grease retainer, right	î
8	37-3797	Grease retainer — right	1
9	37-3932	Distance piece wheel spindle, right bearing, inner	î
10	37-0653	Bearing (Hoffmann 120)	i
11	37-3759	Lockring — bearing	ì
12	37-3817	Spoke — right, outer	10
13	60-3669	Grommet — brake drum	1
14	37-3816	Snoke - right inner	10
15	37-3726	Spoke left	20
16	27-6810	Spoke nipple	40
17	37-3785	Wheel rim (WM2 × 18)	1
18	19-7743	Abutment Micram adjuster (Lockheed 25241)	2
19	19-7744	Brake shoe complete (Lockheed 4523-166)	2
20	19-7742	Micram adjuster (Lockheed 3135-514)	2
21	19-7741	Cage - brake adjuster (Lockhood 25252)	2
22	37 - 3762	Tannet — hrake cam	2
23	37 3761	"O" ring _ brake tannet	2
24	37-2058	Locknut — wheel spindle	1
25	60 2639	"O" ring — brake cam	2
26	37-3987	Brake lever — front	1
27	37-3996	Bush - cable to levers, front	1
28	14-1303	Nut — anchor plate to fork ($\frac{3}{8}$ " UN.F.)	i
29	60-2340	Washer - anchor plate to fork (.305"975"040")	1
30	67-0645	Washer cable to lever bush (.579" V. 975" V. 064")	2
31	37-4014	Return spring brake levers	1
32	37-3986	Brake lever rear	î
33	14-1635	Stud — anchor plate to fork leg (3" UNIC /UNIF × 13")	î
34	37-3655	Brake anchor plate	î
35	19-7466	Lining — brake shoe	2
36	19-7467	Rivet brake shoe	10
37		Rush — cable to lever rear	1
38		Spring — brake shoe return	2
39		P-1	s reqd.
		P-I	s requ. s reqd.
37 38		373997 19-7745 37-3969 37-3970	37-3997 Bush — cable to lever, rear 19-7745 Spring — brake shoe return 37-3969 Balance weight — short

Plate 16



REAR WHEEL — CHAIN GUIDE

Model		Key No.	Spares No.	I	Descrip	tion					Per Se
T			37–3958	Rear wheel, less brake							1
SS H			37-3957	Rear wheel, less brake		**		3634	***	* *	1
N	ИX		37-3959	Rear wheel, less brake	(*)*)	*:*		***			1
T			37-3780	Rear wheel, with brake	**		18.80	***		* *	1
SS H			37-3991	Rear wheel, with brake	* * :	***	• •				1
N	ИX		37-3960	Rear wheel, with brake	*.*.	tot					1
T SS H M	ИX	1	37-3752	Lockring left bearing	• •						1
T SS H		2	37-0653	Bearing — left (Hoffmann	120)			••	252		1
1	иX	2	37-1340	Bearing - left (Hoffmann	120RS)	2012			34.46	1
T SS H N	ИX	3	37-3749	Support ring - left	14.4	9.4		***		**	1
T SS H N	ИX	4	14-0207	Bolt — sprocket fixing (1"	un.f. ×	(2")		3-6	*:*		5
SS H		5	37-3992	Sprocket 47 teeth		* *	* *	39 63	* *	**	1
T !	ИX	5	37-3741	Sprocket — 52 teeth	K(8)	**		* *	***		1
T		6	19-8701	Chain — rear $\binom{5}{8}'' \times \frac{1}{4}'' \times 107$	pitche	es)	*.*	15.5			1
SS H		6	19-8711	Chain — rear $(\frac{5}{8}" \times \frac{1}{4}" \times 105)$	5 pitche	es)		• •	•		1
Ì	ИX	6	19-8698	Chain — rear $(\frac{5}{8}" \times \frac{1}{4}" \times 106")$	pitche	es)		• •			1
T SS H		7	37-3907	Hub complete with spindle	and b	earings		3.55			1
1	ИX	7	37-3908	Hub complete with spindle	and b	earings		0.00		* *	1
T SS H !	ИX	8.	60-2320	Washer — sprocket fixing	(· 270"	× · 562′	$' \times \cdot 0$	56")		KK	5
T SS H	ИX	9	14-1301	Nut — sprocket fixing (1"	UN.F.)			0000	*3*	**	5
T SS H	МX	10	37-3753	Spacer - bearing		* *	• •			68	1
T SS H		11	37 0653	Bearing - right (Hoffman	n 120)	2.5		***	* *		1
1	MX	11	37-1340	Bearing - right (Hoffman	n 120R	(S)			• •		1
T SS H		12	37-1654	Grease retainer - right							1
j	МX	12	37-3909	Grease retainer assembly -	— right						1
T SS H	МX	13	37-3751	Ring - speedometer drive							1
T SS H		14	37-3750	Distance piece — speedom	eter dr	rive					1
T		15	19-9224	Speedometer drive gearbox	21/10	(BG53	30/10	04)	***		1
SS H		15	199223	Speedometer drive gearbox	c 2/1 (I	3G5330	/24)				1
T SS H	ΜX	16	37-3977	Spindle - rear wheel						**	1
T	MX	17	37-3468	Security bolt				505			2
T SS H	ΜX	18	27-6810	Spoke nipple	***						40
T	MX	19	37-3784	Rim (WM3×18)							1
SS H		19	37-3785	Rim (WM2×18)							1
T SS H	MX	20	37-3726	Spoke — right							20
T SS H			37-3725	Spoke — left, outer	***	202	* *		(30)		10

Plate 16-continued

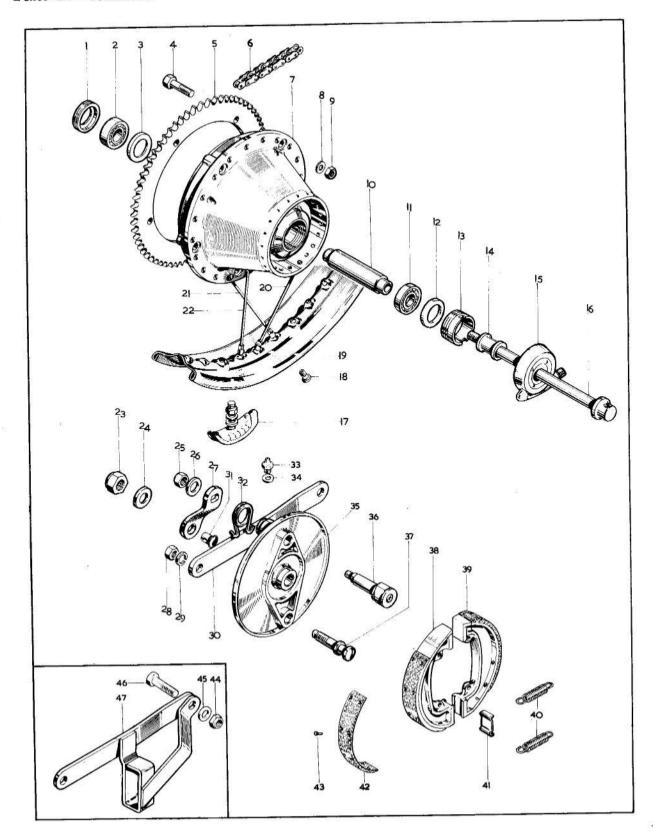


Plate 16—continued

REAR WHEEL — CHAIN GUIDE

Model	Key No	. Spares No.	Description		Per Se
T SS H MX	22	37–3724	Spoke — left, inner		10
T SS H MX	23	14-1307	Nut — wheel spindle (§" UN.F.)		1
T SS H MX	24	83-2266	Washer — wheel spindle	60.00	1
T SS H MX	25	14-1303	Nut — brake lever $(\frac{3}{8}"$ UN.F.)	53636	1
T SS H MX	26	60-2331	Washer — brake lever $(\cdot 395'' \times \cdot 750'' \times \cdot 048'')$	*.*	1
T MX	27	37-3877	Brake lever	*0.*0	1
SS H	27	37-4034	Brake lever		1
T SS H MX	28	14-0305	Nut — torque arm to brake pivot (½" UN.F.)		1
T SS H MX	29	60-2431	Spring washer — torque arm to brake pivot		
			$(\cdot 531'' \times \cdot 851'' \times \cdot 092'') \qquad \dots \qquad \dots \qquad \dots$		1
Н	30	83–3523	Torque arm		1
гss н мх		37–1467	Pivot pin — brake rod	\$1.5	1
г мх	32	37–3880	Spring — brake lever return	* *	1
SS H	32	37–4049	Spring — brake lever return	675	1
T SS H MX	33	60-1841	Grease nipple — brake anchor plate		1
rss h mx		24–1088	Fibre washer — grease nipple	• •	1
r ss h mx	35	37-3857	Brake anchor plate	50%	I
T SS H MX	36	37-3872	Brake cam	54.5	i
ГSS H MX	37	37-3870	Brake pivot	• •	1
T SS H MX	38	37 3925	Brake shoe complete leading		1
rss h mx	39	37-3926	Brake shoe complete — trailing		1
r ss h mx	40	37-2328	Spring — brake shoe	* *	2
г ss н мх	41	37-4071	Brake pivot pad		2
ГSS H MX	42	19-7740	Brake shoe lining	*30*3	2
ГSS H MX	43	42-5840	Rivet — brake shoe		16
MX	44	14-1303	Nut — torque arm fixing $\binom{3''}{8}$ UN.F.)		1
MX	45	40-0157	Washer — torque arm fixing $(\cdot 391'' \times \cdot 781'' \times \cdot 031'')$		1
MX	46	14-0126	Bolt torque arm fixing $(\frac{3}{8}" \text{ UN.F.} \times \frac{3}{4}")$		1
T SS MX	47	83-4218	Torque arm and chain guide assembly		1

Plate 17




Plate 17

${\bf MUDGUARDS - HANDRAIL}$

Model		Key No.	Spares No.	Description	Per Se
Т	MX	1	97-4075	Bracket — front mudguard	1
Т	MX	2	14-0114	Bolt — front mudguard fixing $(\frac{5}{16}"$ UN.F. $\times \frac{3}{4}"$)	2
Т		3	97-4333	Front mudguard	1
	ΜX	3	97-4072	Front mudguard	1
T	MX	4	60-2348	Washer — front mudguard bracket mounting	
				$(\cdot 333'' \times \cdot 750'' \times \cdot 048'')$	2
Т	MX	5	14–6114	Bolt — front mudguard bracket mounting $(\frac{5}{16}"$ UN.C. $\times \frac{3}{4}")$	2
Γ	MX	6	60-3242	Grommet front mudguard fixing	2
Γ	MX	7	60-2348	Washer — front mudguard fixing $(\cdot 333'' \times \cdot 750'' \times \cdot 048'')$	2
Γ	MX	8	14-1302	Locknut — front mudguard fixing (5 UN.F.)	2
Н		9	83-2834	Front number plate	1
Н		10	90-6219	Washer — front number plate fixing	2
Н		11	68-0597	"O" ring front number plate fixing	2
Н		12	40-3044	Screw — front number plate fixing	2
Н		13	97-4127	Front mudguard	1
SS		13	97-4052	Front mudguard	1
SS H		14	97-4021	Rubber bush — front mudguard mounting	4
SS H		15	97-4022	Bracket — front mudguard mounting	4
SS H		16	60-2427	Washer — front mudguard mounting	4
SS H		17	14-0103	Bolt — front mudguard mounting $(\frac{1}{4}" \text{ UN.F.} \times \frac{3}{4}")$	4
SS H		18	82-8245	Star lockwasher	1
SS H		19	97-2270	Retainer — front brake cable	î
'SS H		20	14-0101	Bolt — rear mudguard to frame $(\frac{1}{4}" \text{ UN.F.} \times \frac{1}{2}")$	4
SSH	MX	21	97-3894	Screw breather nine clin (2 n 4 × 21/64")	1
SSH		22	83-4123	"P" clin breather nine	1
,		23	83-4318	Page mudguard	1
SS H		23	83-4092	Pear mudaward	1
Termination	ΜX	23	83-2934	Dear mudaward	1
SS H		24	14-0101	Bolt — rear mudguard fixing (1" IN F × 1")	1
SS H		25	14-1301	Nut heacket to rear mudguard lawer (1" vay n)	1
Н		26	83–2728	Brucket rear number plate mounting right	2
н		27	14-1301	Nut rear number plate mounting (1" vov r)	1
Н		28	60-2329	Washer — rear number plate mounting ($\frac{1}{2}$ ON.F.) Washer — rear number plate mounting ($\frac{1}{2}$ ON.F.)	4
Н		29	83-2726	Page number plate	4
SSH	MY		27-8560	Washer	1
SSH			14-1301	Nut rear mudayard fiving (1" ros r)	1
SSH		32	60–2329		1
oo n		34	00-2329	Washer — rear number plate bracket fixing, lower $(\cdot 270'' \times \cdot 562'' \times \cdot 036'')$	2

Plate 17—continued

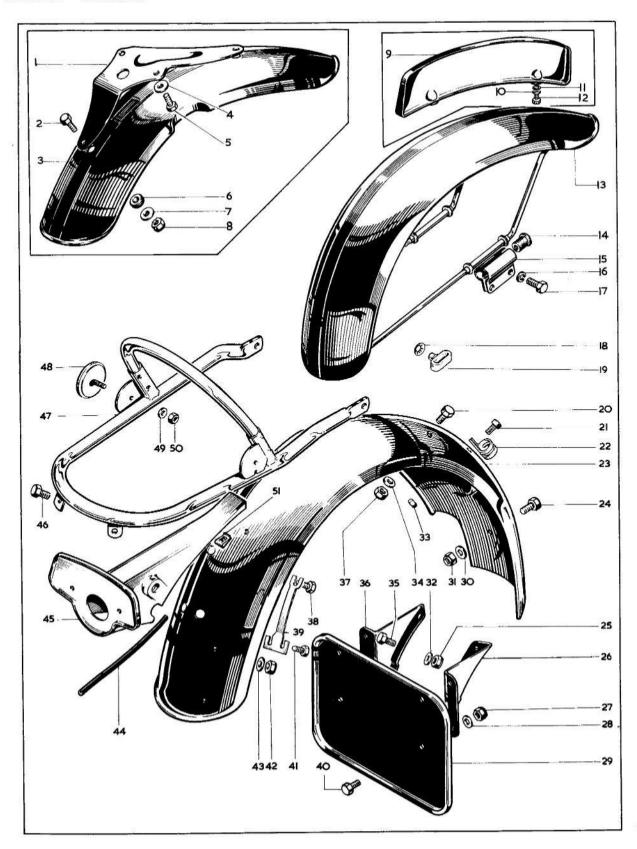


Plate 17—continued

MUDGUARDS — HANDRAIL

Model	Key No.	Spares No.	Description	Per Ser
MX		60-3370*	Grommet — rear mudguard	5
MX		14-0103*	Bolt — mudguard fixing $\binom{1}{4}$ UN.F. $\times \frac{3}{4}$	5
MX		60-2347*	Washer — mudguard fixing $(\cdot 270'' \times \cdot 625'' \times \cdot 040'')$	5
MX		14-1301*	Nut — mudguard fixing (1" UN.F.)	5
T SS H MX	33	82-4717	Nut — breather pipe clip (2 B.A.)	1
T SS H	34	27-8560	Washer — rear mudguard mounting $(\cdot 255'' \times \cdot 625'' \times \cdot 048'')$	4
T SS H	35	14-0101	Bolt — rear number plate fixing, lower $\binom{1}{4}$ UN.F. $\times \frac{1}{2}$	2
T SS H	36	83-2727	Bracket — rear number plate mounting, left	1
T SS H	37	14-1301	Nut — mudguard mounting (‡" UN.F.)	4
T SS H	38	14-6101	Bolt — rear lamp mounting, front fixing $(\frac{1}{4}$ " UN.C. $\times \frac{1}{2}$ ")	1
T SS H	39	83-3254	Triple "C" washer — rear lamp mounting	1
Н	40	14-0101	Bolt — rear number plate fixing $(\frac{1}{4}" \text{ UN.F.} \times \frac{1}{2}")$	4
T SS H	41	14-0101	Bolt — rear lamp mounting, rear fixing $(\frac{1}{4}" \text{ UN.F.} \times \frac{1}{2}")$	2
T SS H	42	14-1301	Nut — support rail and number plate bracket fixing (¼" UN.F.)	2
T SS. H	43	27-8560	Washer — support rail and rear number plate bracket fixing $(.255'' \times .625'' \times .048'')$	
ΓSS H	44	83-3212	Rubber heading rear lamp mounting	2
ΓSS Η	45	83-2693	Rear lamp mounting	2
r ss h	46	14-0102	Bolt support rail and rear number plate bracket fixing	1
ΓSS Η	47	83-3174	Support rail rear mudaward	1
ΓSS Η	48	19-1339	Reflector — rear side (Lucas 57070)	2
ΓSS H	49	60-2391	Washer - reflector fixing (.202" > 201" > 022"	2
r ss h	50	54-9017	Nut — reflector fixing (2 p.)	2
ΓSS H	51	60-3313	Spire nut — rear lamp mounting	1
			Aug. 480.00 10.00 10.00 10.00 10.00 10.00 10.00 10.00 10.00 10.00 10.00 10.00 10.00 10.00 10.00 10.00 10.00 10	7K

^{*}Not illustrated

For colour finish codes refer to page 5

Plate 18—continued

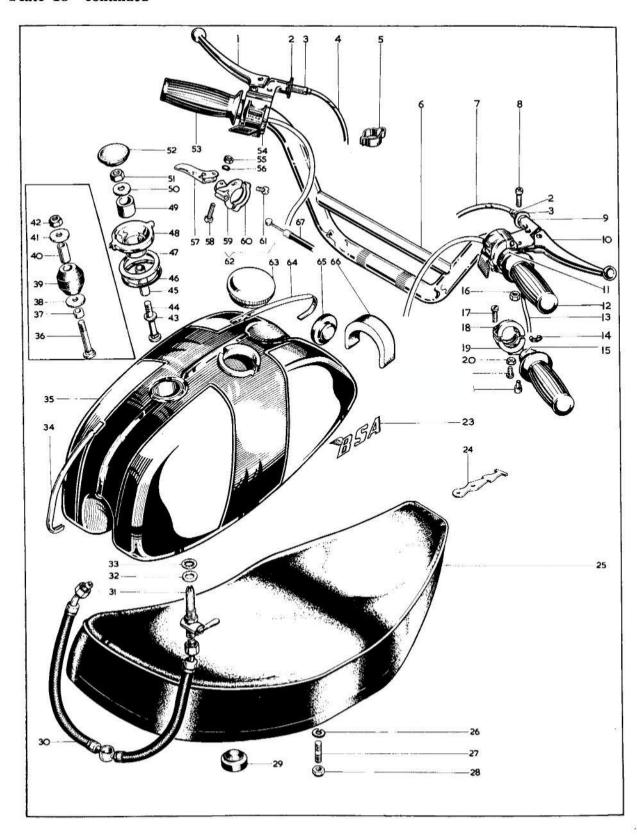


Plate 18

FUEL TANK — TWINSEAT — CONTROLS

Model	Key No.	Spare	s Number	Description	Per Se
W/99/1 W 1-1-2-1-1-1-1-1-1-1-1-1-1-1-1-1-1-1-1-1		B.S.A. No.	Makers No.		
T SS H	1	60-3657		Lever — clutch control	1
M	(1	60-2242	19-952M	Lever clutch control complete	1
T SS H	2	60-3586		Adjuster nut — control cables	2
T SS H	3	60-3585		Adjuster sleeve — control cables	2
T SS H M	4	60-2083		Clutch cable	1
T SS H	5	97-4112		Clutch clip — handlebar	4
T M	6	97-4062		Handlebar	1
SS H	6	97-4173		Handlebar	1
SS H	7	60-3817		Cable front brake	1
т му	7	60-3535		Cable — front brake	1
T SS H	8	21-2048		Pivot screw control levers	2
T SS H	9	19-1332*	35956	Switch assembly — direction indicator	1
T SS H	10	60-3583		Lever — front brake	1
M	(10	60-2243	19-1098M	Front brake control lever complete	1
T SS H	11	19-7223	16/364	Throttle control	1
M	(11	19-7240		Throttle control	1
T SS H	12	19-7222		Rubber grip — right handlebar	1
MX	12	19-9526		Rubber grip — right handlebar	1
T SS H	13	40-8657		Cable — throttle control	1
M	(13	60-3499		Cable — throttle control	1
T SS H	14		16/008	Friction spring	1
T SS H	15		16/091	Rotor — throttle control	1
T SS H	16	14-1301		Nut — pivot screw	2
T SS H	17		11/013	Clamp screw	2,
T SS H	18		16/328	Body top half	1
T SS H	19		16/329	Body bottom half	1
T SS H	20		16/010	Nut — friction screw	1
T SS H	21		16/009	Screw — friction spring	1
T SS H	22		16/011	Cable stop — throttle control	1
T SS M	23	60-3158		Transfer fuel tank	2
M	23	60-3736		Transfer — fuel tank	2
Н	23	60-2568		Tank badge	2
н		21-2064		Screw tank badge to tank	4
T SS H	24	90-9024		Cable clip — rubber, short	6

Plate 18—continued

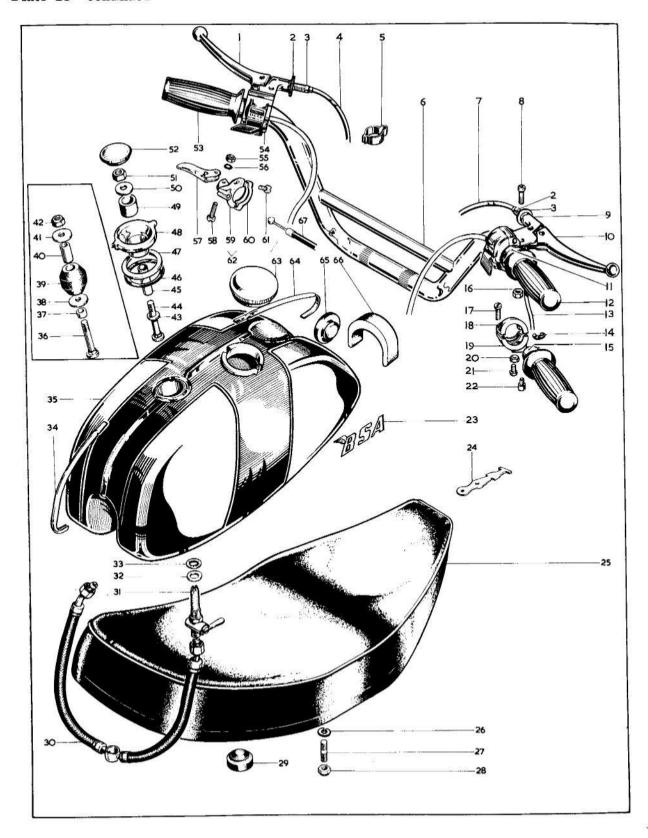


Plate 18—continued

FUEL TANK — TWINSEAT — CONTROLS

Model		Key No.	Spares No.	Description	Per Set
T SS H		24	97–4297	Cable clip — frame	6
T SS H		24	66-9049	Cable clip — rubber, long	12
	MX		14-1302	Nut — front bracket to seat $(\frac{5}{16}"$ UN.F.)	2
T SS		25	83-2621	Twinseat complete	1
T SS			19-6060	Twinseat cover	1
Н		25	83-3866	Twinseat complete	1
H			19-6061	Twinseat cover	1
	MX	25	83-2746	Seat complete	1
	MX		19-6062	Seat cover	1
T SS H		26	60-2428	Spring washer — seat bolt $(.344'' \times .600'' \times .064'')$	2
T SS H		27	21-2109	Stud — seat fixing	2
		28	14-0302	Nut — seat fixing	2
	MX		83-2742*	Front bracket — seat fixing $(\frac{5}{16}" \text{ UN.F.})$	1
	MX		21-2166*	Stud — rear bracket to seat	2
	MX		14-0113*	Bolt — front fixing $(\frac{5}{16}"$ UN.F. $\times \frac{5}{8}"$)	2
	MX		83-2745*	Distance piece — rear fixing	2
	MX		60-2428*	Spring washer $(.344'' \times .600'' \times .064'')$	4
ΓSS Η		29	76-9110	Buffer — twinseat mounting	2
T SS H		30	83-3040	Fuel pipe	1
	MX	30	83-3208	Fuel pipe	1
T SS H		31	83-2800	Fuel tap	i
	MX	31	83-2800	Fuel tap	2
T SS H		31	83-2801	Fuel tap — reserve	1
T SS H	MX	32	83-0002	Washer — fuel tap	2
T SS H	MX	33	70-7351	Sealing washer — fuel tap	2
Н		34	83-3180	Trim strip fuel tank room	1
Γ		35	83-3946	Fuel tank - aluminium (2 gallon)	1
	MX	35	83-2721	Fuel tank — aluminium (1. gallon)	i
SS		35	83-3945	Fuel tank — steel (2 gallon)	1
Н		35	83-4320	Final souls and (2 - 11 -)	1
SS	MX	36	83-2776	Rolt fuel tank centre fuing	1
	MX	37	82-7071	Distance coller fuel tools	0000
	MX	38	03-0101	Washer fuel tank centre helt (200% v. 1 105% v. 000%)	1
	MX	39	40-8085	Mounting rubber fuel tank centre halt	2
	MX	40	76-4120	Distance tube - fuel tank centre holt	
	MX	41	03-0101	Washer - fuel tank centre halt (.229" × 1.125" × .002")	1
				washer — raci tank, centre bolt (*328 ×1.123 × .092)	1

Plate 18—continued

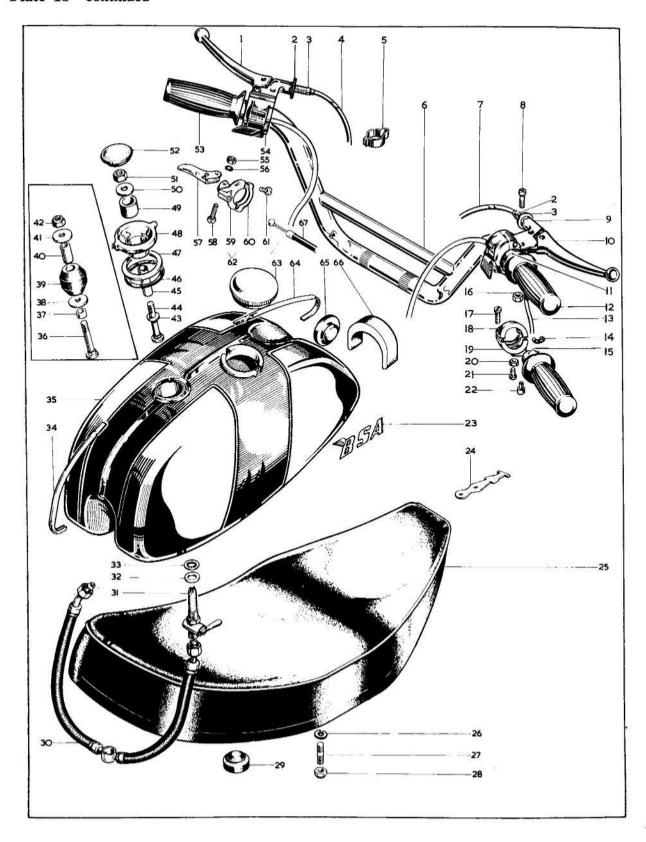


Plate 18—continued FUEL TANK — TWINSEAT — CONTROLS

Model		Key No.	Spares Number		Description	Per Set
			B.S.A. No.	Makers No.		
T _k SS	MX	42	14-0302		Nut — fuel tank, centre bolt (5" UN.F.)	1
Н	l	43	68-8016		Washer — fuel tank, centre bolt	1
Н	l	44	83-3042		Bolt — fuel tank, centre fixing	1
Н		45	41-8011		Distance tube — fuel tank, centre bolt	1
Н		46	68-8013		Rubber ring — fuel tank mounting	1
Н	ij	47	68-8019		Mounting ring - fuel tank	1
Н		48	82-9782		Trim strip holder	1
Н		49	42-8017		Mounting rubber fuel tank, centre bolt	1
SS		50	03-0101		Washer — fuel tank, centre bolt	1
Н		51	21-1999		Nut — fuel tank, centre bolt	1
Н		52	83-3068		Grommet — fuel tank, centre	1
ΓSS	MX	52	83-3069		Grommet — fuel tank, centre	1
r ss h		53	19-7221		Rubber grip — left handlebar	1
	MX	53	19 -7241		Rubber grip — left handlebar	1
r ss h		54	19-1333	39595	Switch assembly — dip switch	1
SS H		55	19-2763	18/060	Nut exhaust lifter fulcrum screw	1
SS H		56	19-3087		Washer exhaust lifter fulcrum pin	1
r ss h		57	19-3085	18/871	Lever exhaust lifter	1
SS H		58	19-3084	11/014	Fulcrum screw exhaust lifter lever	I
SS H	MX	59	19 -3086	18/869	Bracket — exhaust lifter	1
SS H	MX	60	19-3083	12/064	Clamp — exhaust lifter	1
SS H		61	19-3082	376/079	Screw — exhaust lifter clamp	1
SSH	MX	62	42-8611	18/864	Exhaust lifter control complete	1
SS H		63	83-3875		Filler cap - fuel tank	1
	MX	63	83-1547		Filler cap — fuel tank	1
Н		64	83-3179		Trim strip — front	1
SS H		65	82-9222		Rubber fuel tank standy	2
SS H		66	83-2980		Rubber fuel tank mounting front	1
SS H	MX	66	83-3563		Rubber _ fuel tank mounting room	. 1
SS H	MX	67	60-3752		Cable exhaust lifter control	. 1

*See page 65 for handlebar switch details

Plate 19

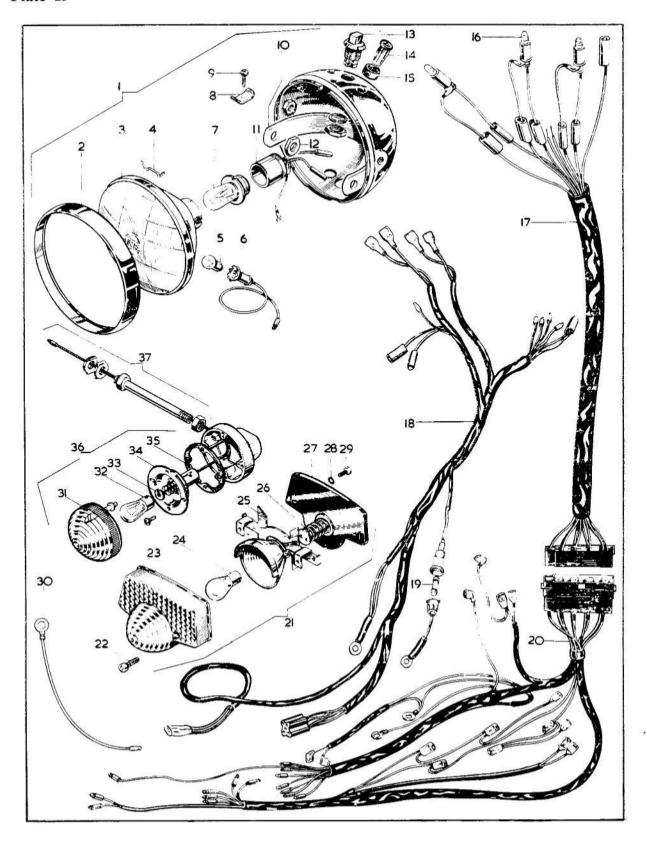
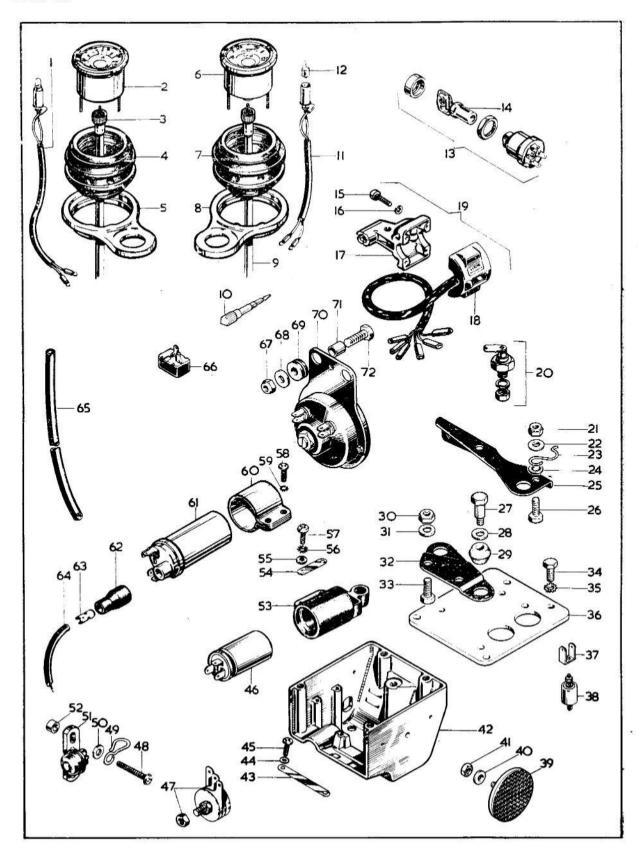


Plate 19
ELECTRICAL EQUIPMENT (PART 1)

Model	Key No.	Spares Number		Description	Per Set
		BSA No.	Makers No.		
T SS H	1	19-1054	60262	Headlamp complete	1
T SS H	1	19-1275	60334	Headlamp complete France	i
T SS H	2		553343	Headlamn rim	ì
T SS H	3	19-1088	54525272	Light unit	,
T SS H	3	19-1276	54523659	Light unit - France	,
T SS H	4	E. E. C. C. C. P. BERT (1980)	504665	Clip - light unit fixing	1
T SS H	5		989	Rulb — pilot	6
T SS H	6		54573590	Bulb holder - pilot	1
T SS H	7		370	Bulb — main	1
T SS H	7		371	Rulh main for France	
T SS H	8		534296	Plate bendlama sim fuire	1
T SS H	9		144921	Corony handless C -	i
T SS H	10	97-4247	177721		1
T SS H	11	21 7471	554602	Bracket — headlamp interior support Bulb holder — main	1
T SS H	12	14-0404	334002		1
		11 0101		Nut — headlamp interior support fixing	
T SS H	13	19-1095	31276	(-6" UN.F.)	2
T SS H	14	19-1093	54363453	Switch — headlight	1
T SS H	14			Direction indicator warning light — amber	1
T SS H	15		54363455	Main beam warning light – green	1
T SS H	16		54525212	Rubber cup — warning lights	2
T SS H	17	19-1096	281	Bulb warning lights	3
T SS H	18	19-1096	54960713	Harness — headlamp to electrical box	1
MX	18	19-12/0	54960721	Main harness	1
T SS H	19		54959649	Ignition harness	1
T SS H	20	19 -1249	188218	Fuse — main harness, 35 amp	1
T SS H	21	19-1271 19-1245	54960720	Harness electrical box	1
T SS H	22	19 1243	53973	Rear lamp complete	1
T SS H			144921	Screw — rear lamp lens fixing	2
T SS H	23		54577109	Lens — rear lamp	1
T SS H	24		380	Bulb — rear lamp	1
T SS H	25		54525286	Base plate — rear lamp	1
T SS H	26		573828	Interior bulb holder — rear lamp	1
T SS H	27		54571677	Gasket — rear lamp lens backing	1
T SS H	28		188330	Washer — rear lamp fixing screw	2
	29		110714	Screw — rear lamp fixing	2
ΓSS H	30	10 1040		Earth lead (included in main harness)	1
ΓSS H	31	19–1068	54581638	Lens assembly — direction indicator	4
ΓSS H	32		382	Bulb — direction indicator	4
ΓSS H	33		573832	Interior assembly — direction indicator	4
ΓSS H	34		554548	Bulb holder — direction indicator	4.
ΓSS H	35		54580300	Gasket — direction indicator	4
ΓSS H	36	19–1067	56147	Direction indicator lamp complete	4
ΓSS H		97–4248 83–3525	8 a	Stanchion — direction indicators, front	2
r ss h	37			Stanchion direction indicators, rear	

Note:—Where no B.S.A. part number is quoted, that part is available only from the manufacturer.

Plate 20



ELECTRICAL EQUIPMENT (PART 2)

Model	Key No.	Spare	s Number	Description	Per Se
100		BSA No.	Makers No.		- 10
T SS H	1	19-9101	54959626	Light lead — tachometer)	1
rss H	2	19-8953	RSM3003/13	Tachometer	1
r ss h	3	19~9110		Cable — tachometer drive optional	i
r ss h	4	60~2600		Rubber cup — tachometer	1
r ss h	5	97-4026		Mounting bracket — tachometer	1
Г SS Н	6	19-8952	SSM5007/03	Speedometer - k.p.h	ı
SS H	6	19-8955	SSM 5007/02	Speedometer — m.p.h	1
Γ	6	19-8958	- SE	Speedometer - m.p.h., with reversible trip	1
r ss h	7	60-2600		Rubber cup — speedometer	ł
T SS H	8	97-4026		Mounting bracket speedometer	1
r ss h	9	19~9098		Cable — speedometer drive	1
r ss h	10	19-9080		Trip shaft speedometer	1
ΓSS H	11	19-9101	54959626	Light lead — speedometer	1
r ss h	12		643	Bulb — speedometer and tachometer	ł
T SS H	13	19-1269	39784	Switch — ignition and lights	1
T SS H	14	82-6981	1-6280	Lock and key — ignition and lights switch	1
r ss h	15		54115246	Screw handlebar switch clamping	8
T SS H	16		185022	Washer handlebur switch clamping	8
T SS H	17	19-1363	54340883	Lever half — switch assembly, left	1
т ss н	17	19-1364	54340882	Lever half switch assembly, right	1
T SS H	18	19-1337	54033667	Switch half — switch assembly, direction indicator	1
T SS H	18	19-1334	54033666	Switch half switch assembly, dip	1
T SS H	19	19-1332	39596	Switch assembly direction indicator	ı
r ss h	19	19-1333	39595	Switch assembly dip	1
T SS H	20	19-1735	49345	Zener diode (ZD715)	1
T SS H	21	14-1301		Nut bracket to frame, front (1" UN.F.)	2
T SS H	22	60-2329		Washer - bracket to frame, front (-270" - 562" - 036")	2
T SS H	23	83-3543		Clip — speedometer and clutch cables	2
T SS H	24	29-0541		Shakeproof washer — earth lead fixing	1
r ss h	25	83-3814		Bracket electrical box mounting, front	ı
r ss h	26.	14-0102		Bolt - bracket to frame, front (1" UN.F. < 3")	2
T SS H		21-2128		Shouldered bolt - electrical box mounting	3
T SS H		02-0923		Washer — electrical box mounting (-317" × -625" × -064")	3
T SS H		60-3627		Grommet — electrical box mounting	3
T SS H		14-1301		Nut - bracket to frame, rear (1" UN.F.)	2
T SS H		60-2329		Washer — bracket to frame, rear (-270" × -562" × -036")	2

Plate 20—continued

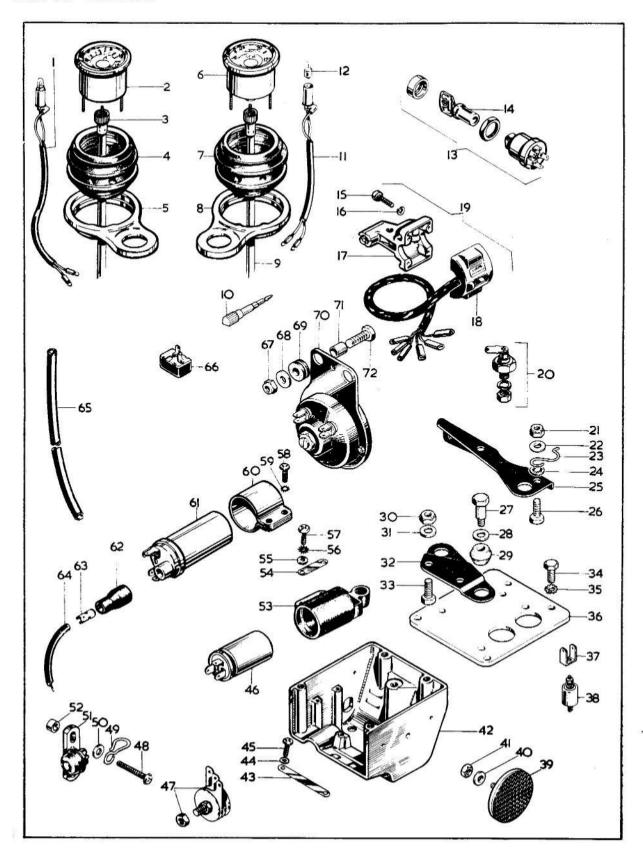


Plate 20—continued ELECTRICAL EQUIPMENT (PART 2)

Model	Key No	. Sp	oares Number	Description	Per Set
		BSA No.	Makers No		
T SS H	32	83-3813		Bracket - electrical how manneting	4
T SS H	33	14-0101		Bolt reer brooket to from (1" 1"	1 2
T SS H	34	14-6101		Bolt — cover to electrical box $(\frac{1}{4}$ UN.F. $\times \frac{1}{2}$ ")	4
T SS H	35	29-0541		Shakeproof washer — electrical box cover fixing	4
T SS H	36	83-3811		Cover — electrical box	
N	4X 37		54190108	Double "Lucar" connector blade	1
N	4X 38	19-1747	54441582	Condenser	
T SS H	38	19-1847	54420128	Condenser	1
T SS H	39	19-1345	57183	Reflector — electrical box (BED14)	1 2
T SS H	40	60-2391		Washer — reflector fixing $(\cdot 202'' \times \cdot 391'' \times \cdot 032'')$	2
T SS H	41	82-4717		Nut - reflector fixing (21" n)	2
T SS H	42	83-4103		Flectrical box	1
T SS H	43	83-2670		Clamp strip — headlamp harness torming	1
T SS H	44	76-0293		Washer — clamp strip (.203" × .275" × .026")	2
T SS H	45	21-1930		Screw — clamp strip	2
ГSS Н	46	19-1858	54170009	Capacitor (2MC)	1
ΓSS Η	47	19-1715	49072	Rectifier (2DS506)	1
ΓSS Η	48	75-0208		Screw — stop switch fixing	
ΓSS H	49	47-9030		Clip — stop switch cable	2
ΓSS H	50	90-6219		Washer - stop switch fixing	1
гss н	51	19-0916	34815	Stop switch - rear	2
ΓSS H	52	82-7044		Distance piece — stop switch	1 2
r ss h	53	19-1077	54422860	Moulding — capacitor condenser and flasher unit	1
SS H	54	83-2669		Plate — capacitor moulding support	- G
r ss h	55	76-0293		Washer — capacitor moulding $(\cdot 203'' \times \cdot 375'' \times \cdot 036')$	1
SS H	56	29-3319		Shakeproof washer canaditan manual	
SSH	57	21-2067		Screw — capacitor moulding	2
SS H	58	21-2067		Screw — coil clamping	2
SSH	59	29-3319		Shakeproof washer — coil clamping	2
SS H	60		54419974	Coil clamp	2
SS H	61	19-1881	45223	Coil — ignition (17M12)	1
				con ignition (17/W12)	1

Plate 20—continued

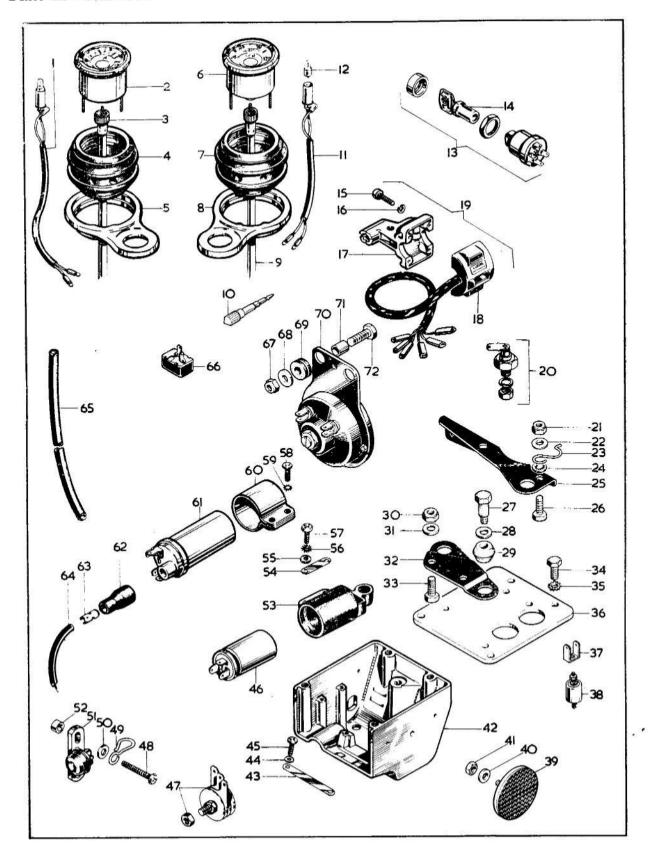


Plate 20-continued

ELECTRICAL EQUIPMENT (PART 2)

Model	Key No.	Sp	ares Number	Description		Per Se
, , , , , , , , , , , , , , , , , , , ,	***	BSA No.	Makers No.			-
MX	61*	19-0456		Coil — energy transfer ignition		1
MX	61*	83-3306		Bracket — coil mounting		1
MX	61*	14-0214		Bolt — coil and bracket (\frac{1}{4}" UN.F. \times 4")		1
MX	61*	14-0104		Bolt — coil to bracket $(\frac{1}{4}" \text{ UN.F.} \div \frac{5}{8}")$		1
MX	61*	14-0213		Bolt — bracket to frame $(\frac{1}{4}" \text{ UN.F.} \times 3\frac{1}{2}")$		1
MX	61*	14-0102		Bolt — condenser fixing $(\frac{1}{4}'' \text{ UN.F.} \times \frac{5}{8}'')$		1
MX	61*	60-2427		Washer — condenser fixing $(\cdot 281'' \times \cdot 465'' \times \cdot 064'')$		1
MX	61*	14–1301		Nut — coil bracket, frame, condenser fixing	• •	4
tiss h	62		54949011	Rubber cap — high-tension lead		Ī
ΓSS H	63		421863	Clip — high-tension lead contact	3 # 3 # 3	1
ΓSS	64		54956424	High-tension lead		1
Н	64		54956466	High-tension lead (suppressed)		1
r ss h	65	68-9163		Battery vent pipe	80.50 90.50	1
r ss h	66	19-1055	35048	Flasher unit (8FL)	200	1
ΓSS H	67	14-1301		Nut — horn fixing $(\frac{1}{4}" \text{ UN.F.})$	12.20	2
Г SS Н	68	60-2347		Washer — horn fixing (·270"×·625"×·040")	4
ΓSS H	69	60-3161		Grommet — horn fixing		2
ΓSS H	70	19-2086	70228	Horn — 6H, high note	***	2
Γ _ι SS Η	71	83-3604		Distance piece — horn fixing	.,	1
rss H	72	14-0103		Bolt — horn fixing $(\frac{1}{4}" \text{ UN.F.} \times \frac{3}{4}")$		2
r SS H	*	19-1776	54027029	Battery (PUZ5A)		1

*Not illustrated.

Note:—Where no B.S.A. part number is quoted, that part is available only from the manufacturer.

Plate 21

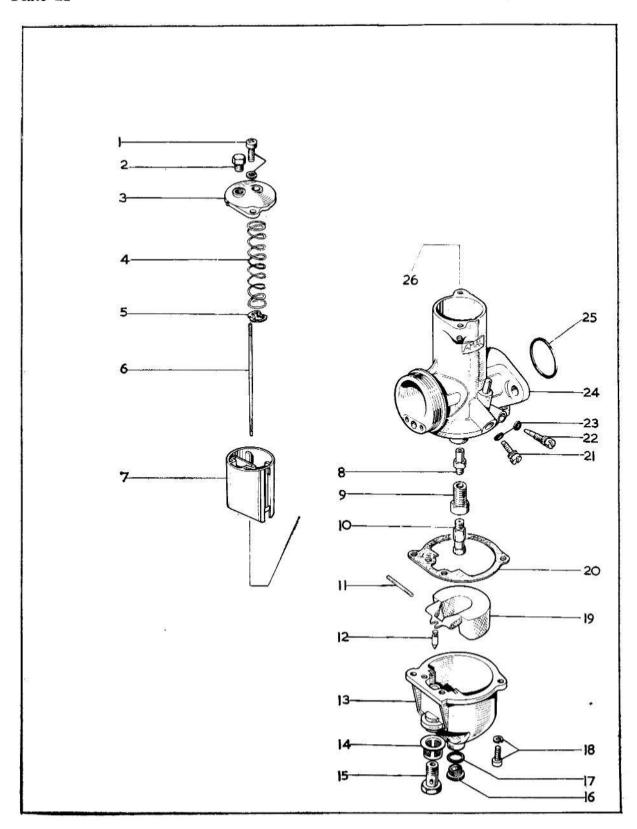


Plate 21

CARBURETTER

Model	Key No.	Spar	es Number	Description	Per Se
		B.S.A. No.	Makers No.		****
T SS H MX	(1	19-3093	622/086	Screw and washer — top cap	. 2
T SS H MX	2		4/137A	Caracia alica de la caracia	. 1
T SS H MX	3		928/097	Cap — mixing chamber	. 1
T SS H MX	4		622/131	Spring throttle	. 1
T SS H MX	5	19-3095	622/067	Clip — throttle needle	. 1
T SS H MX	6	19-3137	622/124	Needle — throttle	. 1
T SS H MX	7	19-3127	928/060	Throttle slide (No. 3½ cutaway)	ř
T SS H MX	8		622/122	Needle jet (·106)	Ť
T SS H MX	9		622/128	Jet holder	¥
T SS H	10		376/100	Main jet (200 c.c.)	
MX	10		376/100	Main int (250 a a)	. 1
T SS H MX	11	19-3116	622/071	Float spindle	
r ss h mx	12	19-3105	622/068	Float needle	10
T SS H MX	13	19-3143	622/055	Float chamber	. 1
T SS H MX	14	19-3048	376/093	Fuel filter	
T SS H MX	15	19-3103	622/078	Banjo bolt	
T SS H MX	16	19-3144	622/147	Drain plug	8
T SS H MX	17		622/151	Washer — drain plug	841
T SS H MX	18	19-3093	622/086	Screw and washer — float chamber to body .	•
гss н мх	19	19-3102	622/069	Float	1340
ГSS H МХ	20	19-3106	622/073	Gasket — float chamber	: 0020 (4•1):
ГSS H МХ	21		622/077	Screw — throttle stop	
ΓSS H MX	22		622/076	Adjusting screw pilot air	290
T SS H MX	23	19-3098	622/082	"O" ring — pilot air and throttle stop screws.	
ГSS H МХ	23	19-3090	622/101	"O" ring — carburetter flange	350
ГSS Н	24		R930	Carburetter body	200
MX	24		R932	Carburetter body	1
ГSS Н		19-2430	R930/2	Carburetter complete	. 1
MX		19-2429	R932/18	Carburetter complete	241
r ss h mx		19-2834	13/163	Washer — carburetter banjo	9
SS H MX		71-1860		Adaptor — carburetter to air intake	*
SS H MX	25	19-3090	622/101	"O" ring — carburetter to head	

Plate 22

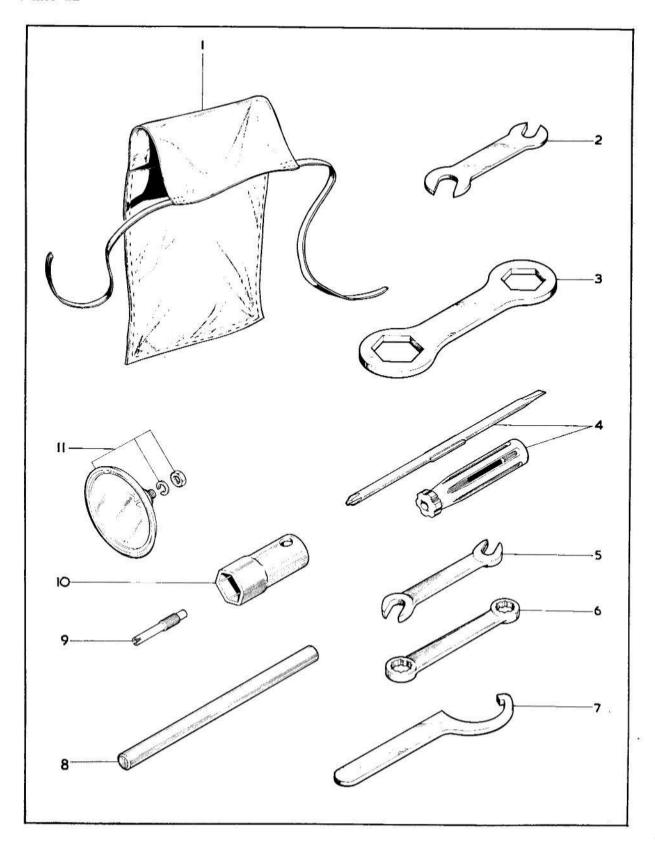


Plate 22

TOOLS — ACCESSORIES

Model	Key No.	Spares No.		Descr	iption					Per Se
T SS H	1	65-9132	Spanner		••	• •		87.9		1
T SS H	2	60-0767	Screwdriver set	**	• •	XXX	**	*.*		1
Н	3	68-9464	Plug spanner							1
T SS H	4	60-2184	Suspension unit "C" span	ner			• •	• •		I
T SS H MX	5	60-3711	Tommy bar	٠.	**					1
T SS H	6	60-1911	Tommy bar	* *	D 41	• •	• •	*3*	00000	Ì
T SS H	7	68-9467	Tyre valve key	* *	**	99	**			1
Н	8	19-5390	Licence holder complete	٠.	••			• •		1
T SS H	9	75–9089	Tool roll			• •	••		• •	1
T SS H		60-2114	Tool roll complete with to	ols	* *	*.*				I
T SS H		60-2084	Open-ended spanner	••	* *	***	* *	***	* *	1
T SS H		60-1907	Ring spanner — small		••	• •	• •			1
T SS H		60 3647	Ring spanner — large							1

A COMPLETE RANGE OF B.S.A. SERVICE TOOLS IS CONTAINED IN THE SERVICE TOOL CATALOGUE, PUBLICATION No. 00-5726, AVAILABLE UPON REQUEST

NUMERICAL INDEX

Spares number	Page Key number number	Per set	Spares number	Page Key number number	Per set	Spares number	Page Key Per number number set
00-3174	5	e service	14-0302	9 5	2	14-1619	9 19 2
00-3174	200 Name of the control of the contr		14-0302		-	14-1635	
00-3316		• 35=33	14-0302	Annual Property on the second second	-	14-1901	Annual Control of the
					100		
00-3316			14-0302	42 44	G.	14-1901	
00-5220	5	. —	14-0302	43 44		14-1901	17 33 4
00-7007	5 — .	. —	14-0302	59 28	100	14-1901	39 19 1
00-7009	5		14-0302	61 42		14-2203	37 37 5
02-0370	37 — .	. 1	14-0304	11 41		14-6101	33 30 1
		3 (3)	14-0305	51 28	1	14-6101	55 38 1
02-0443	9 1 .		14-0401	27 22	1	14-6101	67 34 4
02-0525		27/27	14-0401	39 23	1	14-6102	15 41 1
02-0525	13 2 .		14-0402	9 5	2	14-6114	53 5 2
020525	17 32 .	-	14-0404	63 12	2	14-6219	13 19 3
02-0923	13 20 .	. 3	14-1019	43 47	-	14-6219	41 4 4
02-0923	17 2 .	. 2	14-1203	41 25	~	14-6502	. , 15 35 4
02-0923	17 7 .		14-1301	17 9	- 1	14-6606	23 14 2
02 0923	65 28 .	. 3	14-1301	22 24	104	14-6606	26 47 1
02-2138	35 10 .	. 1	14-1301	21 20		14-6608	
02-2138	35 17 .	- 1	14-1301		100	14 6610	22 0 4
02-2138	41 16 .						
02-2138	41 26 .		14-1301	35 15		14-6610	25 46 1
02 2150	4 20 .		14-1301	37 —		14-6610	27 11 8
03 0101	59 38 .	. 1	14-1301	39	1	14-6611	25 37 1
03-0101	59 41 .		14-1301	39 17	2	14-6612	25 39 1
03-0101	61 50 .	4 E	14-1301	49 9	5	14-6612	25 57 2
0.000	** ***		14-1301	53 25	2	14-6614	25 40 1
14-0101	37 — .	. 2	14-1301	53 ,. 27		14 7308	41 31 1
14-0101	39 — .		14-1301	53 31	-	14-7804	27 29 1
14 0101	53 20 .		14-1301	55 —			
14-0101	53 24 .	7 g	14 -1301	55 37	100	15-5155	9 3 1
14-0101	55 35 .		14-1301	02222 NO. 100	-	15 5155	
14-0101	EE 40	- 20	14-1301			15 5155	37 43 4
			100000 000000000	POST (SEED) DEPEND OF SEED AND	-	10 0456	(0) (1)
14 0101			14 1301	65 21		19 0456	69 61 1
14-0101	. 67 . 33 .		14-1301	., 65 30 .		19-0916	., 67 51 1
14-0102	39 — .		14-1301	69 61 .		19-1054	. 63 1 1
14-0102	39 — .		14-1301	69 67 .		19-1055	69 66 1
14 0102	39 6 .		14 1302	9 16 .		19 1067	63 36 4
14-0102	55 46 .	. 2	14-1302	37 36 .	1	19-1068	63 31 4
14-0102	65 26 .	. 2	14-1302	21 17 .	1	19-1077	67 53 1
14 0102	69 61 .	. 1	14-1302	29 27 .	4	19-1088	63 3 1
14-0103	35 16 .	. 1	14-1302	31 37 .	7	19 1095	63 13 1
14-0103	20 11	. 2	14-1302	33 12 .		19 - 1096	. 63 . 17 . 1
14-0103	53 17 .	-	14-1302	35 5 .		19-1245	63 21 1
14 0103		-	14-1302	25 243	3	19-1249	(2) 10 1
14-0103	TO	200	14-1302	0.0	10 Tag	19-1259	AND DESCRIPTION OF THE PROPERTY OF THE PROPERT
14-0103	40 41	ī	14-1302	22 46	2	19-1262	10 00
	100 CONTROL OF STATE			57 0	•		6.5 1.7
14-0113	CO	. 1	14-1302	53 8 .		19-1269	65 13 1
14 0113	59	. 2	14-1302	59 — .	2	19-1270	63 18 1
14-0114	29 21 .		141303	29 22 .		19-1271	. 63 . 20 . 1
14-0114	53 2 .		14-1303	29 32 .		19-1275	63 1 1
14 0115		. 1	14-1303	33 5 .	. 1	19-1276	63 3 1
14-0116	37 42 .	. 1	14-1303	33 27 .	. 4	19-1332	., 7 ., 9 ., 1
14-0126	29 4 .	. 2	14-1303	35 9 .		19-1332	65 19 1
14-0126	51 46 .		14-1303	35 20 .		19-1333	61 54 1
14 0134	2.2	. 1	14-1303	35 24 .	~	19-1333	. 65 . 19 . 1
14-0207	40 4		14-1303	4.4	00 000	19-1334	65 10 1
14-0208	22 22		14-1303	4.0	w 👸	19-1337	
14-0208	444			4.5		19-1339	
	(0)	M2 (2)	14-1303	45 19 .	10		55 48 2
14-0214	69 61 .		14-1303	47 28 .		19-1340	63 18 1
14-0216		. 2	14-1303	51 25	1	19-1345	67 39 2
14-0216	35 28 .		14-1303	51 44 .	. 1	19-1363	65 17 1
14-0218	35 33 .	. 1	14-1304	29 29 .		19-1364	65 17 1
14 0221	33 28 .		14-1304	33 9 .	-	19-1715	67 47 1
14-0234	33 24 .		14-1304	45 9 .		19-1735	65 20 1
14-0236	41 2 .	200	14-1304	45 13 .	24 🙀	19-1747	67 38 1
14-0239	43 36 .		14-1307	51 23 .		19-1776	69 — 1
14-0240	43 36 .	2	14-1401	17 21		19-1847	(7 20 1
		And And	1-7-1-401	1/ 31 .		17 104/	6/ 38 1

Spares number	Page Key Per number number set	Spares Page Key Per number number number set	Spares Page Key Per number number number set
19–1852	23 24 1	19-8955 65 6 1	24-1088 33 20 2
19-1858	67 46 1	19-8958 65 6 1	
19-1881	67 61 1	19-9080 65 10 1	24–1088 51 34 1
19-1906	23 18 1	10 0000	27-6810 45 1 40
19-1922	23 18 1	10 0101	27 (010
19-2086	40 70 0	10000	27-6810 47 16 40
19-2429	2	10 0110	27-6810 49 18 40
9-2429	71	19-9110 65 3 1	27-8560 39 18 2
19-2430	150 CA 1000 TO 1000 TO	19-9223 49 15 1	27-8560 53 30 1
		19-9224 49 15 1	27-8560 55 34 4
19-2430	\cdots 7! $\cdots = \cdots$ 1	19–9526 57 12 1	27-8560 55 43 2
19-2763	61 55 1		
9-2834	71 $$ $ $ 1	region/treatmental states and	S CONTRACTOR LA PROPERTO
9-3048	71 14 1	21-0578 41 11 1	29-0541 17 10 1
9-3082	., 61 61 1	21-0597 17 19 2	29-0541 39 21 2
19-3083	61 60 1	21-0671 29 20 1	29-0541 65 24 1
19-3084	61 58 1	21-0755 29 12 1	29-0541 67 35 4
19-3085	61 57 1	21–1809 41 8 2	
9-3086	61 59 1	21-1872 13 17 1	20 2210 67 50 2
9-3087	61 56 1	21 1900 17 2 2	29-3319 6/ 59 2 1
9-3090	71 22 1	21 1004 15 10	20 2057 10 2
9-3090		21 1005	20 5052 45 20 14
9-3093			29–5853 45 30 16
9 - 3093	71 10 3	21 1000 25 60	29 7583 35 31 2
9-3095		21-1899 25 69 1	
		21-1908 37 36 1	
9-3098	71 23 2	21-1930 67 45 2	37 0653 45 7 1
9-3102	71 19 1	21 - 1943 27 25 1	37-0653 45 33 1
9-3103	71 15 1	21–1999 61 51 1	37-0653 47 3 1
9-3105	71 12 1	21–2015 29 26 1	37-0653 47 10 1
9-3106	71 20 1	21-2033 11 39 4	37 0/53
9 3116	71 11 1	21 2034 11 16 2	27 0062 10 11
9-3127	71 7 1	21 2020 12 20 1	37 1337 45 34
9-3137	71 (21 2042	
9-3143	71 13 1	21 2014	37-1237 47 2 1
9 3144		21 2045 25 12	37 1340 49 2 1
9-5305	33 30	21 2045 35 12 1	37-1340 49 11 1
9-5390		21-2048 57 8 2 21-2060 31 43 2	37–1467 51 31 1
			37–1481 45 32 1
9-6060	59 — 1	21 2062 41 18 2	37 1481 47 4 1
9 6061	59 — 1	21-2063 45 15 1	37-1654 49 12 1
9-6062	59 — 1	21-2064 57 — 4	37–2058 45 23 1
9-7221	61 53 1	21-2066 15 54 1	37-2058 47 24 1
9-7222	57 12 1	21-2067 67 57 2	27 2005
9-7223	57 11 1	21 - 2067 67 58 2	27 2220 51 40 2
9-7241	57 11 1	21 2077 22 0 2	27 2460 40 47 4
9-7241	61 62	31 3003	27 2604
7456	22 22 2	21 2004 25 22	37-3584 45 3 1
97458		[- '''''''''''''''''''''''''''''''''''	37-3655 47 34 1
9-7460	22 22 2	21-2102 43 48 8	37–3694 45 18 1
9-7466 9-7466	33 22 2	21-2105 33 2 1	37–3695 45 38 10
	47 35 2	21-2109 59 27 2	37–3696 45 37 10
7467	47 36 10	21–2109 59 27 2	37–3697 45 36 20
7474	33 23 2	21-2111 17 34 1	37–3704 45 24 1
7606	11 6 1	21-2117 21 24 2	37-3724 51 22 10
7616	11 6 1	21–2128 65 27 3	37-3725 49 21 10
-7641	11 5 1	21-2133 9 27 2	
7707		21 2121	27 2724
-7740	51 42 2	21 2125 0 12 2	37 3736
-7741	47 21 2		37–3735 5 — —
-7741 -7742		21-2137 31 47 2	37-3735 47 — 1
	47 20 2	21-2153 27 14 2	37–3741 49 5 1
-7743	. 47 . 18 . 2	21-2160 29 11 1	37–3749 49 3 1
-7744	47 18 2 47 19 2 47 38 2	21-2160 29 15 2	37-3750 49 14 1
7745	47 38 2	21-2166 59 — 2	37-3751 49 13 1
9-8019	15 51 1	21-5403 23 30 1	37 3753 40
9-8683	27 32 1	recommendation while some till MMI (1.00) &	
-8698	49 6 1		27 2750 45 0 1
9-8701	40 6	24 0036 13 13	37–3759 45 8 1
	40 (24-0036 13 13 1	37–3759 47 11 1
9-8711 9-8952	49 6 1	24-0563 11 7 2	37–3761 47 23 2
841/	65 6 1	24-0724 13 21 1	37–3762 47 22 2
9-8953	65 2 1	24-0724 15 37 1	37-3780 5 — —

Spares number	Page Key number number	Per set	Spares number	Page Key number number	Per set	Spares number	Page numberTn	Key umber	Per
373780	49	1	40-0159	11 2	,	40-3283	25	55	1
37-3784	49 19 .	i	40-0159	11 4	2 2	40-3291	21	20	i
37-3785	47 17	- 20	40-0162	11 1	2	40-3292	19	19	1
37-3785	10 10	0.00	40-0208	0 0	ī	40-3292	25	E 2	î
37-3791			40-0222	22	1	40-3321			1
37-3791	100 Apr 100		40-0222	25 26	3	40-3323	2.	10	1
			40-0242	ANY DANS DANS DAYS		40-3323	1000 HOLDER TO THE REAL PROPERTY AND ADDRESS OF THE PROPERTY AND ADDRESS OF THE PROPERTY AND ADDRES	40	37.1
37-3792	5 — .	•		1.7 1.7	2				1
37-3792	., 45 — .		40-0243	15 46	ļ	40-4850	35	22	2
37-3793	., 5		40-0246	15 44	6	40-8085	59	39	2
37–3793	45 31 .	. 1	40-0292	II II	1	40-8322	39	29	1
37–3795	45 2 .		40-0294	11 43	2	40-8323	39	30	- 1
373796	45 4 .	. 1	40-0296	11 10	ı	40-8331	39	27	1
37-3796	47 6 .	. 1	40-0309	9 11	1	40-8657	57	13	- 1
37-3797	45 6 .	. 1	40-0385	23 12	1	40-9190	15	47	1
37-3797	47 8 .	. 1	40 0394	19 1	2	520,000			
37-3798	45 26 .		40-0417	9 4	1	41-0143	15	49	. E
37-3799	45 25 .		40-0455	13 30	1	41-0146	15	50	- 1
37-3804	45 27 .	2	40 0679	23 9	1	41-0551	11	23	î
37-3816			40-0682	22 20	2	41-0560		20	i
37-3817			40-0683		2	41-0565			. 1
37-3848	10 10 10 10 10 10 10 10 10 10 10 10 10 1		40-0705	12	1	41-0567		33	1
37–3848	54140 GM 100 100		40 0862	Annu the tree to the	1	41 0569	10.00		i
		* ·		0 11					
37-3857	51 35 .		40-0968		2	41-0588	11	21	2
37-3870	51 37 .	200	40-0969	9 33	2	41-0603	!7	11	1
37–3872	51 36 .		40 0977	23 3	1	41 0609	17	20	4
37-3877	51 27 .		40-1033	17 4	1	41-0639	11	40	
37 3880	51 32 .	. 1	40-1037	21 27	1	41-0673	13	4	1
37-3907	5 – .		40-2705	39 —	1	41-0706	17	25	1
37-3907	49 7 .	. 1	40 2705	39 15	4	41-0807	11	3	1
37-3908	5 – .		40-3007	19 9	1	41-3045	19	21	2
37 - 3908	49 7 .	. 1	40-3019	19 6	1	41-3054	19	23	1
37-3909	49 12 .		40-3020	19 4	ı	41-3063	19	7	1
37-3925	51 38 .	24 Q	40 2032	21 21	i	41 3065	19	8	î
37-3926	51 39 .	50 <u>(i)</u>	49-3033	21 22	i	41-3068	19	17	i
37-3932			40-3042		i	41-3070		16	1
37-3957	2016의 경찰 취후 다양, 11		40 3043			41-3072	20 CO	10	1
		_		COLUMN STATE AND STATE OF STATE	3 55		170.000 P. 100.00		1
37-3957	49 — .	. 1	40-3044	21 7	2 2	41 2073	19	13	. !
37-3958	5		40-3044	53 12		41-3074	19	18	1
37-3958	49 — .	. 1	40-3045	21 6	1	41-3078	19	15	.]
37-3959	5 — .		40 3051	17 38		41-3089	19	8	2 1
37-3959	49 — .	. 1	40-3059	21 13	2	41 3091	27	26	14
37-3960	5		40-3061	21 15	1	41-3092	17	36	- 1
37-3960	49 — .	. 1	40 3073	23 23	1	41-3094	17	36	- 1
37-3969	45 39 .	. 1	40 3084	25 43	1	41 3209	27	41	· 1
37-3969	47 39 .	1	40-3085	25 44	1	41 3212	27	31	8
37-3970	45 39 .		40-3119	19 6	1	41-3215	$\frac{1}{2}$	27	4
37-3970	47 20		40-3120	19 6	i	41-8011		4.5	1
7-3977			40-3121	26 50 100 5000 1000 26 1			61	45	
	4.7 3.2		40-3126		1	42-0157	41	5	
37-3986	47 36			1.00			A =	5	-
7-3987		. 1	40-3127			42-4925	35	0.00	
7-3991	5 — .	. –	40-3150	27 36	Į	42-5836	45	21	. !
37-3991	49 — .	. 1	40-3155	21 14	2	42-5840	51	43	16
7-3092	49 5 .	. 1	40-3193	21 9	2	42-8017	61	49	, 1
7-3996	47 27 .	. 1	40-3194	21 11		42-8611	61	62	
7-3997	47 37 .	. 1	40-3206	27 33	25				
7-4014	47 31 .		40-3220	27 17	5	47-9030	67	49	, Ì
37-4034	51 27 .		40-3221	27 20	1			H1004 1505/	
37-4049	51 32 .		40-3227	27 21	i	53-3049	23	1	. 1
7-4071	7.1		40-3233	27 10	5	THE RESERVE OF THE PARTY OF THE			
7-40/1	. 51 . 41 .		40-3234	27 10	i	54-0042	23	26	
10 0220	22 7				1			26	0
10-0028	23 7 .	. !	40-3258	19 11		54-8003	37	15	
10-0148	!! !3 .	. 2	40-3262	19 12	ij	54-8006	31	45	
10-0156	11 44 .	. 2	40-3265	19 20	1	54-9017	55	50	
10-0157	11 9 .		40-3272	25 62	1	950 2059000 950 2059000		\$250A	
40-0157	35 25 .		40-3273	25 63	1	57-0280	45	35	, ,
0-0157	51 45 .	. 1	40-3277	25 50	1	57-0280	47	1	
		. 2	40-3282	25 59	1	57-0948	17	5	

number ————	Page Key number number	Per set	Spares	Page Key Per number number set	Spares	Page Key Per number number set
57-2166	27 1	1	60-2332	29 30 1	60 2726	
57-2641		i	60-2332		60-3736	57 23 2
	25 10			. 45 . 10 1	60-3745	27 12 1
57-2642	25 48	1	60-2332	45 14 1	60-3752	61 67 1
57-2646	25 42	1	60-2333	41 19 2	60-3755	26 50 .
57-2652	23 31	1	60-2336	41 30 1	60-3817	
57-2750	25 54	1	60-2338	41	00-3617	57 7 1
57-2759		1		41 9 2	V marazo managonanan	
	1976 - 전환경() 12 전 전 : 112() 121()	1	60-2339	33 11 1	62-0263	21 26 1
57-2764	23 31	1	60-2340	47 29 1		
57-3764	25 67	1	60-2347	31 42 4	65-2494	9 23 2
57-3850	21 8	1	60-2347		65-2495	0 -
57-3854	21 22	1	69-2347	40 40		. 9 . 24 . 2
57-3872				69 68 4	65-5883	15 40 1
		1	60-2348	53 4 2	65-5904	45 28 2
7-3874	19 13	1	60-2348	53 7 2	65-9132	73 1 1
7-3876	19 5	1	60-2363	25 (0)		
7-3877	19 14	1	60-2364		66 0403	11 10
7-3931					66-0492	11 18 1
		1	60-2364	25 45 1	66-3074	25 68 2
7-4019	27 16	1	60 2391	55 49 2	66 3074	27 15 2
57-4121	27 24	4	60-2391	(7 10 2	66-7518	1.6 43
7-4189	27 22	i	60-2417	22 21	\$2000 m \$2000 0000 5000	
				33 31 1	66-9049	59 24 12
7-4200	27 35	1	60-2427	31 49 2	Sec. 20	
7-4302	5		60 2427	39 — 2	67-0645	47 30 2
7-4302	27 –	1	60-2427	20 20 .	67-1236	
7-4303	37	í				21 1 1
			60-2427	53 16 4	67-1391	17 21 1
7 4306	17 36	1	60 2427	69 61 1	4	
7-4336	25 61	1	60-2428	9 6 9	68-0155	11 8 2
7-4338	25 49	1	60-2428	42 45 0	68-0289	H IN 되었 1665
7-4339		i				
	000000 TOTAL DANS TOTAL DATE	32	60-2428	59 26 2	68-0289	23 4 1
7-4341	25 52	1	60 2428	59 — 4	68-0331	23 22 1
7-4342	25 51	1	60-2431	51 29 1	68-0331	
7-4343	23 16	1	60-2568	15:10 및의 16:5 (전)및 25:14 및	68-0597	53 11 3
7-4344	10 10	í				37 38 5 53 11 2 27 5 1
	to be seen than the account	27	60-2600	65 4 1	68 0839	
7 4357	23 32	1	60 2600	65 7 1	68-0931	9 21 2
7 -4452	25 64	1	60-2601	39 2 1	68-0938	17 18 3
7-4454	21 16	1	60-2630		1 1000000 10000000000000000000000000000	
7-4507	the second second second second	4			68 4577	31 41 1
		85	60-2632	45 5 1	68-4597	31 39 1
7 4508	27 39	1	60 2632	47 7 1	68-4708	33 1 1
7-4510	27 42	1	60-2639	47 25 2	68-4835	75 20 2
7-4511	27 40	1	60-2683		68-4925	30 6
				CARLOS CONTROL DE CONT		
0.0767	72		60 2683	45 20 1	68-5050	41 7 1
0-0767	73 2	1	60-2724	21 19 1	68-8013	61 46 1
0-1841	33 19	2	60-3143	57 10	68 8016	1997 (1998) 1991 [1997 1971 19
0-1841	51 33	1	60-3144	SECURIT SECURIT CONT. TAKEN SECURI		71
0 1907	100000 HE 1000 HOUSE HOUSE	1		57 33 3	68-8019	. 61 . 47 . 1
	77.7	1	60-3158	57 23 2	68-8343	39 31 4
0-1911	73 6	1	60-3159	39 9 2	68-9115	39 8 2
0-2083	57 4	1	60-3160	39 12 2	68 9163	69 65 1
0-2084	73 –	1	60-3161	AND DESCRIPTION OF THE PERSON NAMED IN COLUMN TWO IS NOT THE PERSON NAMED IN COLUMN TWO IS NAMED IN COLUM		
0 2114	77	ì			68-9464	73 3 1
		1	60-3160	39 12 2	68-9467	73 7 1
0-2184	73 4	1	60-3161	39 16 2		
0-2242	57 1	1	60-3161	(0 (0 0	70-1670	21 2 1
)-2243	27 10	i	60 3242			21 2 1
		1		53 6 2	70-3751	
2320	23 33	1	60-3313	55 51 1	70-3789	15 45 1
)-2320	49 8	5	60-3370	55 — 5	70-6026	10 24 1
0-2322	33 26	4	60-3483	20		
)-2329	24 40			59 — 1	707351	59 33 2
	AND SECTION SECTION	2	60-3499	57 13 1	70-7354	23 27 2
0-2329	33 32	1	60-3530	17 35 1	70-7821	0 17 1
) –2329	53 28	4	60-3535	57 7 .	70-7850	
)-2329		2	60-3536	20 10 1		17 00 1
0-2329	(2		39 10 1	70-8315	17 27 1
		2	60-3583	57 10 1	70-8737	23 25 1
)-2329	65 31	2	60-3585	57 3 2	70-8770	20 16 2
)-2330	9 7	9	60-3586		70-8770	
0-2330	31	í				29 19 2 29 23 2
	21 26		60-3627	65 29 3	70-8770	29 23 2
0-2330	31 36	2	60-3647	73 — 1	70-8782	27 2 2
	29 33	2	60-3657	67 1 1	70-8896	
)-2331		ĩ		47 44		
	45 17				1 70 0707	17 0
)-2331	45 17		60-3669	47 13 1	70-9382	13 9 1
)-2331)-2331	45 22	1	60-3711	73 5 1	70-9382	12 17 1
0-2331 0-2331 0-2331 0-2331 0-2332				77 6 .		

Spares number	Page Key number number	Per set	Spares number	Page number r	Key number	Per set	Spares number	Page numbe	Key er number	Per set
70-9430	13 11	I.	71-2237	5			82-9430	39	28	1
70-9431	13 14	i	71-2370		3	1	82-9782	0.00		î
70-9526	23 10	2	71-2401	2.7	41	î	02-7/02	61	48	3.00
70-9800	27 3	ĩ	71-2402	3.7	47		83-0002	59	32	-
. 0 , 000			71-2513			2	83-1547			2
71-1065	27 28	1	71-2547	10	26	1			• 0	
71-1147	Manager Company of the Company of th	1	71-2549	BEAR STREET	27		83-1969	33	18	1
71-1148	and the second second second				m 177		83-2005	29	17	1
71-1165		2 2	71-2567	13	27		83-2006	29	25	1
71–1166	0 36		71-2586	5			83-2006	39	24	1
	9 26	4	71-2586	11			83-2006	39	24	4
71-1199	11 22	1	71-2592	9	17	1	83-2007	41	22	2
71-1218	11 38		71-2593	9	18	1	83-2012	33	15	2
71-1219	11 33	1	71-2649	15	36	1	83-2014	29	24	1
71-1271	19 22	1	71-2650	15	38	1	83-2015	29	18	1
71-1418	27 34	1	71-2652	25	71	1	83-2018	29	3	1
71-1419	15 43	1	71-2656	21	25	1	83 2040	35	18	1
71-1420	27 6	1	71-2658	21	28	1	83-2204	29	2	4
71-1421	9 18	1	71-2725	37	35	1	83-2209	41	14	4
71-1422	13 22	1	71-2745	11	30	1	83 2211	41	12	2
71-1423	23 35	1	71-2747	11	19	i	83-2212	33	21	ī
71-1424	17 29	ì	71-2771		20	ì	83-2218	20	THE COLUMN TWO IS NOT	i
71-1429	0 0	i	71- 2839	CO. 10 10 10 10 10 10 10 10 10 10 10 10 10		i	83-2220		and the same of th	1
71-1616	9 8	i	71-2840			1	83-2224	2.2	20	5.5
71-1619	27 7	i			0.00	1		33	29	1
71-1620	12 26	2	71-2841	13	10	1	83-2228	31	51	1
	the second secon		71-2894	35	34	2	83-2233	33	13	2 2 2
71-1623	9 31	1	71 2895	37	35	. !	83 2244	33	16	2
71-1624	11 32		71 2899	9	14	1	83 2245	33	17	
71 -1625	11 42	1	71-2901	37	- 0 00	1	83-2266	51	24	1
71-1626	9 22	1	71-2923	15	50	1	83-2507	39	13	1
71-1627	9 10	1	71 2927	27	10	1	83 2616	35	19	1
71-1629	13 8	1	71-2932	27	13	1	83-2621	59	25	1
71-1630	13 8	1	71-2933	17	30	1	83-2660	45	12	1
71-1631	15 39	1	71-2938	9	36	1	83-2669	67	54	i
71-1632	11 28	2	71 2946	25	56	1	83 2670	67	43	1
71-1634	13 7	1	71 -2970	11	29	2	83 -2671	2.1		i
71-1635		1	71-3001			-	83-2674	2.2	AND SERVICE STATE	1
71-1638	0 30	î	71-3001	10000	16	1	83-2693	-	7.07	1
71-1675		S#2	71-3148	44			83 2721	**	45	- 1
71 1675	200 July 201	1	71-3140	9	14	1		6.3	35	- 1
		1	75 0176	20	20		83-2726	53	29	
71-1676	11 27	1	75-0176	29	28	8	83-2727	55	36	- 1
71-1677	11 25	1	75 0208	67	48	2	83-2728	53	26	1
71-1678	11 26	1	75 0257	23	5	1	83 2742	59		1
71 1680	13 27	1	75-2719	35	34	2	83-2745	59		2
71-1681	11 24	1	75-9089	73	9	1	83-2746	59	25	1
71-1710	37 41	1					83 2776	59	36	1
71-1731	15 53	1	76-0012	11	15	2	83-2781	35	8	1
71-1732	9 15	1	76-0101	29	1	4	83-2785	39	7	4
71-1735	9 20	1	76-0101	39		1	83-2800	59	31	1
71-1736	9 12	î	76 0271	23	17	i	83 2800			2
71-1860	71	i	76-0293	67	4.4	2	83-2801			1
71-1863	2		76-0293	· · ·		2		59	31	1
71–1803					55		83-2834	53	9	1
	1.0	-	76-0528	25	65	1	83-2934	53	23	
71-1870	15 34	1	76 4116	27	4	4	83-2937	39	· 1 ·	1
71-1989	9 28	2	76-4120	59	40	l .	83-2938	39	11	1
71-2114	37 40	1	76-9110	59	29	2	83-2980	61	66	1
71-2115	17 24	1					83-2984	5		-
71-2119	17	1	82-4717	55	33	1	83-2984	29	7	1
71-2119	17 12	1	82-4717	67	41	2	83-3013	35	8	1
71-2121	17 15	1	82-6981	65	14	1	83-3014	33	14	2
71-2122	17 23	1	82-7071	59	37	î	83-3015	35	11	ĩ
71-2123	17 13	i	82-7044			2	83-3017			î
71-2124	177 222	i	82-7387	27	40	î		25		
71-2152	1.1	2	82-8245	4.3	27	53244	83-3032	35	32	2
	Active Section 10 to 11 to 10 to 11 to 10			43	37	1	83-3035	39	4	1
71-2155	11 35	1	82-8245	53	18	1	83-3040	59	30	1
71-2167	11 34	1	82-9004	31	40	1	83-3042	61	44	1
71-2177 71-2234	9 14	1	82-9046	41	21	2	83-3046	29	6	1
	5 —	-	82-9222	61	65	2	83-3068	61	52	1

Spares number	Page number ni	Key Per umber set	Spares number	Page Key number number	Per set	Spares	Page Key number number	Per set
83–3069	£1	52	07 0722					
	61	52 1	97–0722	41 6	2			
3-3076	39	33 1	97-2266	41 10	1			
3-3077	39	25 1	97-2270	41 28	1			
3-3078	39	32 1	97-2270	53 19	1			
3-3092	35		97-3682	41 20	1			
3-3094	35		97-3893	42 42	2			
3-3095	3.5	4 2	97-3894		2			
3-3165	2000			43 42	2			
	33	4 1	97-3894	53 21	1			
3-3170	33	10 1	97-3947	43 46	2			
3-3174	55	47 1	97-3985	41 13	1			
3-3179	61	64 1	97-3987	41 27	1			
3-3180	59	34 1	97-3996	43 35	2	E .		
3-3212	55	44 2	97-4001	43 50	2 2 2			
3-3254	55	39 1	97-4002	42 51	-			
3-3299	20		97-4003	43 30	-			
3-3305	20	•		43 39	2 2			
	39	!	97-4004	43 32	2			
3-3306	69	61 1	97-4007	43 52	2			
3 3473	39	I	97-4009	43 34	2			
3-3474	39	1	97-4010	43 38	2			
3-3475	39	1	97-4011	42 52	2 2 2 2			
3-3476	39	i	97-4012	40 44	2			
3 -3523	51		97 4020	43	2			
3-3525		27 2		67 14	2			
	30		97-4021	53 14	4			
3-3541	39	3 1	97-4022	., 53 15	4			
3 3543	65	23 2	97 4026	41 1	1			
3-3554	31	46 1	97-4026	65 5	1			
3-3556	29	14 1	97-4026	65 8				
3-3563	61	66 1	97-4028	42 57	100			
3604	60	71	97-4031	41 33	2	1		
-3605	20		97-4032		2			
-3632		77.25			1			
	2.5	5 1	97–4033	43 49	1			
3-3638	35	26 1	97-4048	41 17	1			
3 3721	39	4 1	97 4050	41 17	1			
-3793	33	7 1	97-4052	53 13	1			
-3811	67	36 1	97-4062	57 6	1			
3813	67	32 1	97-4072	53 3	1			
3-3814	65	25 1	97 4075		i			
3-3838	20	25 1	97-4076	42 22	,			
3-3840	20	24			2			
	100000	22	97-4112	57 5	4			
3866	59	25 1	97-4115	41 13	1			
3-3875	61	63 1	97 4127	53 13	1			
3-3937	29	18 1	97-4166	43 54	2			
3-3945	59	35 1	97-4173	57 6	1			
3-3946	59	35 1	97 4247	63 10	1			
-3996		2021 AND 1021	97-4248	63 37	2			
3-3996	20	7	97-4258	12 55				
3998	20	21 1	100 March 1990	43 55	2			
			97-4297	59 24	6			
-4092	53	23 1	97-4317	41 3	1			
-4103	67	42 1	97-4318	41 24	1			
-4122	27	8 1	97-4333	53 3	1			
4123	53	22 1	97-4335	41 —	1			
-4133	35	27 2	97-4335	5	i i			
-4159	50		97-4336	41		į,		
-4218	2000 CONTRACTOR OF THE PARTY OF	47		41	4			
	2.5	47 1	97–4336	5 —	1	6		
4277	35	14 1						
-4278	33	3 1						
-4318	53	23 1				1		
-4320	59	35 1						
-4322	37	44 1						
-3208	23	29 1						
0-0011	25	66 1						
	17	39 1	16			1		
-6074	17		12			l :		
-6074				Vance				
0-6074 0-6219 0-6219	53	10 2				() ()		

B.S.A. SPARES STOCKISTS

Save time and postage by contacting your nearest B.S.A. Stockist for B.S.A. Spare Parts, Spare Part Catalogues, Instruction Books, Transfers, etc.

All B.S.A. Dealers carry stocks of B.S.A. Spare Parts but the following appointed Stockists maintain a comprehensive range.

Town	Name of Stockist	Address	Telephone No.
Aberdeen	George Cheyne (Cycles) Ltd	147-149 Holburn Street	0224 50341/2
04 (012 (010 014 a) of contract of con-	21 6 11 1.1	396 Blackburn Road	0254 31221
Accrington	Archer & Sons	149 Victoria Road	0252 20323/4
Ashington	Mains of Ashington	1 Laburnam Terrace	3204
Banbury	Eddie Dow Ltd.	Southam Road, Oxon	0295 4287/8
Barnsley	T. Garner & Son	John Street Showrooms, New St.	0226 2866 (P.B.E.)
Barnstaple	Godfrey Sampson	129 Boutport Street	0271 2952
Barrow-in-Furness	E. & E. Roberts	162 Rawlinson Street	1104
Basingstoke	H. J. Gifford Ltd	Giffords Corner	0256 5266/7
Bath	R. U. Holoway & Son	32, 33 & 34 St. Johns Road	0225 64101/5084
Beccles	L. C. Green & Son (Beccles) Ltd	Peddars Lane	0502 - 71 2370
Belfast	W. J. Chambers & Co	106 & 108 Donegal Pass	0232 27253/4
Birmingham	C. E. Cope & Sons Ltd	477-487 Hagley Road, Smethwick.	The second secon
		Warley, Worcestershire	021 - 429 3501
	Aston Auto Motors	33-41 Potters Hill, B'ham 6	021 - 554 2091
	Vale-Onslow (Mtrs.) Ltd	116 Stratford Road, B'ham 11	021 - 772 2062
	W. G. King	608 Bromford Lane, B'ham 8	021 - 783 3297
Blackpool	J. Hall & Son (Blackpool) Ltd	102-106 Devonshire Road	0253 32957
Bletchley (Bucks)	A. W. Mayle	13 Victoria Road	0908 - 2 2211
Bolton	Charlie Robinson (Motor Cycles) Ltd.	119 & 121 Higher Bridge Street	0204 23931
Bradford	J. K. Hirst Ltd.	16 Listerhills Road	0274 33971
Bridgend	Auto Spares (Waterton Cross Motors)	Smithie Lane, Market Street	0042 3082
Brighton	Redhill Motors (Brighton) Ltd	104 North Road	0273 61391
Bristol	Fowlers of Bristol Ltd	96-100 Grosvenor Road	0272 551538
Bury St. Edmunds	C. J. Bowers & Son	98a-100 Risbygate Street	0284 4635
Caernaryon	Gareth Jones	39 Pool Street	2653
Cambridge	Hallens of Cambridge Ltd	Hawthorne Way	0223 56225
Canterbury	Hallets of Canterbury Ltd	St. Dunstan's Street	0227 62275
Cardiff	Car Distributors (Cardiff) Ltd	B.S.A. House, 134-140 City Rd	0222 30022
Carlisle	W. T. Tiffen & Sons	Irishgate Brow	0228 25024
Carmarthen	Eddie Stephens Motors Ltd	22-23 Water Street	0256 6233
Chatham	Grays of Chatham Ltd.	1-25 High Street	0634 44005
Chelmsford	Hadlers Garage Ltd.	200 Baddow Road	0245 54844
Cheltenham	H. & L. Motors Ltd.	Bath Street	0242 22887
Chester	Davies Bros. (Chester) Ltd	Pierpoint Lane, Bridge Street	0244 25510
Chesterfield	Walter Wragg Ltd	95 Lordsmill Street	0246 3622
Cirencester	Peter Hammond Motor Cycles	44 Watermoor Road	0285 2467
Colchester	P. & C. Motor Cycles	36-38 Military Road	0206 74765
Coventry	Len Bayliss Ltd	528-530 Stoney Stanton Road	0203 87083
	Albany Motor Cycle Spares Ltd	51 Warwick Road	0203 22453
Darlington	White Bros. (Darlington) Ltd	20 ▶ 209 Northgate	0325 67757
Dartford	Schweiso Bros. Ltd	177-183 Lowfield Street	0322 24279
Derby	Ingles Provincial Garages Ltd	Walbrook Road	0332 22920
	Wilemans Motors	99-105 Siddals Street	0332 42813

B.S.A. SPARES STOCKISTS—contd.

Town	Name of Stockist	Address	Telephone No.
Doncaster	Cusworths Distributors Ltd.	Princegate	0302 4594
	Raynes Motors Ltd	10 Cleveland Stree:	0302 2365
Dundee	J. Gow Ltd.	Session Street	0382 26705
Dunfermline	Angus Campbell Ltd.	40-50 Campbell Street	22903
Edgware (Middsx)	Rex Judd Ltd	415 Burnt Oak, Broadway	01 - 952 6911
Enfield	Excel Motors (Enfield) Ltd.	265 Hertford Road, Enfield	01 - 804 3568
	D. J. Shepherd & Co. (Enfield) Ltd.	434-436 Hertford Road, Enfield	01 - 804 5251
Exeter	P. Pike & Co. Ltd	Alphington Street	0392 58241
Glasgow	Victor Devine	219-223 Gt. Western Road	041 - 332 6264
Gloucester	Mead & Tomkinson	143 Westgate Street	0452 21794
Greenford	Bob Keeler Ltd	300-302 Ruislip Road East	01 - 578 3218
Grimsby	H. J. Gresswell & Son Ltd	13-17 Osborne Street	0472 2202
Guernsey	Millard & Co. Ltd	Victoria Road	0481 20777
Guildford	Minear & Bruce	Bedford Road	0483 61243
Heswall	Len Williams	70 Pensby Road	051 - 342 1510
Hornchurch	T. W. Kirby Ltd	10 Roneo Corner	48785
Horsham	Harold Lines Ltd	108 Crawley Road	0403 2274
Huddersfield	G. A. Earnshaw Ltd	Manchester Road	0484 21232
Hull	Miles (Hull) Ltd	353-359 Anlaby Road	0482 23529
Ipswich	Revetts Ltd	53-63 Norwich Road	0473 53726/7
Jersey	Colebrooks Ltd	1-2 Victoria Street, St. Helier	Central 20531
Kirkcaldy	County Motors (Kirkcaldy) Ltd	Junction Road	51061
Launceston	J. Wooldridge & Son	Western Road	2521
Leamington Spa	Jack Butler & Co	la Clarendon Avenue	0926 23943
Leeds	Watson Cairns & Co. Ltd	157-158 Lower Briggate	0532 33024/5
Leicester	A. E. Milnes & Son	190-192 Belgrave Gate	0533 24272
Liverpool	Cundle Motors Ltd	7-9 Pembroke Place	051 - 709 6814
Llawhaden	James Bowen & Sons (Llawhaden)	Llawhaden, nr. Narberth, Pem	206
London, E.6	E. E. Atkinson (Motors) Ltd	415-417 Barking Rd., East Ham	01 - 472 0427
E.18	Ruggs	169 High Rd., Woodford South	01 - 504 1102
N.1	W. E. Humphreys Ltd.	123 Essex Road, Islington	01 - 226 4206
N.W.10	Slocombes Ltd	251-253 Neasden Lane, Neasden	01 - 450 8055
S.E.11	Writers Ltd	161-165 Kennington Lane	01 - 735 1362
S.E.13	F. Parks & Son Ltd	408 High Street, Lewisham	01 - 690 2676
S.E.17	Harvey Owen	181-183 Walworth Road	01 - 703 0282
S.E.18	Cleares of Woolwich Ltd	289 Plumstead High Street	01 - 854 0174
S.W.9	Pride & Clarke Ltd	158 Stockwell Road	01 - 274 6251
S.W.11	Owens Ltd	19 Battersea Rise, Clapham Junctn.	01 - 228 7816
S.W.17	Elite Motors (Tooting) Ltd.	951-961 Garratt Lane, Tooting	resort were written
2000		Broadway	01 - 672 1200
W.5	Kays of Ealign Ltd	8-10 Bond Street	01 - 567 2387
Long Eaton	H. E. Buttler	68-72 Tamworth Road	0607 - 6 2930
Luton	B. G. England (Luton) Ltd.	352 Leagrave Road	0582 51241
Maidstone	Redhill Motors (Maidstone) Ltd	The Broadway, Maidstone	0622 53096
Manchester	Alex Parker	322 Barlowmoor Road	061 - 881 3266
	R. W. Horner & Sons	45 Ayres Rd., Old Trafford	061 - 226 2295
Mansfield	Henstocks	128 Chesterfield Road	0623 25311
Matlock	David Tye	Water Lane, Cromford,	0620 82221
	LT Dishings (Middleston about 1	nr. Matlock	0629 82321
Middlesbrough	J. T. Dickinson (Middlesbrough) Ltd.	368-374 Lindthorpe Road	0642 86618

B.S.A. SPARES STOCKISTS—contd.

Town	Name of Stockist	Address	Telephone No.
Neath (Glam.)	Jim Morgan	37 Windsor Road	0639 2661
Newcastle-on-Tyne	Kens (Motor Cycles)	246 Westgate Road	0632 21793
Newport (Mon.)	R. J. Ware & Sons	83 Commercial Street	0633 66026
382 38 3	Beechwood Motors	426 Chepstow Road	0633 72338
Northampton	Mick Berrill	1 Henry Street	0604 36760
Northwich (Cheshire)		120-131 Witton Street	0606 2720
Norwich	Chapmans (Norwich) Ltd	36-42 Duke Street	0603 29825
Nottingham	Kingston Motorcycles Ltd	1-3 Wilford Street	0602 42031
Oldbury	Tom Swallow	Freeth Street	021 - 552 2225
	B. Joyner & Son	816 Wolverhampton Road	021 - 552 2577
Oxford	Faulkner & Son	55 Walton Street	0092 57279
Peterborough	W. H. Balderston	339 Lincoln Road, Millfield	0733 5470
Poole	Huxhams	149-155 Ashley Rd., Parkstone	0201 - 4532
Portsmouth	Jenkin & Purser Ltd	275 Copnor Road	0705 60281
	Percy Kiln Ltd	65-67 Elm Grove	0705 23734
Pulborough	Gray & Rowsell (Bury) Ltd	Bury Gate, Pulborough	0798 - 2 304
Radcliffe	Will Lord (Motor Cycles) Ltd	115 Blackburn Street	061 - 723 2002
Reading	Fortesque Bros. Ltd	1-2 West Street	0734 54143
Rotherham	Ernest Cross	55 Drummond Street	0709 3987
Scunthorpe	Rusty's (Motor Cycles) Ltd	18-22 High Street	0724 3348
Sheffield	Leather & Simpson Ltd	Flora Street Garage	0742 343173
Shrewsbury	J. R. Meredith	Coleham Head	0743 6529
Sittingbourne	Scoones Garage	9 West Street	0795 72866
Slough	Sid Moram	Wexham Corner, High Street	0753 23767
Southampton	Alec Bennett Ltd	152 Portswood Road	0703 54081
St. Albans	Clarkes Ltd	164 London Road	0727 53153
Stafford	Motor Cycle Mecca	38 Mill Street	0785 2777
Stanford-le-Hope	Nelson & Ford Ltd	20 Corringham Road	0375 - 86 2823
Stockport	H. D. Cartwright (Motor Cycles) Ltd.	74 Buxton Road, Heaviley	061 - 480 5180
Stoke-on-Trent	J. & N. Bassett	Howards Place, Shelton	0782 22890
Sunderland	T. Cowie Ltd	Millfield	70491
Swansea Swindon	J. Brayley	25 Dillwyn Street	0792 54733
	Swindon Motor Co. Ltd	The Motor House, 34 Wood St	0793 22065
Tamworth	Motor Cycle Shop (Tamworth) Ltd. Vincent & Jerrom Ltd	2-3 Market Street	0823 2711
Th Dist	Commentants Ltd	38 East Reach	0823 2378
T	W. H. Collins & Son (Motors) Ltd	Portsmouth Rd., Thames Ditton	01 - 398 5531
Tunbridge Wells	C D DITL	Kenwyn Mews 44 St. Johns Road	0872 4334
Twickenham	DI CODILLIA	102 100 H	0892 22184
Walsall	The Motor Cycle Mart (Walsall) Ltd.	12 Ablamali Cerret	01 - 894 2103
Warrington	Ingle Englishers I td	60 Winnish Chart	23363 0925 34713
Watford	Lloyd Cooper & Co. Ltd	OC Owners David	0923 34713
Wellington (Salop)	Bill Doran & Matt Wright	6 Whitehough David	0923 21123
Westcliff-on-Sea	J. Costin & Sons	227 I D	0702 42215
Weybridge	Lewis & Sons (Weybridge) Ltd	51 Church Cterry	0932 42210
Weymouth	Tilleys (Dorset) Ltd	0 E di-1 DI	5672
Wolverhampton	C. E. Cope & Sons Ltd	169 Stafford Street	24605/6
	George Lathe	125 Salop Street	24516
Worcester	W. J. Bladder & Son	52 Sidbury	0905 22438
Wrexham	Border Motor Cycles	15 Town Hill	0978 3788
	amount out of the control of the con	THE STATE OF THE PARTY OF THE STATE OF THE S	

			
ABU DHABI	٠.	• •	Salim Ebrahim Al-Saman, P.O. Box 271, Arabian Gulf
ADEN (Peoples Repu SOUTHERN YEME)	blic o		P.O. Box No. 686, Hodeidah, Y.A.R.
ANTIGUA (Leewards)	* 0	Stephen R. Mendes (Antigua) Ltd., P.O. Box 120, The Colonial House, 18 Thames Street, St. John's.
ARGENTINA	2.2	(200	Ditlevsen & Cia. Ltda., Av. Ingeniero Huergo 1335, Buenos Aires.
AUSTRALIA:			
South Australia	**	**	Taylors Wholesale (Pty) Ltd., Box 579E G.P.O., 27 Gilbert Street, Adelaide.
Queensland		**	Brisk Sales (Pty) Ltd., 170 Logan Road, Buranda, South Brisbane, Queensland 4102.
West Australia	1.7		Mortlock Sales & Service, 914 Hay Street, Perth 6000.
Victoria New South Wales	• •	• •	Minilya (Pty) Ltd., 126 Thistlewaite Street, South Melbourne, Victoria 3205.
		1.1	Burling & Simmonds (Pty) Ltd., 150 Parramatta Road, Auburn, N.S.W., Australia 2144.
FOR FURTHER INF CONSULT:		200	
Australian and New Representative	Zeala	ind Factory	L. P. Hamilton, P.O. Box 222, South Yarra, S.F.1. Victoria.
AUSTRIA		****	Ferdinand Eichler, Hogelgasse 5, Vienna 1/1.
AZORES	•		Hayes & Travell Limited, Ponta Delgada, St. Michael's.
BAHAMAS	• •		Nassau Bicycle Company, P.O. Box 191, Bay and Market Streets, Nassau.
BAHREIN		929	United Commercial Agencies, P.O. Box 166, Bahrain, Arabian Gulf.
BARBADOS		22	M. G. Tucker & Company, Bridgetown.
BELGIUM			Fts. J. Vanden Borre & Fils, S.P.R.L., 74 Rue de la Pastorale, 1080, Brussels.
BERMUDA	•	• •	Holmes, Williams & Purvey Limited, P.O. Box 444, Hamilton,
BOLIVIA	**		Importadora Zbinden & Cia, Casilla 194, La Paz.
BRAZIL	1000	*0*1	Mesbla S.A., Rua de Passeio 42/56, Rio de Janiero.
BRITISH HONDURA	S	**	Santiago Castillo Lta., P.O. Box 69, Belize.
BURMA		44	Vavasseur Levetus Export Limited, 6 Lloyds Avenue, London E.C.3.
CAMEROON	34.45		Autobecker Cameroons, P.O. Box 13, Buca, West Cameroons.
CAMBODIA		• •	Comin Khmere S.A., B.P. 625, Phom-Penh.
CANADA:			
British Columbia, A Saskatchewan and M	lberta, Aanito	ba	Fred Deelcy Ltd., 595 West 7th Avenue, Vancouver 9
Ontario, Quebec, N and Maritime Provid	ewfour nces	dland 	Raymond Burke Motors Ltd., 65 Bessemer Road, London, Ontario,
CANARY ISLANDS		• •	J. Gonzalez Suarez, Nicolas Estevanez 4, P.O. Box 2009, Puerto de la Luz, Las Palmas.
CEYLON			Cargills (Ceylon) Limited, P.O. Box 23, Colombo.
CHINA (Republic)		••	M. D. Ewart & Company Limited, Riverbank House, 67 Upper Thames Street, London E.C.4.
COOK ISLANDS	**		United Island Traders Limited, P.O. Box 1, Raratonga.
COSTA RICA	**	***	Rosich Ltda., Apartado Postal 3922, San Jose, Costa Rica.
CYPRUS	**		P. G. Sykas, St. Andrew Street No. 107, Limassol.
DENMARK			H. V. Hansen Motors & Cycles A/s, G1 Kongevej 127-131, Copenhagen V.
DOMINICA (Leewards	i)	• •	A. C. Shillingford & Company, P.O. Box 123, The Garage, Roseau.
DOMINICAN REPUB	LIC		General Sales Company, Apartado 746, Santo Domingo, R.D.

DUBAI	Saeed & Mohamed Al-Naboodah, P.O. Box 1200, Deira-Dubai, Arabian Gulf.
ECUADOR	Commercial Importadora Pareja C.A., Casilla 841, Guayaquil.
EGYPT	Ei Nasr Export & Import Company, 28A Talaat-Harb Street, Cairo.
EL SALVADOR	G. A. Portillo, 2A Calle Oriente No. 337, San Salvador.
ЕТНІОРІА	Arabian Trading Company, P.O. Box 23, 155 Sunningham Street, Addis Ababa.
	Arabian Trading Company (Red Sea) Limited, P.O. Box 1089, Asmara.
FORMOSA (TAIWAN)	Yah Sheng Chong Yung Kee Company Limited, 198 Nanking East Road, Section 2, Taipei, Taiwan.
FALKLAND ISLANDS	The Falkland Island Trading Company Limited, West Store, Port Stanley.
FIJI	Morris Hedstrom Limited, Suva.
FINLAND	S. & N. Osakeyhtio, Bulevarden 5, Helsinki.
FRANCE	C.G.C.I.M., 17 Ruc du Debarcadere, Paris 17E.
GAMBIA	French West Africa Company, P.O. Box 297, Bathurst.
GERMANY (West)	Hein Gericke Motor Trading G.m.b.H., 4 Düsseldorf, Hammerstr, 21, Germany.
	Fa. Breeze, Hauptstrasse 10, 679 Landstuhl.
GHANA	Hoeks (Ghana) Limited, P.O. Box 1888, Accra.
GILBERT AND ELLICE IS	Morris Hedstom Limited, Apia, Samoa.
GREECE	D. F. Papoutsas, 56 Halcocondyli Street, Athens.
GRENADA (Windwards)	Glean's Garage, St. Patricks.
GUADELOUPE	Ets. Albert-Lavault Gerard, B.P. 248, Pointe-a-Pitre.
GUINEA (Republic)	The United Africa Motors Limited, P.O. Box 1, United Africa House, Blackfriars Road, London S.E.1. Operating through: Cie. Du Niger Français, P.O. Box 619, Conakry.
GUYANA	Bookers Stores Limited, Bookers Garage, 13-15 Water Street, Georgetown.
HAITI	Jules Taverne, C/o Motor Service, Rue Paveeno No. 22, P.O. Box 1225, Port au Prince.
HONDURAS (Republic)	M. Liebers, Aparado 51, Tegucigalpa, D.C.
HONG KONG	British Bicycle Company, 8 Hennessy Road.
ICELAND	Falkinn Limited, P.O. Box 1427, Reykjavik.
INDIA	Vavasseur Levetus Export Limited, 6 Lloyds Avenue London E.C.3. Represented by: M. N. Kamat, 166E Vincent Road, Sun der Bhuvan, Dadar, Bombay 14.
	S. P. Bose, 56/1 Canning Street, Calcutta 1.
INDONESIA	P. T. Platon, Post Box Dak 1266, Djakarta.
IRAN	H. Mohammed Tavakolipoor Trading Firm, Avenue Boozariomehri, Teheran.
IRAQ	Mahir Trading Company, W.L.L., P.O. Box 428, Baghdad.
IRISH REPUBLIC	Huet Bros. Limited, 7-8 Bachelor's Walk, Dublin 1.
ISRAEL	The Ofer Motor Company, 6 Hasadna Street, Tel-Aviv.
ITALY	S.R.L. Ghe-Ba., Viale Gian Galeazzo 29, Milano.
IVORY COAST	C.I C.A., Two Wheels Department, B.P. 1280, Abidjan.
JAMAICA	B.S.A. Agency Limited, P.O. Box 3, Denham Town, Kingston 14.

JAPAN		Balcom Trading Company Incorporated, Fukoku Building No. 2, 2-Chome Uchisaiwai-Cho, Chiyoda-Ku, Tokyo.
JORDAN		Near East Engineering Company, P.O. Box 1838, Amman.
KENYA	2000	Ali's Motorcycle Service, P. O. Box 30494, Nairobi.
KOREA	1.414	Continental Industries Corporation, P.O. Box 1158, Seoul,
KUWAIT	0404	Kuwait National Trading & Contracting Company, P.O. Box 554, Kuwait, Arabia
LAOS		Garage et Atelier Mecanique Lao, 387 Avenue Foch That Khao, Vientiane
LEBANON	(3)	
	(8.00)	Riskallah Abdulkerim Boustany, P.O. Box 5270, Beirut.
LIECHTENSTEIN	* *	Hostettler A.G., Bahnhofstrasse 6210, Sursee, Switzerland.
LUXEMBOURG	(6/8)	Motor Hall S.A.R.L., 48 Rue du Fort, Neyperg, Luxembourg-Gare
MADEIRA	1000	"Moto Stand", Avenida de Zarco 18, Funchal.
MALAWI	**	Lilongwe Mechanical Development Limited, P.O. Box 289, Lilongwe.
MALAYSIA	65.7	Cycle & Carriage Company (M) Limited, 362 Jalan Tunku Abdul Rahman, Kuala Lumpur.
MALI (Republic)		United Africa Motors Limited, P.O. Box 1, United Africa House, Blackfriars Road, London S.E.1 Operating through: Compagnic du Niger Franciais, P.O. Box 546, Bamako
MALTA G.C	Y-14-	The John Bull Ironmongery Stores, No. 1, Block 1, St. Johns Street, Valetta.
MAURITANIA (Republic)	• •	The United Africa Motors Limited, P.O. Box 1, United Africa House, Blackfriars Road, London S.E.1. Operating through: Cie. du Niger Français, Boite Postale No. 230, Saint-Louis, Senegal
MAURITUS	• •	Lising & Company Limited, 32 Royal Street, P.O. Box 548, Port Louis.
MEXICO		Watson Phillips & Cia. Succs. S.A., Apartado Postal No. 67, Mexico 6, D.F.
		Alejandro Dominguez, Font Calle 60, Nun. 536, Merida, Yucatan.
NEPAL	365	The Nepal Construction & Engineering Corporation (Priv.) Limited, P.O. Box 156, Kathmandu
NETHERLANDS	94	Hart Nibbrig & Greeve N.V., Warmonderweg 12, Sassenheim.
NEW CALEDONIA	•	Agence Marine Agricole Electrique, Boite Postale 473, Noumea.
NEW ZEALAND		Percy Coleman & Company Limited, P.O. Box 11, Wanganui.
NIGERIA	303	French West Africa Company, Motor Cycle Department, P.M.B. 2344, Lagos
NORWAY	(3)(3)	Erling Sande, Hausmannsgt 27, Oslo.
OKINAWA	11	Pan Pacific Company, P.O. Box 16, Kadina, Okinawa, Ryukyu Islands.
PAKISTAN: East	**	M. O. Rizvi, 78/4 Nawab Salimullah Road, Dacca.
PANAMA	**	Panama Automotive Engineering Incorporated, Apartado 7207, Panama City 5
PERU		Luis Caballero Vegas, Agricola las Llamozas S.A., German Schreiber 299 of 406, San Isidro.
PHILIPPINES		Campos Rueda & Sons Incorporated, P.O. Box 31. Manila. Campos Motors, P.O. Box 176, Quezon City.
PORTUGAL	**	Silva Neto & Ca. Lda., Anadia and Rua do Bolhao 132, Oporto.
PORTUGUESE EAST AFRIC	CA	Emideo Marques Cerejeira, Caixa Postal No. 1002, Lourenco Marques, Mozambique Operating through: AMD (Pty) Ltd., 143 Main Street, Johannesburg, South Africa.
PORTUGUESE GUINEA	••	Nunes & Iramao, C.P. 83, Bissau.

	1000			
QATAR		-		Darwish Automobiles, P.O. Box 40, Doha-Qatar, Arabian Gulf.
SABAH	* *	5.93	25.35	Harrisons & Crosfield Limited, 1-4 Great Tower Street, London E.C.3. Operating through: P.O. Box 22, Kota-Kinabalu; P.O. Box 131 and 132, Sandakan; P.O. Box 7, Labuan; P.O. Box 5 Tawau.
Brunei	* *		**	P.O. Box 25, Brunei; P.O. Box 16, Kuala Belait, State of Brunei.
ST. LUCIA (Windwar	ds)		Peter & Company, Castries.
T. VINCEN	T (Wind	wards)		Corea & Company Limited, P.O. Box 122, Bay Street, Kingstown.
SAMOA				Morris Hedstrom Limited, Apia.
SARAWAK		• •	• •	Kion Seng Hardware Sdn. BHD, P.O. Box 1079, Kuching.
SAUDI ARA	BIA	• •	* *	Ebrahim Abdullah Juffali & Bros., P.O. Box 297, Jeddah.
EYCHELLE	s		**	Mahe Trading Limited, Victoria, Mahe.
ENEGAL (F	(Republic	***	**	The United Africa Motors Limited, P.O. Box 1, United Africa House, Blackfriars Road, London S.E.1. Operating through: Nouvelle Societe Commerciale Africaine, P.O. Box 397, Dakar.
IERRA LEC	NE			French West Africa Company, P.O. Box 70, Freetown.
INGAPORE	• •			Cycle & Carriage Company Limited, P.O. Box 142, Orchard Road, Singapore.
EPUBLIC C	F SOUT	H AFI	RICA	AMD (Pty) Ltd., P.O. Box 2964, 143 Main Street, Johannesburg.
PAIN		• •	**	Movilauto, Bravo Murillo 36, Madrid.
UDAN	22		**	George Jerdjian & Sons, P.O. Box 269, Khartoum.
WEDEN	*.*	**	**	AB.E. Fleron, P.O. Box 186-S201 21 Malmo.
WITZERLA	ND	(***	**	Hostettler A.G., Postfach 150, Sursee.
				Van Leisen S.A., 34 Rue de la Synagogue, Geneva.
YRIA		14.1	••	M. Chafik el Khiami, Rue el Nasr 169, Damascus.
ANZANIA		• •		International Motor Mart Limited, P.O. Box 9060, Dar-es-Salaam.
HAILAND		***	**	Watana Yonta Company, 931/6-7 Rama 1st Road, Pathoomwan, Bangkok.
ONGA	353	198089	••	E. M. Jones, P.O. Box 34, Nukualofa, Tonga Islands.
RINIDAD	3404	**		J. K. Bayne Limited, 19 Richmond Street, Port of Spain.
UNISIA	**		××	Sotudiem, 35 Rue de Marseille, Tunis.
URKEY				Turkish Automobile Trade Company, Hezaren Caddesi No. 61-63, P.O.Box Karakoy 237, Karakoy,
GANDA				Istanbul. The Uganda Company (Trading) Limited, P.O. Box 7001, Kampala.
NITED STA East Coas		F AMI	ERICA:	The Birmingham Small Arms Company, Incorporated, BSA Sales Division, P.O. Box 6790, Towson, Baltimore, Maryland 21204
West Coa	st (inclu	ling Al	laska)	The Birmingham Small Arms Company, Incorporated, BSA Sales Division, P.O. Box 337, Duarte, California 91010
JRUGUAY	••	• •		Linn & Cia. S.A., Casilla Correo 1027, Montevideo.
ENEZUEL	٠		••	Moto Palace C.A., Edificio Oriol Avenue el Progreso Urb. las Acacias, Caracas.
IRGIN ISL British		••	**	B. J. Jelpke Limited, 312 York Road, London S.W.18.
U.S	0.00	**		H. Rhudel White, P.O. Box 622, St. Thomas.